ALFAGOMMA[®]

ALEA

Industrial Rubber Hoses by Kuriyama







SOST



ALFACOMME



Establishing a Legacy

Throughout the world, the name Alfagomma is synonymous with quality, a reputation based on first class hose products, a commitment to research and development and ongoing capital investment. Alfagomma's development and product engineering continues to produce fluid transfer and material handling product innovations that assure excellent performance and cost savings for customers.

Alfagomma rubber hoses are manufactured in their facility located in Teramo, Italy. This factory has earned registration under ISO 9001, a quality assurance model against which a plant's quality systems are audited. The standard represents an international consensus on good management practices, and sets out the requirements for an organization whose business processes range all the way from design and development to production. This commitment to quality is the primary reason behind Alfagomma's 60-years of success.



Alfagomma headquarters-Vimercate, Italy



Alfagomma Rubber Industrial Hose Manufacturing facility-Teramo, Italy



Kuriyama of America, Inc. – North American headquarters and main warehouse (shown below), is located at 360 East State Parkway, Schaumburg, IL. Kuriyama is the exclusive U.S. distributor of Industrial Rubber Hose products manufactured by ALFAGOMMA S.p.A. KOA also has four additional warehouses throughout the U.S., where Alfagomma hose products are stocked.





ALFACOMMA

ALFAGOMMA[®] Industrial Rubber Hose Index by Series Number

Series	Page	Series	Page	Series	Page
6C5AA NEW	54	T352AA	22-23	T631AE	NEW 62
CT601AA	50	T405LB	29	T650AH	59
HWT763AA NEW	72	T405LL	28	T653AA	46-47
LT753AA	64	T410LB NEW	31	T6D1AA	48
ST6D2AA	49	T410LL	30	T704HA	NEW 63
T140AK	10	T422LH NEW	32	T714LG	NEW 38
T142AK	11	T426LB NEW	33	T720AA	66
T146AK	74	T452LE	35	T720LG	37
T155AK	12	T455LL	34	T737AA	68
T202AA	16	T505OG	40	T740AA	67
T204AA	17	T509OE	41	T750AA	65
T253AA	18	T519OE NEW	42	T750AG	65
T254AA	19	T600AA	44-45	T757AA	68
T340AA	25	T601AA	51	T758AA	69
T340AH	25	T604AA	52	T758AE	69
T341AA	26	T605AA	53	T760AA	70
T341AH	26	T605AH	55	T760LE	NEW 39
T343AH NEW	27	T606AE	56	T763AA	71
T350LH	20	T614AA	60	T766AA	73
T350LL	20	T620AA	57	T902AA	13
T351LG	21	T629AA	58	T903LE	14
T351LL	21	T631AA	61	T957LL	75
	CODE	E LEGEND FOR AV	AILABLE CO	LORS	
	(Refe	rs to last two letters of	the Series nun	nber.)	
A = BLACK	D = WINE RED	G = GREEN	J = TAN	1	M = SILVER
B = GREY	E = BLUE	H = RED	K = YE	LLOW	O = TRANSLUCENT
	F = PURPLE	I = ORANGE	L = WH	IITE	

Note: The second to last letter refers to the hose tube color and the last letter refers to the hose cover color.

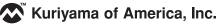
Alfagomma[®] hoses are produced using silicone free release agents.

Please call your local Kuriyama Warehouse for availability of products/sizes shown.

NOTE: Although every effort has been made to accurately show the color of the ALFAGOMMA hoses in the catalog, because of the limitation of four-color process printing, some of the colors shown herein may not be exact.

The "Alfagomma" trademark contained in this publication is a registered trademark of Alfagomma S.p.A.

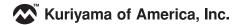
The "Kuriyama-Couplings" and "Biofuel Friendly Products" trademarks are trademarks of Kuriyama of America, Inc.



Index

BALFACOMME®

	ТҮРЕ	DESCRIPTION P	AGE
			6-9
		E COLORS	
	INDEX BY SERIES NUMBER		3
	INNOVATIVE TECHNOLOGY		2
	CHEMICAL		
	T505OG	Acid – Chemical S & D 240 PSI – XLPE	40
	T509OE	Acid – Chemical S & D 240 PSI – UHMWPE	
NEW	T519OE	Acid – Chemical S & D 240 PSI – UHMWPE – Corrugated	42
	COMPRESSED AIR		
	T140AK	Braided Steel Wire Air Hose	10
	T142AK	600 PSI High Temperature – Oil Resistant Steel	
		Braided Reinforced Air Hose	
	T155AK T902AA	150 PSI Textile Cord Air Dhill Hose	
	T903LE	150 PSI High Quality FDA Hot Air Blower Hose	
	TOUCLE		
	FDA LIQUID FOOD TRANS		
	T405LB T405LL	150 PSI Grey Food S & D Hose 150 PSI White Food S & D Hose	
	T408LL	240 PSI Food & Beverage S & D Hose – Crush Resistant	
	T410LL	240 PSI Food & Beverage S & D Hose – Crush Resistant	
NEW		240 PSI Food & Beverage S & D Hose – Crush Resistant	
	T422LH	150 PSI Liquid S&D Brewery Hose	
NEW	T426LB	150 PSI Grey Food S & D Hose - Corrugated	
	T452LE	150 PSI Potable Water Hose	
	T455LL	150 PSI Food Discharge Hose	
	FDA LIQUID COMPATIBILITY G	UIDE	36
	FDA DRY FOOD MATERIAL	. HANDLING	
NEW	T714LG	75 PSI Corrugated Bulk Food S & D Hose – FDA	
	T720LG	Bulk Food S & D Hose – FDA	
NEW	T760LE	75 PSI Dry Bulk Food Discharge Hose – FDA Grade	38
	MATERIAL HANDLING		
NEW	HWT763AA	75 PSI Heavy Duty Dry Powder Delivery Hose 3/8" Tube	
	LT753AA	150 PSI 2-Ply Abrasive Material Blast Hose	
NEW	T704HA	150 PSI Industrial Sewer Vacuum Hose	
	T720AA	Bulk Material S & D Hose	66
	T740AA	1275 PSI High Performance Steel-Reinforced Concrete Pumping Hose	67
	T750AA – T750AG	150 PSI 4-Ply Abrasive Material Blast Hose	
	T757AA – T737AA	600 PSI Plaster & Concrete Hose	
	T758AA – T758AE	800 PSI Plaster, Grout & Concrete Hose	
	T760AA	75 PSI Light Weight Dry Powder Delivery Hose	
	T763AA	75 PSI Heavy Weight Dry Powder Delivery Hose	
	T766AA	150 PSI Heavy Weight Dry Powder Delivery Hose	73



BALFACOMME

Index

	ТҮРЕ	DESCRIPTION	PAGE
	PETROLEUM		
NEW		150 PSI Corrugated Tank Truck Hose	54
	CT601AA	150 PSI Corrugated Oil Rigger/Oil Field-Frack Tank Hose	
	ST6D2AA	400 PSI Oil Rigger / Frack Discharge Hose with SUPERTUFF Cover	
	T6D1AA	400 PSI Oil Rigger / Frack Discharge Hose	
	T600AA	Hard Wall Marine Exhaust Hose USCG/SAE J1527 B2	
	T601AA	150 PSI Oil Rigger/Oil Field-Frack Tank Hose	
	T604AA	Flexor – SAE 100 R4 Oil Return Hose	
	T605AA	150 PSI Black Petroleum S & D Hose	
	T605AH	150 PSI Red Petroleum S & D Hose	
	T606AE	150 PSI Corrugated Petroleum S & D – Arctic Hose	
	T614AA	150 PSI Hot Tar & Asphalt S & D Hose	
		300 PSI Black Fuel & Oil S & D Hose	
	T620AA		
	T629AA T631AA	150 PSI Black Biofuel Petroleum Suction Hose	
		300 PSI Hot Tar & Asphalt Applicator Delivery Hose	
NEW		300 PSI Hydrocarbon Drain	
	T650AH	150 PSI Oil Discharge Hose	
	T653AA	Soft Wall Marine Exhaust Hose – SAE J2006 R1	46-47
	SPECIALTY HOSES	1000 DCI Dusidad MCI IA Mina Carey Llaga	71
	T146AK	1000 PSI Braided MSHA Mine Spray Hose	
	T957LL	150 PSI Furnace Door Coolant Hose	
	STEAM		
	Steam Hose Safety Facts.		24
	T340AH – T340AA	270 PSI EPDM Braided Steam Hose	
	T341AH – T341AA	270 PSI Chlorobutyl Braided Steam Hose	
NEW	T343AH	270 PSI Braided Refinery Steam Hose	27
	HOT WATER		
	T350LL - T350LH	Premium White Cover Paper Mill Creamery Wash	
		Down Hose – No Nozzle	20
	T351LL – T351LG	150 PSI Premium Paper Mill Creamery Wash	
		Down Hose with Tapered Nozzle	21
	T352AA	75 PSI Radiator Hose	22-23
	WATER SUCTION & DISC		10
	T202AA	150 PSI EPDM General Purpose Water S & D Hose	
	T204AA	SBR Water S & D Hose	
	T253AA	150 PSI EPDM Layflat Water Discharge Hose	
	T254AA	150 PSI SBR Water Discharge Hose	19
			70
	CARE, MAINTENANCE AN	ID STORAGE	
		T & LIMITED WARRANTY	
1.	Kuriyama of America, Inc. disclaims a	any liability for use of its products in applications other than those for which they were designed	
2. 3.	Weights and dimensions are nominal. Pictures shown are for illustration pu	rposes only. Actual hose construction may vary.	

nly. Actual hose construction may vary. Kuriyama of America, Inc.

5

Chemical Application Guide

PRODUCT	PAGE	AGRICULTURAL FERTILIZERS	CHEMICAL SOLUTIONS	CHEMICAL/SOLVENT TRANSFER
T5050G	40	 ✓ 	 ✓ 	V
T5090E	41	V	V	V
T5190E	42	V	 ✓ 	V

* Working Pressure and vacuum ratings are based at ambient temperature of 68°F (20°C).

Compressed Air Application Guide

PRODUCT	PAGE	CONSTRUCTION AIR SERVICE	HEAVY DUTY	HIGH HEAT	HIGH PRESSURE AIR	HOT AIR BLOWER Hose
T140AK	10	 ✓ 	v		v	
T142AK	11	 ✓ 	v	 ✓ 	v	
T155AK	12	 ✓ 				
T902AA	13			 ✓ 		v
T903LE	14			 ✓ 		v

* Working Pressure and vacuum ratings are based at ambient temperature of 68°F (20°C).

Food Transfer Application Guide – FDA Liquid

PRODUCT	PAGE	ABRASIVE MATERIAL SUCTION & DISCHARGE, WET/DRY	DRY BULK FOOD DISCHARGE	FDA	3A	ALCOHOLIC BEVERAGE DISCHARGE
T405LB	29			~	~	v
T405LL	28			V	~	V
T410LB	31			v	~	V
T410LL	30			v	~	v
T422LH	32			v	~	V
T426LB	33			v	~	V
T452LE	35			~		
T455LL	34	and at a which there are the of C		~	v	V

* Working Pressure and vacuum ratings are based at ambient temperature of 68°F (20°C).

Food Transfer Application Guide – FDA Material Handling

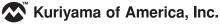
			<u> </u>			
PRODUCT	PAGE	ABRASIVE MATERIAL SUCTION & DISCHARGE, WET/DRY	DRY BULK FOOD DISCHARGE	FDA	3A	ALCOHOLIC BEVERAGE DISCHARGE
T714LG	38	~		~		
T720LG	37	 ✓ 	v	~		
T760LE	39		v	~		

* Working Pressure and vacuum ratings are based at ambient temperature of 20°C (68°F).

Material Handling Application Guide – Non FDA

PRODUCT	PAGE	ABRASIVE MATERIAL TRANSFER, WET/DRY	ABRASIVE SLURRY TRANSFER	CEMENT, WET PUMPING	CONCRETE PUMPING	DRY BULK FOOD DISCHARGE
HWT763AA	72	 ✓ 	v			
LT753AA	64					
T704HA	63	 ✓ 				
T720AA	66	 ✓ 	v			
T737AA	68			 ✓ 	 ✓ 	
T740AA	67			v	v	
T750AA	65					
T750AG	65					
T757AA	68			 ✓ 	 ✓ 	
T758AA	69			v	v	
T758AE	69			 ✓ 	 ✓ 	
T760AA	70	v				
T763AA	71	 Image: A start of the start of	✓			
T766AA	73	V	 ✓ 			

* Working Pressure and vacuum ratings are based at ambient temperature of 68°F (20°C).



ALFACOMME®

TUBE COMPOUND	PSI RATING	4 + 4 SP	ТЕМР	VACUUM HG (IN)
XLPE	240	v	-22°F T0 176°F	V
UHMWPE	240	V	-22°F T0 200°F	v
UHMWPE	240		-22°F T0 200°F	V

MINES / QUARRIES	OIL RESISTANT	FDA	PSI Rating	STEEL BRAIDED WIRE	ТЕМР	VACUUM HG (IN)
V			See Catalog	V	-22°F T0 176°F	
V	v		600	v	-40°F TO 242°F	
V			300		-22°F T0 176°F	
			150		-40°F TO 350°F	v
		~	150		-40°F TO 350°F	v

ALCOHOLIC Beverage S & D	OIL BASED FOOD Suction & Discharge	OIL BASED FOOD DISCHARGE	POTABLE WATER	PSI RATING Constant	TEMP	VACUUM Hg (IN)
V	 ✓ 	 ✓ 		150	-22°F T0 212°F	v
V	V	 ✓ 		150	-22°F T0 212°F	V
V				240	-22°F T0 226°F	v
V				240	-22°F T0 226°F	v
V				150	-22°F T0 226°F	
V	 ✓ 			150	-22°F T0 176°F	v
			 ✓ 	150	-22°F T0 176°F	
		V		150	-22°F T0 176°F	

ALCOHOLIC Beverage S & D	OIL BASED FOOD SUCTION & DISCHARGE	OIL BASED FOOD DISCHARGE	POTABLE WATER	PSI RATING Constant	TEMP	VACUUM Hg (IN)
				75	-22°F TO 176°F	V
				See Catalog	-22°F T0 176°F	v
				75	-22°F T0 176°F	

DRY POWDER DELIVERY, CEMENT/SAND	GROUT	PLASTER	SHOT & SAND BLAST, DRY ABRASIVE DELIVERY	PSI Rating	ТЕМР	VACUUM Hg (IN)
				75	-22°F TO 176°F	
V				See Catalog	-22°F T0 176°F	v
				150	-40°F T0 212°F	v
				See Catalog	-22°F TO 176°F	
				600	-22°F T0 176°F	
			V	150	-22°F T0 176°F	
			 ✓ 	150	-22°F T0 176°F	
	 ✓ 	 ✓ 		600	-22°F TO 176°F	
	 ✓ 	 ✓ 		800	-22°F T0 176°F	
	 ✓ 	 ✓ 		800	-22°F TO 176°F	
V				75	-22°F T0 176°F	
V				75	-22°F TO 176°F	
 ✓ 				150	-22°F T0 176°F	
V				75	-22°F TO 176°F	

Petroleum Application Guide

PRODUCT	PAGE	AROMATIC CONTENT	BILGE PUMP	BIOFUELS (UP TO E98 AND B100)	CORRUGATED COVER	FUEL / OIL SUCTION & Discharge	HOT TAR & ASPHALT Suction & Discharge
6C5AA	54	~			v	v	
CT601AA	50	~			~		
ST6D2AA	49						
T6D1AA	48						
T600AA	44-45						
T601AA	51	~					
T604AA	52						
T605AA	53	~				v	
T605AH	55	~				v	
T606AE	56	~			~	v	
T614AA	60						V
T620AA	57	~				v	
T629AA	58	~		v		v	
T631AA	61						V
T631AE	62						
T650AH	59						
T653AA	46-47		~				

* Working Pressure and vacuum ratings are based at ambient temperature of 68°F (20°C).

Specialty Hoses Application Guide

PRODUCT	PAGE	FURNACE DOOR Coolant	MSHA UNDERGROUND MINE COMPLIANT
T146AK	74		V
T957LL	75	V	

* Working Pressure and vacuum ratings are based at ambient temperature of 68°F (20°C).

Steam & Hot Water Application Guide

PRODUCT	PAGE	STEAM CLEANER USE/ DETERGENTS OR OIL	HIGH TENSILE STEEL CORD REINFORCEMENT	RADIATOR	HOT WATER	PIN-PRICKED COVER	PSI RATING Constant
T340AA	25	NO	 ✓ 			~	270
T340AH	25	NO	V			~	270
T341AA	26	NO	 ✓ 			~	270
T341AH	26	NO	v			~	270
T343AH	27	NO	 ✓ 			~	270
T350LH	20	NO			~		See Page 20
T350LL	20	NO			~		See Page 20
T351LL	21	NO			~		150
T351LG	21	NO			~		150
T352AA	22-23	NO		v	~		75

* Working Pressure and vacuum ratings are based at ambient temperature of 68°F (20°C).

Water Suction And Discharge Application Guide

PRODUCT	PAGE	AGRICULTURAL FERTILIZERS	CHEMICAL SOLUTIONS	CONSTRUCTION	HEAVY DUTY	HIGH PRESSURE
T202AA	16	v		v		
T204AA	17			v		
T253AA	18			v		
T254AA	19			v		

* Working Pressure and vacuum ratings are based at ambient temperature of 68°F (20°C).

HYDRAULIC Suction / Return	MARINE EXHAUST / FUEL FILL	OIL FIELD / FRACK Discharge	OIL FIELD / FRACK Tank Suction	PETROLEUM DISCHARGE	PETROLEUM SUCTION / Discharge	PSI	TEMP	VACUUM Hg (in)
			v			150	-22°F T0 176°F	~
			v			150	-22°F T0 176°F	~
		v				400	-22°F T0 176°F	
		v				400	-22°F T0 176°F	
	v					75	- 4°F TO 212°F	~
			v			150	-22°F T0 176°F	v
 ✓ 						See Catalog	-40°F T0 212°F	~
					v	150	-22°F T0 176°F	~
					v	150	-22°F T0 176°F	~
					v	150	-65°F TO 180°F	
						150	- 4°F TO 356°F	~
					v	300	-22°F T0 176°F	~
					v	150	-22°F T0 176°F	~
						300	-22°F T0 176°F	
				~		300	-22°F T0 356°F	
				v		150	-22°F T0 176°F	
						75	-22°F T0 176°F	

PIN-PRICKED	PSI RATING	ТЕМР		
v	1000	-22°F to 200°F		
	300	Tube: -40°F to 248°F Cover: -40°F to 1000°F		

SATURATED STEAM	SHIPYARDS & Chemical plants	REFINERY	SUPERHEATED STEAM	PAPER MILL WASH DOWN	FOOD & DAIRY Washdown	TAPPERED NOZZLE	TEMP
✓							-40°F TO 430°F
v							-40°F TO 430°F
 ✓ 	 ✓ 		 Image: A start of the start of				-40°F TO 430°F
v	 ✓ 		v				-40°F TO 430°F
 ✓ 		v	✓				-40°F TO 430°F
				~	v		See Page 20
 ✓ 				~	 ✓ 		See Page 20
				~	v	 ✓ 	-40°F TO 248°F
				~	 ✓ 	 ✓ 	-40°F TO 248°F
							-40°F TO 248°F

IRRIGATION	LAYFLAT	MAX. REC. WP (PSI)	STEEL HELIX	WATER DISCHARGE	WATER SUCTION	TEMP	VACUUM Hg (IN)
V		150	 ✓ 	 ✓ 	~	-22°F T0 176°F	 ✓
 ✓ 		75	~	v	~	-22°F T0 176°F	v
V	~	150		v		-22°F T0 176°F	
v		150		v		-40°F TO 248°F	



Compressed Air

ALFAGOMMA®

T140AK

Braided Steel Wire Air Hose



Applications:

High pressure air hose for heavy-duty use in mines, quarries, construction and industry.

Cover:

Yellow SBR – abrasion and ozone resistant – pin pricked.

Reinforcement: High tensile steel wire braids.

Tube:

Black Extruded SBR - resistant to oil mist.

Working Pressure: Constant Pressure – 40 Bar (600 PSI): 1/2", 3/4", 1", 1 1/4", 1 1/2", 2" 30 Bar (450 PSI): 2 1/2", 3", 4"

Temperature Range: -22°F (-30°C) to 176°F (+80°C)

Branding: ALFAGOMMA – ITALY – T140 STEEL AIR (embossed)

Standard Length: 50 or 100 feet

Nominal Specifications									
Series	ID (in.)	ID (mm)	OD (in.)	OD (mm)	Max Rec. WP (PSI)	Min. Bending Radius (in. @ 68°F)	Weight (lbs./ft.)		
T140AK050	1/2	13	0.87	22	600	2 1/2	0.28		
T140AK075	3/4	19	1.10	28	600	4	0. 37		
T140AK100	1	25	1.34	34	600	5	0. 47		
T140AK125	1 1/4	32	1.65	42	600	6 1/2	0.72		
T140AK150	1 1/2	38	1.89	48	600	7 1/2	0.86		
T140AK200	2	51	2.52	64	600	10	1.34		
T140AK250	2 1/2	63	3.03	77	450	12 1/2	1.64		
T140AK300	3	76	3.54	90	450	15	1.95		
T140AK400	4	102	4.65	118	450	20	2.75		

COUPLING SUGGESTIONS

Steel or malleable iron male insert NPT, female ground joint or washer type with spud, or universal quick-acting couplings attached with 2 or 4 bolt interlocking clamps or bands.


★ Kuriyama offers a full line of Quick-Acting couplings, pin lug shank couplings and combination nipples. Refer to current Kuriyama-Couplings[™] and Accessories Catalog for type and pricing.

BECAUSE WE CONTINUALLY EXAMINE WAYS TO IMPROVE OUR PRODUCTS, WE RESERVE THE RIGHT TO ALTER SPECIFICATIONS OR DISCONTINUE PRODUCTS WITHOUT PRIOR NOTICE.



ALFAGOMMA®

Compressed Air



T142AK

High Temperature – Oil Resistant Steel Braided Reinforced Air Hose

Applications:

High pressure air for mines and quarries. Designed for long lasting service and maximum safety in heavy duty applications where resistance to oil is required.

Cover:

Yellow SBR/NBR – abrasion, ozone, hydrocarbon and flame resistant – pin pricked.

Reinforcement:

High tensile steel wire braids.

Tube:

Black Extruded NBR (RMA Class A) - oil mist resistant.

Working Pressure:

40 Bar (600 PSI) 2" 30 Bar (450 PSI) 2 1/2", 3"

Temperature Range: -40°F (-40°C) to 248°F (+120°C)

Branding:

ALFAGOMMA – ITALY T142 HIGH TEMP STEEL AIR – OIL RESISTANT (embossed)

Standard Lengths:

100 feet: 2" through 3" 50 feet: 2" and 3"

Nominal Specifications										
Series	ID (in.)	ID (mm)	OD (in.)	OD (mm)	Max Rec. WP (PSI)	Min. Bending Radius (in. @ 68°F)	Weight (lbs./ft.)			
T142AK200	2	51	2.52	64	600	10	1.16			
T142AK250	2 1/2	63	3.03	77	450	12 1/2	1.93			
T142AK300	3	76	3.54	90	450	15	1.91			

COUPLING SUGGESTIONS

Steel or malleable iron male insert NPT, female ground joint or washer type with spud, or universal quick-acting couplings attached with 2 or 4 bolt interlocking clamps or bands.

★ Kuriyama offers a full line of Quick-Acting couplings, pin lug shank couplings and combination nipples. Refer to current Kuriyama-Couplings[™] and Accessories Catalog for type and pricing.

BECAUSE WE CONTINUALLY EXAMINE WAYS TO IMPROVE OUR PRODUCTS, WE RESERVE THE RIGHT TO ALTER SPECIFICATIONS OR DISCONTINUE PRODUCTS WITHOUT PRIOR NOTICE.



Compressed Air

ALFAGOMMA®

T155AK 300 PSI Textile Cord

"Air Drill" Hose



Applications:

High quality air hose for mining and construction service.

Cover:

Yellow SBR – abrasion and ozone-resistant.

Reinforcement: Spiraled, high tensile textile cords.

Tube:

Black SBR/NBR blend - oil mist resistant.

Working Pressure: Constant Pressure – 20 Bar (300 PSI)

Temperature Range: -22°F (-30°C) to 176°F (+80°C)

Branding: ALFAGOMMA – ITALY – T155 20 BAR (300 PSI) AIR (in blue letters)

Standard Length: 100 feet: 1/2" through 4" 50 feet: 1/2", 1" and 2" through 4"

Nominal Specifications									
Series	ID (in.)	ID (mm)	OD (in.)	OD (mm)	Max Rec. WP (PSI)	Weight (Ibs./ft.)			
T155AK050	1/2	13	0.83	21	300	0.22			
T155AK075	3/4	19	1.14	29	300	0.38			
T155AK100	1	25	1.38	35	300	0.48			
T155AK125	1 1/4	32	1.73	44	300	0.60			
T155AK150	1 1/2	38	1.97	50	300	0.70			
T155AK200	2	51	2.56	65	300	1.12			
T155AK250	2 1/2	63	3.11	79	300	1.55			
T155AK300	3	76	3.62	92	300	1.89			
T155AK400	4	102	4.65	118	300	2.47			

COUPLING SUGGESTIONS

Steel or malleable iron male insert NPT, female ground joint or washer type with spud, attached with 2 or 4 bolt interlocking clamps or bands. Universal couplings may be used on sizes (1/2" - 2")

★ Kuriyama offers a full line of Quick-Acting couplings, pin lug shank couplings and combination nipples. Refer to current Kuriyama-Couplings[™] and Accessories Catalog for type and pricing.

BECAUSE WE CONTINUALLY EXAMINE WAYS TO IMPROVE OUR PRODUCTS, WE RESERVE THE RIGHT TO ALTER SPECIFICATIONS OR DISCONTINUE PRODUCTS WITHOUT PRIOR NOTICE.



ALFAGOMME

Compressed Air



T902AA 150 PSI High Quality Hot Air Blower Hose

Applications:

Hot air transfer between the air compressor and dry bulk tank on bulk material carriers.

Cover:

Black EPDM – heat, abrasion and ozone resistant.

Reinforcement:

Spiraled high tensile textile cords with flexible steel helix wire.

Tube:

Black EPDM - heat-resistant.

Working Pressure: Constant Pressure – 10 Bar (150 PSI)

Temperature Range: -40°F (-40°C) to 356°F (+180°C)

Branding: ALFAGOMMA – ITALY T902 10 BAR (150 PSI) – HOT AIR SERVICE (in white letters)

Standard Length: 100 feet

Nominal Specifications											
Series	ID (in.)	ID (mm)	OD (in.)	OD (mm)	Max Rec. WP (PSI)	Vacuum HG (in.)	Min. Bending Radius (in. @ 68°F)	Weight (lbs./ft.)			
T902AA200	2	51	2.48	63	150	30	6	1.01			
T902AA300	3	76	3.54	90	150	27	9	1.60			
T902AA400	4	102	4.57	116	150	27	12	2.23			

COUPLING SUGGESTIONS

Quick-Acting, pin lug, short shank couplings or combination nipples attached with single bolt, double bolt, wire or band type clamps.

★ Kuriyama offers a full line of Quick-Acting couplings, pin lug shank couplings and combination nipples. Refer to current Kuriyama-Couplings[™] and Accessories Catalog for type and pricing.

BECAUSE WE CONTINUALLY EXAMINE WAYS TO IMPROVE OUR PRODUCTS, WE RESERVE THE RIGHT TO ALTER SPECIFICATIONS OR DISCONTINUE PRODUCTS WITHOUT PRIOR NOTICE.




Compressed Air

ALFAGOMMA®

T903LE

150 PSI High Quality FDA Hot Air Blower Hose



Applications:

Hot air transfer between the air compressor and dry bulk tank on bulk material carriers.

Cover:

Blue EPDM – heat, abrasion and ozone resistant.

Reinforcement:

Spiraled high tensile textile cords with flexible steel helix wire.

Tube:

White EPDM – heat-resistant. Meets FDA requirements.

Working Pressure: Constant Pressure – 10 Bar (150 PSI)

Temperature Range: -40°F (-40°C) to 356°F (+180°C)

Branding: ALFAGOMMA – ITALY T903 10 BAR (150 PSI) – HOT AIR SERVICE – FDA (in white letters)

Standard Length: 100 feet

Nominal Specifications											
Series	ID (in.)	ID (mm)	OD (in.)	OD (mm)	Max Rec. WP (PSI)	Vacuum HG (in.)	Min. Bending Radius (in. @ 68°F)	Weight (lbs./ft.)			
T903LE300	3	76	3.54	90	150	27	9	1.65			
T903LE400	4	102	4.57	116	150	27	12	2.26			

COUPLING SUGGESTIONS

Quick-Acting, pin lug, short shank couplings or combination nipples attached with single bolt, double bolt, wire or band type clamps.

★ Kuriyama offers a full line of Quick-Acting couplings, pin lug shank couplings and combination nipples. Refer to current Kuriyama-Couplings™ and Accessories Catalog for type and pricing.

BECAUSE WE CONTINUALLY EXAMINE WAYS TO IMPROVE OUR PRODUCTS, WE RESERVE THE RIGHT TO ALTER SPECIFICATIONS OR DISCONTINUE PRODUCTS WITHOUT PRIOR NOTICE.



	FAGO		R
<u> M</u> AI	- FAUSC	بنلند	



BECAUSE WE CONTINUALLY EXAMINE WAYS TO IMPROVE OUR PRODUCTS, WE RESERVE THE RIGHT TO ALTER SPECIFICATIONS OR DISCONTINUE PRODUCTS WITHOUT PRIOR NOTICE.

Water Suction

ALFACOMME[®]

WUI STEE

T202AA 150 PSI EPDM General Purpose Water S & D Hose



FOR APPLICATIONS INVOLVING INDUSTRIAL ACID CHEMICALS AND ALCOHOLS, PLEASE REFER TO T5050G AND T509OE CHEMICAL HOSES

Applications:

Suction and discharge of non-corrosive liquids for irrigation, construction, fertilizers and lasso acid solutions.

Cover:

Black EPDM - abrasion and ozone resistant.

Reinforcement:

Spiraled high tensile textile cords with flexible steel helix wire.

Tube:

Black EPDM.

Working Pressure: Constant Pressure - 10 Bar (150 PSI)

Temperature Range: -40°F (-40°C) to 212°F (+100°C)

Branding:

ALFAGOMMA - ITALY - T202 10 BAR (150 PSI) GENERAL PURPOSE EPDM (in green letters)

Standard Length:

100 feet: 1" through 6" 20. 50 feet: 5" 20, 25, 50 feet: 6"

20. 25 feet: 8" 20 feet: 10" through 12"

KARHCA0217

Nominal Specifications											
Series	ID (in.)	ID (mm)	OD (in.)	OD (mm)	Max Rec. WP (PSI)	Vacuum HG (in.)	Min. Bending Radius (in. @ 68°F)	Weight (Ibs./ft.)			
T202AA100	1	25	1.38	35	150	30	4	0.47			
T202AA125	1 1/4	32	1.65	42	150	30	5	0.56			
T202AA150	1 1/2	38	1.89	48	150	30	6	0.64			
T202AA200	2	51	2.40	61	150	30	8	0.84			
T202AA250	2 1/2	63	2.95	75	150	27	10	1.20			
T202AA300	3	76	3.46	88	150	27	12	1.44			
T202AA350	3 1/2	90	4.02	102	150	27	14	1.82			
T202AA400	4	102	4.49	114	150	27	16	2.03			
T202AA500	5	127	5.55	141	150	24	25	3.18			
T202AA600	6	152	6.54	166	150	24	30	4.01			
T202AA800	8	203	8.70	221	150	21	40	6.59			
T202AA1000	10	254	10.71	272	150	18	50	9.03			
T202AA1200	12	305	12.87	327	150	18	61	12.54			

COUPLING SUGGESTIONS

Quick-Acting, pin lug, short shank couplings or combination nipples attached with single bolt, double bolt, wire or band type clamps.

Kuriyama offers a full line of Quick-Acting couplings, pin lug shank couplings and combination nipples. Refer to current Kuriyama-Couplings™ ★ and Accessories Catalog for type and pricing.

BECAUSE WE CONTINUALLY EXAMINE WAYS TO IMPROVE OUR PRODUCTS, WE RESERVE THE RIGHT TO ALTER SPECIFICATIONS OR DISCONTINUE PRODUCTS WITHOUT PRIOR NOTICE. Kuriyama of America, Inc.

ALFACOMME

Water Suction



WILL STEE

T204AA 75 PSI SBR Water S & D Hose

Applications:

Suction and discharge of water for irrigation and construction.

Cover:

Black SBR - ozone and abrasion-resistant.

Reinforcement:

Spiraled high tensile textile cords with flexible steel helix wire.

Tube:

Black SBR.

Working Pressure: Constant Pressure – 5 Bar (75 PSI)

Temperature Range: -22°F (-30°C) to 176°F (+80°C)

Branding: ALFAGOMMA- ITALY - T204 (embossed)

Standard Length: 20, 25, 50, 100 feet: 6" 20, 25, feet: 8"

Nominal Specifications											
Series	ID (in.)	ID (mm)	OD (in.)	OD (mm)	Max Rec. WP (PSI)	Vacuum HG (in.)	Min. Bending Radius (in. @ 68°F)	Weight (Ibs./ft.)			
T204AA600	6	152	6.54	166	75	24	30	4.13			
T204AA800	8	203	8.70	221	75	21	40	7.06			

COUPLING SUGGESTIONS

Quick-Acting, pin lug, short shank couplings or combination nipples attached with single bolt, double bolt, wire or band type clamps.

★ Kuriyama offers a full line of Quick-Acting couplings, pin lug shank couplings and combination nipples. Refer to current Kuriyama-Couplings[™] and Accessories Catalog for type and pricing.

BECAUSE WE CONTINUALLY EXAMINE WAYS TO IMPROVE OUR PRODUCTS, WE RESERVE THE RIGHT TO ALTER SPECIFICATIONS OR DISCONTINUE PRODUCTS WITHOUT PRIOR NOTICE.

Water Discharge

BALFACOMMA®

WUI STEE

T253AA 150 PSI EPDM Layflat Water Discharge Hose



FOR APPLICATIONS INVOLVING INDUSTRIAL ACID CHEMICALS AND ALCOHOLS, PLEASE REFER TO T5050G AND T5090E CHEMICAL HOSES

Applications:

High pressure, 150 PSI lay flat type hose for general industrial construction and irrigation.

Cover:

Black EPDM - abrasion and ozone-resistant.

Reinforcement: High tensile textile cords.

Tube:

Black EPDM.

Working Pressure: Constant Pressure – 10 Bar (150 PSI)

Temperature Range: -22°F (-30°C) to 176°F (+80°C)

Branding: ALFAGOMMA – ITALY – T253 10 BAR (150 PSI) EPDM WATER DISCHARGE (in green letters)

Standard Length: 100 feet: 1 1/2" through 10" 50 feet: 6", 6 5/8", 8", 10" & 12"

* 65/8" referred to as Elephant Trunk Hose – Ideal for "Irrigation Boots."

Nominal Specifications										
Series	ID (in.)	ID (mm)	OD (in.)	OD (mm)	Max Rec. WP (PSI)	Weight (Ibs./ft.)				
T253AA150	1 1/2	38	1.81	46	150	0.37				
T253AA200	2	51	2.32	59	150	0.50				
T253AA250	2 1/2	63	2.80	71	150	0.60				
T253AA300	3	76	3.31	84	150	0.86				
T253AA400	4	102	4.33	110	150	1.19				
T253AA600	6	152	6.38	162	150	2.00				
T253AA662	6 5/8	168	7.01	178	150	2.17				
T253AA800	8	203	8.46	215	150	2.82				
T253AA1000	10	254	10.63	270	150	5.11				
T253AA1200	12	305	12.56	319	150	5.93				

COUPLING SUGGESTIONS

18

Quick-Acting, pin lug, short shank couplings or combination nipples attached with single bolt, double bolt, wire or band type clamps.

★ Kuriyama offers a full line of Quick-Acting couplings, pin lug shank couplings and combination nipples. Refer to current Kuriyama-Couplings[™] and Accessories Catalog for type and pricing.

BECAUSE WE CONTINUALLY EXAMINE WAYS TO IMPROVE OUR PRODUCTS, WE RESERVE THE RIGHT TO ALTER SPECIFICATIONS OR DISCONTINUE PRODUCTS WITHOUT PRIOR NOTICE.



ALFAGOMME

Water Discharge



WILL STEE

T254AA 150 PSI SBR Water Discharge Hose

Applications: Water discharge hose for construction and irrigation. Cover:

Black SBR – abrasion and ozone-resistant.

Reinforcement: High tensile textile cords.

Tube:

Black SBR.

Working Pressure: Constant Pressure – 10 Bar (150 PSI)

Temperature Range: -22°F (-30°C) to 176°F (+80°C)

Standard Length: 100 feet: 1 1/2" through 8" 50 feet: 8"

Nominal Spe	cifications					
Series	ID (in.)	ID (mm)	OD (in.)	OD (mm)	Max Rec. WP (PSI)	Weight (Ibs./ft.)
T254AA150	1 1/2	38	1.89	48	150	0.66
T254AA200	2	51	2.40	61	150	0.87
T254AA300	3	76	3.46	88	150	1.54
T254AA400	4	102	4.49	114	150	2.08
T254AA600	6	152	6.54	166	150	3.13
T254AA800	8	203	8.62	219	150	4.64

COUPLING SUGGESTIONS

Quick-Acting, pin lug, short shank couplings or combination nipples attached with single bolt, double bolt, wire or band type clamps.

★ Kuriyama offers a full line of Quick-Acting couplings, pin lug shank couplings and combination nipples. Refer to current Kuriyama-Couplings[™] and Accessories Catalog for type and pricing.

BECAUSE WE CONTINUALLY EXAMINE WAYS TO IMPROVE OUR PRODUCTS, WE RESERVE THE RIGHT TO ALTER SPECIFICATIONS OR DISCONTINUE PRODUCTS WITHOUT PRIOR NOTICE.

Hot Water



BALFAGOMMA®

T350LL / T350LH

225 PSI Premium Paper Mill/Creamery Wash Down Hose – No Nozzle



T350LL White Cover

T350LH Red Cover



Applications:

For general wash down service, using hot water or low pressure saturated steam in processing plants and facilities and in food and dairy plants.

Cover:

Red EPDM – heat, abrasion and ozone resistant. White EPDM – heat, abrasion and ozone resistant.

Reinforcement:

High tensile textile cords.

Tube:

White EPDM. Meets FDA and 3A (18-03) requirements.

Working Pressure: Constant Pressure – 15 Bar (225 PSI)

Steam Pressure: Constant Pressure – 6 Bar (90 PSI)

Temperature Range: Water -40°F (-40°C) to 248°F (+120°C) Steam 330°F to (+165°C)

Branding: ALFAGOMMA – ITALY – T350 6 BAR (90 PSI) STEAM 15 BAR (225 PSI) HOT WATER (embossed)

Standard Length:

200 feet - eliminates bulky hookups

*T350 fully complies with the requirements listed in FDA CFR21.

Nominal Spe	Nominal Specifications										
Series	ID (in.)	ID (mm)	OD (in.)	OD (mm)	Max Rec. WP (PSI)	Weight (Ibs./ft.)					
T350LL050	1/2	13	0.91	23	225	0.27					
T350LL062	5/8	16	1.02	26	225	0.31					
T350LL075	3/4	19	1.22	31	225	0.44					
T350LL100	1	25	1.46	37	225	0.54					
T350LL125	1 1/4	32	1.81	46	225	0.63					
T350LL150	1 1/2	38	2.05	52	225	0.74					
T350LL200	2	51	2.64	67	225	1.12					
T350LH075	3/4	19	1.22	31	225	0.44					
T350LH100	1	25	1.46	37	225	0.54					

COUPLING SUGGESTIONS

Short shank, long shank couplings (NPT, GHT), barbed inserts attached with bands.

LEAGOMMR®

Hot Water



EU SI

T351LL / T351LG

150 PSI Premium Paper Mill/ Creamery Wash Down Hose With Tapered Nozzle

T351LL White Cover



T351LG Green Cover

Applications:

For general wash down service, using hot and cold water in paper mills and in food and dairy plants.

Cover:

White or green EPDM – heat, abrasion and ozone resistant.

Reinforcement:

High tensile textile cords.

Tube:

White EPDM. Meets FDA and 3A (18-03) requirements.

*T351 fully complies with the requirements listed in FDA CFR21.

Working Pressure: Constant Pressure – 10 Bar (150 PSI)

Temperature Range: -40°F (-40°C) to 248°F (+120°C)

Standard Length: 50 feet including 6" long built-in tapered nozzle*

*Tapered Nozzle Hole Size

Nominal Spe	cifications					
Series	ID (in.)	ID (mm)	OD (in.)	OD (mm)	Max Rec. WP (PSI)	Weight (Ibs./ft.)
T351LL/LG075	3/4	19	1.22	31	150	0.44
T351LL/LG100	1	25	1.46	37	150	0.54
T351LL/LG125	1 1/4	32	1.81	46	150	0.78
T351LL/LG150	1 1/2	38	2.05	52	150	0.91

COUPLING SUGGESTIONS

Short shank, long shank couplings (NPT, GHT), barbed inserts attached with bands.

Hot Water



S Dian

T352AA 75 PSI Radiator Hose



Applications:

Radiator hose.

Cover:

Black EPDM – heat, abrasion and ozone resistant.

Reinforcement:

High tensile textile cords.

Tube:

Black EPDM.

Working Pressure: 5 Bar (75 PSI)

Temperature Range: -40°F (-40°C) to 248°F (+120°C)

Branding:

ALFAGOMMA – ITALY – T-352 RADIATOR – DIN 73411 – dia mm / in. SAE 20R1-D2 (in yellow letters)

Standard Length:

12 1/2 foot and 200 foot coils for 1/2" to 2" ID sizes, 12 1/2 foot coils for 2 3/16" to 5" sizes

Nominal Specifications									
Series	ID (in.)	ID (mm)	OD (in.)	OD (mm)	Max Rec. WP (PSI)	Available Length	Weight (Ibs./ft.)		
T352AA050X12.6	1/2	13	0.83	21	75	12'6" Coil	0.19		
T352AA050X200	1/2	13	0.83	21	75	200' Coil	0.19		
T352AA062X12.6	5/8	16	0.94	24	75	12'6" Coil	0.22		
T352AA071X12.6	11/16	18	1.02	26	75	12'6" Coil	0.24		
T352AA078X12.6	13/16	20	1.10	28	75	12'6" Coil	0.26		
T352AA087X12.6	7/8	22	1.18	30	75	12'6" Coil	0.28		
T352AA087X200	7/8	22	1.18	30	75	200' Coil	0.28		
T352AA100X12.6	1	25	1.30	33	75	12'6" Coil	0.32		
T352AA100X200	1	25	1.30	33	75	200' Coil	0.32		
T352AA112X12.6	1 1/8	28	1.42	36	75	12'6" Coil	0.34		
T352AA112X200	1 1/8	28	1.42	36	75	200' Coil	0.34		
T352AA118X12.6	1 3/16	30	1.50	38	75	12'6" Coil	0.37		
							aantinuad		

continued

BALFACOMMA

Hot Water



WIII STEE

T352AA 75 PSI Radiator Hose

Series	ID (in.)	ID (mm)	OD (in.)	OD (mm)	Max Rec. WP (PSI)	Available Length	Weight (Ibs./ft.)
T352AA125X12.6	1 1/4	32	1.57	40	75	12'6" Coil	0.39
T352AA125X200	1 1/4	32	1.57	40	75	200' Coil	0.39
T352AA137X12.6	1 3/8	35	1.69	43	75	12'6" Coil	0.42
T352AA150X12.6	1 1/2	38	1.89	48	75	12'6" Coil	0.57
T352AA150X200	1 1/2	38	1.89	48	75	200' Coil	0.57
T352AA157X12.6	1 9/16	40	1.97	50	75	12'6" Coil	0.60
T352AA157X200	1 9/16	40	1.97	50	75	200' Coil	0.60
T352AA162X12.6	1 5/8	42	2.05	52	75	12'6" Coil	0.63
T352AA162X200	1 5/8	42	2.05	52	75	200' Coil	0.63
T352AA175X12.6	1 3/4	45	2.17	55	75	12'6" Coil	0.66
T352AA175X200	1 3/4	45	2.17	55	75	200' Coil	0.66
T352AA189X12.6	1 7/8	48	2.28	58	75	12'6" Coil	0.70
T352AA189X200	1 7/8	48	2.28	58	75	200' Coil	0.70
T352AA200X12.6	2	51	2.40	61	75	12'6" Coil	0.75
T352AA200X200	2	51	2.40	61	75	200' Coil	0.75
T352AA218X12.6	2 3/16	55	2.56	65	75	12'6" Coil	0.80
T352AA225X12.6	2 1/4	57	2.64	67	75	12'6" Coil	0.82
T352AA238X12.6	2 3/8	60	2.76	70	75	12'6" Coil	0.86
T352AA250X12.6	2 1/2	63	2.87	73	75	12'6" Coil	0.90
T352AA275X12.6	2 3/4	70	3.15	80	75	12'6" Coil	0.97
T352AA300X12.6	3	76	3.39	86	75	12'6" Coil	1.04
T352AA315X12.6	3 1/8	80	3.54	90	75	12'6" Coil	1.10
T352AA354X12.6	3 9/16	90	4.02	102	75	12'6" Coil	1.36
T352AA400X12.6	4	102	4.49	114	75	12'6" Coil	1.52
T352AA450X12.6	4 1/2	116	5.00	127	75	12'6" Coil	1.69
T352AA500X12.6	5	127	5.55	141	75	12'6" Coil	2.16

BECAUSE WE CONTINUALLY EXAMINE WAYS TO IMPROVE OUR PRODUCTS, WE RESERVE THE RIGHT TO ALTER SPECIFICATIONS OR DISCONTINUE PRODUCTS WITHOUT PRIOR NOTICE.

Steam Hose Safety Facts ALFAGOMME

(Reprinted from RMA IP-11-1 Steam Hose)

Handling steam is a very hazardous situation. Using care and some safety precaution can minimize or eliminate personal or property damage.

SELECTING AND USING STEAM HOSE

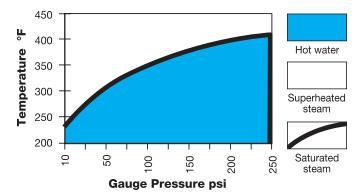
- 1. Make sure steam hose is identified as a steam hose. It should be branded as such, stating working pressure and temperature rating.
- 2. Make sure working pressure and temperature is not exceeded.
- 3. Do not allow hose to remain under pressure when not in use.
- 4. Avoid excess bending or flexing of hose near the coupling. Straight line operation is preferred. If bends are necessary as part of operation, spring guards may help.
- 5. Be sure and use recommended steam hose couplings and clamps on hose.

MAINTENANCE OF STEAM HOSE

- 1. Periodic inspection of hose should include looking for cover blisters and lumps.
- 2. Check for kinked areas that could damage hose.
- 3. Drain hose after each use to avoid tube damage before hose is put back in operation, to avoid "popcorning" of the tube.
- 4. Check tightness of clamps bolts after each use.
- 5. Check to see if clamps halves are touching. If they are, recouple hose with smaller clamps to insure proper tightness or grip around hose
- 6. Do not store hose over hooks.
- 7. Steam hose lying on metal racks or installed around steel piping will dry out the hose, causing tube and cover cracking.
- 8. For service in sub-zero application, use only T-341 chlorbutyl hose.

The chart represents the three forms of water when subjected to heat and pressure. Use only hoses specifically designed for the application.

Gauge Pressure (psi)	Temperature of Saturated Steam (°F)
10	239
25	267
50	298
75	320
100	338
125	353
150	366
175	377
200	388
225	397
250	406



Gauge F	Pressure	Tempe	rature
psi	bar	°C	°F
25	1.73	130	267
30	2.07	134	274
35	2.42	138	281
40	2.76	141	287
45	3.11	144	292
50	3.45	148	298
60	4.14	153	307
70	4.83	158	316
80	5.52	162	324
90	6.21	166	330
100	6.90	170	338
120	8.28	177	350
140	9.66	182	361
160	11.04	188	371
180	12.42	193	379
200	13.80	198	388
225	15.53	203	397
250	17.25	208	406
275	18.98	212	414
300	20.70	216	422
325	22.43	221	429
350	24.15	225	437

SELECTING AND USING STEAM HOSE

CORROSIVE STEAM

When the water used to generate steam contains dissolved air, oxygen or carbon dioxide, then these gases end up as contaminants in the steam. At high temperatures of steam both oxygen and carbon dioxide are extremely corrosive.

Carbon dioxide is acidic and therefore attacks metals whereas the oxygen corrodes metals and oxidizes rubbers. Corrosion of metals in the presence of both oxygen and acids is forty times faster than with either alone. Boiler water is therefore normally treated not only to remove the "hardness" which would cause "furring" of the boiler but also to remove dissolved oxygen and carbon dioxide and to ensure that the steam is not only not acidic but even slightly alkaline. Boiler water treatment is a specialised subject beyond the scope of this technical sheet but correct steam generation is important.

DETERIORATION OF STEAM HOSE

Like all rubber products steam hoses have a finite life and are subject to gradual deterioration with use. However, it sometimes happens that hoses which have been giving a good life suddenly start failing without apparent reason. In such cases it is often a change in the steam conditions causing a rapid acceleration of a normal failure mode. It is therefore useful to consider how steam hoses normally last and thus how the condition of the steam affects hose life.

KARHCA0217

BECAUSE WE CONTINUALLY EXAMINE WAYS TO IMPROVE OUR PRODUCTS, WE RESERVE THE RIGHT TO ALTER SPECIFICATIONS OR DISCONTINUE PRODUCTS WITHOUT PRIOR NOTICE. 🔊 Kuriyama of America, Inc.

BALFAGOMMA®

Steam



S

Applications:

The transfer of saturated steam up to 270 PSI and 410°F (+210°C).

★ Use with superheated steam will shorten hose life. Proper draining of steam hose after each use will increase service life.

Not recommended for washdown applications where detergent or oils are present.

Cover:

Red or black EPDM – heat-resistant. Wrapped cover fabric impression. Pin-pricked cover to allow venting.

Reinforcement:

High tensile steel wire braids (1/2" ID - 1 wire braid, 3/4" and higher ID's - 2 wire braids).

Tube:

Black extruded EPDM – heat-resistant. Not for steam cleaner use.

T340AH / T340AA 270 PSI EPDM Braided Steam Hose

T340AH Red Cover

T340AA Black Cover

Warning

Handling steam is very hazardous. If it is not properly controlled it can cause property damage, injury or even death. Selection for the proper application, usage, and maintenance will not only increase hose life but will insure safe operation for the user.

Working Pressure:

Constant Pressure - 18 Bar (270 PSI)

Temperature Range: -40°F (-40°C) to 410°F (+210°C)

10°F (-40°C) to 410°F (+210°

Branding:

ALFAGOMMA – ITALY T340 18 BAR (270 PSI) STEAM – DRAIN AFTER USE – QTR/YEAR (embossed)

Standard Length:

50 or 100 feet 100 feet – 2 1/2" 200 feet – 3/4"

Nominal Spe	ecification	S					
Series	ID (in.)	ID (mm)	OD (in.)	OD (mm)	Max Rec. WP (PSI)	Min. Bending Radius (in. @ 68°F)	Weight (lbs./ft.)
T340AH/AA050	1/2	13	0.91	23	270	5	0.28
T340AH/AA075	3/4	19	1.22	31	270	7 1/2	0.52
T340AH/AA100	1	25	1.50	38	270	10	0.60
T340AA200	2	51	2.64	67	270	20	1.38
T340AA250	2 1/2	63	3.19	81	270	25	1.99
T340AA300	3	76	3.70	94	270	30	2.50

REFER TO STEAM HOSE SAFETY FACTS ON PAGE 24.

COUPLING SUGGESTIONS

Steel or malleable iron male insert NPT or female ground joint or washer type with spuds attached with 2 or 4 bolt interlocking clamps.

★ Kuriyama offers a full line of ground joint couplings and clamps. Refer to current Kuriyama-Couplings™ and Accessories Catalog for type and pricing.

Universal quick-acting couplings should not be used with steam hose.

BECAUSE WE CONTINUALLY EXAMINE WAYS TO IMPROVE OUR PRODUCTS, WE RESERVE THE RIGHT TO ALTER SPECIFICATIONS OR DISCONTINUE PRODUCTS WITHOUT PRIOR NOTICE.

Steam

BALFAGOMMA

T341AH / T341AA 270 PSI Chlorobutyl Braided Steam Hose

Warning

Handling steam is very hazardous. If it is not properly controlled it can cause property damage, injury or even death. Selection for the proper application, usage, and maintenance will not only increase hose life but will insure safe operation for the user. T341AH Red Cover

T341AA Black Cover

Applications:

The transfer of saturated and superheated steam up to 270 PSI and max 410°F (+210°C) in shipyards, chemical plants and industrial applications.

Proper draining of steam hose after each use will increase service life.

Not recommended for washdown applications where detergent or oils are present.

Cover:

Red or black EPDM – heat-resistant. Wrapped cover fabric impression. Pin-pricked cover to allow venting.

Reinforcement:

High tensile steel wire braids (1/2" ID - 1 wire braid, 3/4" and higher ID's - 2 wire braids).

Tube:

Black extruded CIIR – heat-resistant. Not for steam cleaner use.



Working Pressure: Constant Pressure – 18 Bar (270 PSI)

Temperature Range: -40°F (-40°C) to 410°F (+210°C)

Branding: ALFAGOMMA – ITALY T341 18 BAR (270 PSI) STEAM – DRAIN AFTER USE – QTR/YEAR (embossed)

Standard Length: 50 or 100 feet

Nominal Specifications											
Series	ID (in.)	ID (mm)	OD (in.)	OD (mm)	Max Rec. WP (PSI)	Min. Bending Radius (in. @ 68°F)	Weight (lbs./ft.)				
T341AH/AA050	1/2	13	0.91	23	270	5	0.29				
T341AH/AA075	3/4	19	1.22	31	270	7 1/2	0.53				
T341AH/AA100	1	25	1.50	38	270	10	0.62				
T341AH/AA125	1 1/4	32	1.81	46	270	12 1/2	0.89				
T341AH/AA150	1 1/2	38	2.05	52	270	15	0.97				
T341AH/AA200	2	51	2.64	67	270	20	1.44				

*T341AA/AH 1 1/4", 1 1/2" & 2" not suitable for "Ship to Shore" service.

REFER TO STEAM HOSE SAFETY FACTS ON PAGE 24.

COUPLING SUGGESTIONS

Steel or malleable iron male insert NPT or female ground joint or washer type with spuds attached with 2 or 4 bolt interlocking clamps.

★ Kuriyama offers a full line of ground joint couplings and clamps. Refer to current Kuriyama-Couplings[™] and Accessories Catalog for type and pricing.

 \star Universal quick-acting couplings should not be used with steam hose.

BECAUSE WE CONTINUALLY EXAMINE WAYS TO IMPROVE OUR PRODUCTS, WE RESERVE THE RIGHT TO ALTER SPECIFICATIONS OR DISCONTINUE PRODUCTS WITHOUT PRIOR NOTICE.

LEAGOMMR®

Steam



EUS

T343AH 270 PSI Braided Refinery Steam hose

Warning

Handling steam is very hazardous. If it is not properly controlled it can cause property damage, injury or even death. Selection for the proper application, usage, and maintenance will not only increase hose life but will insure safe operation for the user.

Applications:

Saturated and superheated steam in applications where an oil resistant cover is needed.

★ Use with superheated steam will shorten hose life. Proper draining of steam hose after each use will increase service life.

Not recommended for washdown applications where detergent or oils are present.

Cover:

Red special compound - heat, oil-resistant, ozone and hydrocarbon resistant. Pin-pricked cover to allow venting.

Reinforcement:

High tensile steel wire braids.

Tube:

Black extruded EPDM – heat-resistant. Not for steam cleaner use. Working Pressure:

Constant Pressure – 18 Bar (270 PSI)

Temperature Range: -40°F (-40°C) to 410°F (+210°C)

Branding:

Embossed brand ALFAGOMMA – ITALY T343 18 BAR (270 PSI) STEAM – DRAIN AFTER USE – QTR/YEAR

Standard Length:

50 or 100 feet

Nominal Specifications											
Series	ID (in.)	ID (mm)	OD (in.)	OD (mm)	Max Rec. WP (PSI)	Min. Bending Radius (in. @ 68°F)	Weight (Ibs./ft.)				
T343AH075	3/4	19	1.22	31	270	7 1/2	0.54				
T343AH100	1	25	1.50	38	270	10	0.66				

REFER TO STEAM HOSE SAFETY FACTS ON PAGE 24.

COUPLING SUGGESTIONS

Steel or malleable iron male insert NPT or female ground joint or washer type with spuds attached with 2 or 4 bolt interlocking clamps.

★ Kuriyama offers a full line of ground joint couplings and clamps. Refer to current Kuriyama-Couplings[™] and Accessories Catalog for type and pricing.

Universal quick-acting couplings should not be used with steam hose.

BECAUSE WE CONTINUALLY EXAMINE WAYS TO IMPROVE OUR PRODUCTS, WE RESERVE THE RIGHT TO ALTER SPECIFICATIONS OR DISCONTINUE PRODUCTS WITHOUT PRIOR NOTICE.



FDA Liquid Food Transfer

ALFAGOMME®

T405LL 150 PSI White Food S & D Hose





Applications:

Liquid, fatty, oily food and alcoholic beverage (max 75 proof) suction and discharge.

★ Hose may be sterilized with 5% soda solution.
★ Not recommended for dry abrasive materials.

Cover:

White NBR/PVC – abrasion, ozone and oil resistant.

Reinforcement:

Spiraled high tensile textile cords with flexible steel helix wire.

Tube:

White NBR. Meets FDA and 3A (18-03) requirements.

Working Pressure: Constant Pressure – 10 Bar (150 PSI)

Temperature Range: -22°F (-30°C) to 212°F (+100°C)

Branding: ALFAGOMMA – ITALY T405 10 BAR (150 PSI) – GENERAL PURPOSE FOOD QUALITY – S & D (black letters)

Standard Length: 100 feet

Nominal Specifications											
Series	ID (in.)	ID (mm)	OD (in.)	OD (mm)	Max Rec. WP (PSI)	Vacuum HG (in.)	Min. Bending Radius (in. @ 68°F)	Weight (Ibs./ft.)			
T405LL100	1	25	1.46	37	150	30	3	0.61			
T405LL150	1 1/2	38	1.97	50	150	30	4 1/2	0.84			
T405LL200	2	51	2.48	63	150	30	6	1.08			
T405LL300	3	76	3.46	88	150	27	9	1.71			
T405LL400	4	102	4.57	116	150	27	12	2.36			

CONSULT FOOD HOSE GUIDE FOR MATERIAL COMPATIBILITY ON PAGE 36.

COUPLING SUGGESTIONS

Quick-Acting or combination nipples attached with single bolt, double bolt, wire or band type clamps.

★ Kuriyama offers a full line of Quick-Acting couplings, pin lug shank couplings and combination nipples. Refer to current Kuriyama-Couplings[™] and Accessories Catalog for type and pricing.

BECAUSE WE CONTINUALLY EXAMINE WAYS TO IMPROVE OUR PRODUCTS, WE RESERVE THE RIGHT TO ALTER SPECIFICATIONS OR DISCONTINUE PRODUCTS WITHOUT PRIOR NOTICE.



RALARO C BAR (STEE) COSTO

ALFAGOMME® FDA Liquid Food Transfer



T405LB 150 PSI Grey Food S & D Hose



Applications:

Liquid, fatty, oily food and alcoholic beverage (max 75 proof) suction and discharge.

Hose may be sterilized with 5% soda solution.
 ★ Not recommended for dry abrasive materials.

Cover:

Grey NBR/PVC - abrasion, ozone and oil resistant.

Reinforcement:

Spiraled high tensile textile cords with flexible steel helix wire.

Tube:

White NBR. Meets FDA and 3A (18-03) requirements.

Working Pressure: Constant Pressure – 10 Bar (150 PSI)

Temperature Range:

-22°F (-30°C) to 212°F (+100°C)

Branding:

ALFAGOMMA – ITALY T405 10 BAR (150 PSI) – GENERAL PURPOSE FOOD QUALITY – S & D (black letters)

Standard Length: 100 feet

Nominal Specifications											
Series	ID (in.)	ID (mm)	OD (in.)	OD (mm)	Max Rec. WP (PSI)	Vacuum HG (in.)	Min. Bending Radius (in. @ 68°F)	Weight (lbs./ft.)			
T405LB150	1 1/2	38	1.97	50	150	30	4 1/2	0.84			
T405LB200	2	51	2.48	63	150	30	6	1.08			
T405LB300	3	76	3.46	88	150	27	9	1.71			
T405LB400	4	102	4.57	116	150	27	12	2.36			

CONSULT FOOD HOSE GUIDE FOR MATERIAL COMPATIBILITY ON PAGE 36.

COUPLING SUGGESTIONS

Quick-Acting or combination nipples attached with single bolt, double bolt, wire or band type clamps.

★ Kuriyama offers a full line of Quick-Acting couplings, pin lug shank couplings and combination nipples. Refer to current Kuriyama-Couplings[™] and Accessories Catalog for type and pricing.

BECAUSE WE CONTINUALLY EXAMINE WAYS TO IMPROVE OUR PRODUCTS, WE RESERVE THE RIGHT TO ALTER SPECIFICATIONS OR DISCONTINUE PRODUCTS WITHOUT PRIOR NOTICE.



FDA Liquid Food Transfer

ALFAGOMMA®

T410LL 240 PSI Food & Beverage S & D Hose – Crush Resistant





Applications:

Food and alcoholic beverage suction and discharge. Specially designed for wine, beer and spirits, up to 95 proof.

Hose may be sterilized with steam at 226°F (+130°C) for 30 minutes or with 5% soda solution.

Not recommended for dry abrasive materials.

Cover:

White EPDM - abrasion and ozone resistant.

Reinforcement:

High tensile textile cords with embedded **PET** helix.

Tube:

White nontoxic CIIR. Meets FDA and 3A (18-03) requirements.

Working Pressure: Constant Pressure – 16 Bar (240 PSI)

Temperature Range: -22°F (-30°C) to 226°F (+108°C)

Branding: ALFAGOMMA – ITALY T410 16 BAR (240 PSI) – FOOD SUCTION & DELIVERY – CRUSH RESISTANT (in black letters)

Standard Length: 100 feet

Nominal Specifications											
Series	ID (in.)	ID (mm)	OD (in.)	OD (mm)	Max Rec. WP (PSI)	Vacuum HG (in.)	Min. Bending Radius (in. @ 68°F)	Weight (lbs./ft.)			
T410LL100	1	25	1.46	37	240	30	4	0.60			
T410LL150	1 1/2	38	2.05	52	240	30	6	1.00			
T410LL200	2	51	2.56	65	240	30	8	1.29			
T410LL300	3	76	3.62	92	240	30	12	2.23			

CONSULT FOOD HOSE GUIDE FOR MATERIAL COMPATIBILITY ON PAGE 36.

COUPLING SUGGESTIONS

Quick-Acting couplings attached with bands.

★ Kuriyama offers a full line of Quick-Acting couplings, pin lug shank couplings and combination nipples. Refer to current Kuriyama-Couplings[™] and Accessories Catalog for type and pricing.

BECAUSE WE CONTINUALLY EXAMINE WAYS TO IMPROVE OUR PRODUCTS, WE RESERVE THE RIGHT TO ALTER SPECIFICATIONS OR DISCONTINUE PRODUCTS WITHOUT PRIOR NOTICE.





ALFAGOMME®

FDA Liquid Food Transfer



T410LB

240 PSI Food & Beverage S & D Hose – Crush Resistant



Applications:

Food and alcoholic beverage suction and discharge. Specially designed for wine, beer and spirits, up to 95 proof.

Hose may be sterilized with steam at 226°F (+130°C) for 30 minutes or with 5% soda solution.

★ Not recommended for dry abrasive materials.

Cover:

Grey EPDM – abrasion and ozone resistant.

Reinforcement:

High tensile textile cords with embedded **PET** helix.

Tube:

White nontoxic CIIR. Meets FDA and 3A (18-03) requirements.

Working Pressure:

Constant Pressure - 16 Bar (240 PSI)

Temperature Range: -22°F (-30°C) to 226°F (+108°C)

Branding:

ALFAGOMMA – ITALY T410 16 BAR (240 PSI) – FOOD SUCTION & DELIVERY – CRUSH RESISTANT (in black letters)

Standard Length: 100 feet

Nominal Specifications											
Series	ID (in.)	ID (mm)	0D (in.)	OD (mm)	Max Rec. WP (PSI)	Vacuum HG (in.)	Min. Bending Radius (in. @ 68°F)	Weight (lbs./ft.)			
T410LB100	1	25	1.46	37	240	30	5	0.60			
T410LB200	2	51	2.56	65	240	30	8	1.29			
T410LB300	3	76	3.62	92	240	30	12	2.23			

CONSULT FOOD HOSE GUIDE FOR MATERIAL COMPATIBILITY ON PAGE 36.

COUPLING SUGGESTIONS

Quick-Acting couplings attached with bands.

★ Kuriyama offers a full line of Quick-Acting couplings, pin lug shank couplings and combination nipples. Refer to current Kuriyama-Couplings[™] and Accessories Catalog for type and pricing.

BECAUSE WE CONTINUALLY EXAMINE WAYS TO IMPROVE OUR PRODUCTS, WE RESERVE THE RIGHT TO ALTER SPECIFICATIONS OR DISCONTINUE PRODUCTS WITHOUT PRIOR NOTICE.



FDA Liquid Food Transfer

ALFAGOMME®

BREWT







General Applications:

- Brewery suction and discharge.
- Liquid food and alcoholic beverage suction and discharge (up to 95 proof).
- Versatile hose for applications requiring superb flexibility and light weight, while still maintaining high strength and durability.

Construction:

- Tube White Chlorobutyl meeting 3A (18-03) and FDA requirements.
- Reinforcement High tensile textile cords with specially designed embedded helix wires.
- Cover Red smooth NR/EPDM blend for abrasion and ozone resistance.



Service Temperature Range:

-22°F (-30°C) to +226°F (+108°C)

Branding:

ALFAGOMMA ITALY 422 10 bar (150 psi) BREWERY S&D (brewt logo) – extra flexible – FDA (white letters)

Features and Advantages:

- Extreme Flexibility Uniquely designed for maximum flexibility, bends easily around brewery equipment and works well in tight spaces.
- Lightweight Up to 25% lighter weight than similar rubber hoses, while still maintaining 150 PSI working pressure.
- High Heat Resistance Chlorobutyl tube capable of handling +226°F (+108°C) on a continuous basis. Allows for sterilization with +266°F (+130°C) steam for 30 minutes or with 5% soda solution.
- High Purity Tube Will not impart odor or taste.
- **Smooth Cover** Designed for easy cleaning, no gaps or crevices for dirt or bacteria to hide. Also provides a smooth surface for clamping.

Nominal Specifications												
	ID		C	D	Max. Rec. WP	Vacuum HG	Min. Bend	Standard	Weight			
Series No.	(in.)	(mm)	(in.)	(mm)	(PSI)	(in.)	Radius (in. @ 68°F)	Length Coils (ft.)	(lbs./ft.)			
T422LH100	1	25	1.38	35	150	30	2	100	0.47			
T422LH125	1 1/4	32	1.65	42	150	30	2 1/2	100	0.58			
T422LH150	1 1/2	38	1.89	48	150	30	3	100	0.67			
T422LH200	2	51	2.40	61	150	30	4	100	0.88			
T422LH250	2 1/2	63	3.00	76	150	30	5	100	1.59			
T422LH300	3	76	3.54	90	150	27	6	100	2.04			
T422LH400	4	102	4.57	116	150	27	8	100	2.67			

CONSULT FOOD HOSE GUIDE FOR MATERIAL COMPATIBILITY ON PAGE 36.

BECAUSE WE CONTINUALLY EXAMINE WAYS TO IMPROVE OUR PRODUCTS, WE RESERVE THE RIGHT TO ALTER SPECIFICATIONS OR DISCONTINUE PRODUCTS WITHOUT PRIOR NOTICE.



States C BY A COSTER COST

ALFAGOMMA®

FDA Liquid Food Transfer



T426LB 150 PSI Grey Food S &D Hose **CORRUGATED**



Applications:

Liquid, fatty, oily food and alcoholic beverage (max 75 proof) suction and discharge.

★ Hose may be sterilized with 5% soda solution.
★ Not recommended for dry abrasive materials.

Cover:

Grey NBR/PVC - abrasion, ozone and oil resistant.

Reinforcement:

High tensile textile cords with flexible steel helix wire.

Tube:

White NBR. Meets FDA and 3A (18-03) requirements.

Working Pressure:

Constant Pressure – 10 Bar (150 PSI)

Temperature Range: -22°F (-30°C) to 176°F (+80°C)

Branding:

ALFAGOMMA – ITALY T426 10 BAR (150 PSI) – GENERAL PURPOSE FOOD QUALITY – S & D (black letters)

Standard Length: 100 feet

Nominal Specifications											
Series	ID (in.)	ID (mm)	OD (in.)	OD (mm)	Max Rec. WP (PSI)	Vacuum HG (in.)	Min. Bending Radius (in. @ 68°F)	Weight (lbs./ft.)			
T426LB300	3	76	3.62	92	150	30	6	1.84			
T426LB400	4	102	4.65	118	150	30	8	2.69			

CONSULT FOOD HOSE GUIDE FOR MATERIAL COMPATIBILITY ON PAGE 36.

COUPLING SUGGESTIONS

Quick-Acting or combination nipples attached with single bolt, double bolt, wire or band type clamps.

★ Kuriyama offers a full line of Quick-Acting couplings, pin lug shank couplings and combination nipples. Refer to current Kuriyama-Couplings[™] and Accessories Catalog for type and pricing.

BECAUSE WE CONTINUALLY EXAMINE WAYS TO IMPROVE OUR PRODUCTS, WE RESERVE THE RIGHT TO ALTER SPECIFICATIONS OR DISCONTINUE PRODUCTS WITHOUT PRIOR NOTICE.



FDA Liquid Food Transfer ALFAGOMME®

T455LL 150 PSI Food Discharge Hose





Applications:

Discharge of liquid, fatty, oily foods and alcoholic beverages (max 75 proof).

Hose may be sterilized with 5% soda solution.

Not recommended for dry abrasive materials.

Cover:

White NBR/PVC blend – abrasion, ozone and oil resistant.

Reinforcement:

High tensile textile cords.

Tube:

White NBR. Meets FDA and 3A (18-03) requirements.

Working Pressure: Constant Pressure – 10 Bar (150 PSI)

Temperature Range: -22°F (-30°C) to 176°F (+80°C)

Branding: ALFAGOMMA – ITALY T455 10 BAR (150 PSI) – GENERAL PURPOSE FOOD TRANSFER (in black letters)

Standard Length: 100 feet

Nominal Specifications											
Series	ID (in.)	ID (mm)	OD (in.)	OD (mm)	Max Rec. WP (PSI)	Weight (Ibs./ft.)					
T455LL150	1 1/2	38	1.89	48	150	0.60					
T455LL200	2	51	2.48	63	150	0.95					
T455LL300	3	76	3.46	88	150	1.38					

CONSULT FOOD HOSE GUIDE FOR MATERIAL COMPATIBILITY ON PAGE 36.

COUPLING SUGGESTIONS

Quick-Acting couplings attached with bands.

★ Kuriyama offers a full line of Quick-Acting couplings, pin lug shank couplings and combination nipples. Refer to current Kuriyama-Couplings[™] and Accessories Catalog for type and pricing.

BECAUSE WE CONTINUALLY EXAMINE WAYS TO IMPROVE OUR PRODUCTS, WE RESERVE THE RIGHT TO ALTER SPECIFICATIONS OR DISCONTINUE PRODUCTS WITHOUT PRIOR NOTICE.





ALFAGOMME® FDA Liquid Food Transfer



T452LE

150 PSI Potable Water Hose Hose is not NSF Approved



Applications:

Discharge of water used for drinking. Most often used for temporary water lines in construction and industrial applications.

Cover:

Blue SBR/EPDM blend – abrasion and ozone resistant.

Reinforcement:

High tensile textile cords.

Tube:

White NR. Meets FDA and 3A (18-03) requirements.

Working Pressure: Constant Pressure – 10 Bar (150 PSI)

Temperature Range: -22°F (-30°C) to 176°F (+80°C)

Branding: ALFAGOMMA – ITALY T452 10 BAR POTABLE WATER HOSE (150 PSI) WP (in white letters)

Standard Length: 100 feet

Nominal Specifications							
Series	ID (in.)	ID (mm)	OD (in.)	OD (mm)	Max Rec. WP (PSI)	Weight (Ibs./ft.)	
T452LE150	1 1/2	38	1.97	50	150	0.73	
T452LE200	2	51	2.56	65	150	1.13	
T452LE300	3	76	3.62	92	150	1.88	
T452LE400	4	102	4.65	118	150	2.51	

CONSULT FOOD HOSE GUIDE FOR MATERIAL COMPATIBILITY ON PAGE 36.

COUPLING SUGGESTIONS

Quick-Acting couplings attached with bands.

★ Kuriyama offers a full line of Quick-Acting couplings. Refer to current Kuriyama-Couplings™ and Accessories Catalog for type and pricing.

BECAUSE WE CONTINUALLY EXAMINE WAYS TO IMPROVE OUR PRODUCTS, WE RESERVE THE RIGHT TO ALTER SPECIFICATIONS OR DISCONTINUE PRODUCTS WITHOUT PRIOR NOTICE.

FDA Liquid Compatibility Guide ALFAGOMMA®

The following data is based on tests and believed to be reliable; however, we emphasize that the tabulation should be used as a guide only, since it does not take into consideration all variables such as elevated temperatures, fluid contamination, concentration, etc. that may be encountered in actual use. All critical applications should be tested. Contact ALFAGOMMA for recommendation and assistance.

KEY TO FDA LIQUID MATERIAL COMPATIBILITY CHART

Key to General Chemical Resistance Chart [all data based on 20°C (68°F) unless noted]: E – Excellent; G – Good; F – Fair; C – Conditional; I – Insufficient Data; X – Not Recommended; Blank – No Data


Alfagomma® hoses are produced using silicone free release agents.

FOODNATURAL RUBBERCHLOROBUTYLEPDMNBRBEERFGEEBEET SUGAR, GRANULAREXGEBUTTERMILKXFGECANE SUGAR, GRANULAREXGGCANE SUGAR, GRANULAREXGGCASHEW NUT OILXFGCCASTOR OILXFGECITRIC ACIDEEEECOCOA BUTTERXFGGCOCONUT OILXFGECORN OILXFGECORN OILXFGECOTTONSEED OILXFGE	· · · · · ·
BUTTERMILKXFGECANE SUGAR, GRANULAREXGGCASHEW NUT OILXFGCCASTOR OILXFGECITRIC ACIDEEEECOCOA BUTTERXFGGCOCONUT OILXFGECORN OILXFGE	
BUTTERMILKXFGECANE SUGAR, GRANULAREXGGCASHEW NUT OILXFGCCASTOR OILXFGECITRIC ACIDEEEECOCOA BUTTERXFGGCOCONUT OILXFGECORN OILXFGE	
CANE SUGAR, GRANULAREXGGCASHEW NUT OILXFGCCASTOR OILXFGECITRIC ACIDEEEECOCOA BUTTERXFGGCOCONUT OILXFGECORN OILXFGE	
CASHEW NUT OILXFGCASTOR OILXFGECITRIC ACIDEEEECOCOA BUTTERXFGGCOCONUT OILXFGECORN OILXFGE	
CASTOR OILXFGECITRIC ACIDEEEEECOCOA BUTTERXFGGCOCONUT OILXFGECORN OILXFGE	
CITRIC ACIDEEEECOCOA BUTTERXFGGCOCONUT OILXFGECORN OILXFGE	
COCONUT OIL X F G E CORN OIL X F G E	
COCONUT OIL X F G E CORN OIL X F G E	
CORN OIL X F G E	
ETHANOL (GRAIN ALCOHOL) F G E E	
FISH MEAL	
FLOUR E X G	
GRAPE JUICE F G E G	
LACTIC ACID F F G E	
LARD OIL X F G E	
LINSEED OIL X F G E	
LIQUOR (SPIRITS) F G E G	
MILK E E E E	
MINERAL OIL X X X E	
MOLASSES E E E E	
OLEIC ACID X F G F	
OLIVE OIL X F G E	
PALMITIC ACID X F G E	
PARAFFINS X X X E	
PEANUT OIL X F G E	
POTATO FLOUR E X G	
SALT, GRANULAR E X G E	
SOYBEAN OIL X F G E	
SUCROSE, GRANULATED E X G G	
SUGAR, GRANULATED E X G F	
SUGAR SYRUP E E F	
TALLOW X X E	
TOMATO JUICE, PASTE & PUREE SAUCE E E E G	
VEGETABLE OILS X F G E	
VINEGAR F G F	
WATER, POTABLE E E E E	
WHISKEY F G E E	
WINES F G E E	

BECAUSE WE CONTINUALLY EXAMINE WAYS TO IMPROVE OUR PRODUCTS, WE RESERVE THE RIGHT TO ALTER SPECIFICATIONS OR DISCONTINUE PRODUCTS WITHOUT PRIOR NOTICE.



ALFAGOMME FDA Dry Food Material Handling



T720LG Bulk Food S & D Hose

Applications:

Suction and discharge of wet or dry abrasive materials. Designed for grains, flour and pellet transfer.

Cover:

Green SBR/EPDM blend - abrasion and ozone resistant.

Reinforcement:

Spiraled high tensile textile cords with flexible steel helix wire and static wire.

Tube:

3/16" white NR – abrasion resistant. Meets FDA requirements.

Working Pressure:

Constant Pressure – 10 Bar (150 PSI) for 2", 3", 4" 5 Bar (75 PSI) for 5", 6", 8"

Temperature Range:

-22°F (-30°C) to 176°F (+80°C)

Branding:

ALFAGOMMA – ITALY T720 – BULK FOOD & MATERIAL – S & D (in white letters)

Standard Length:

100 feet: 2" through 4" 20 feet: 5", 6" and 8" 50 feet: 4", 5" and 6"

Nominal Specifications										
Series	ID (in.)	ID (mm)	OD (in.)	OD (mm)	Max Rec. WP (PSI)	Vacuum HG (in.)	Min. Bending Radius (in. @ 68°F)	Weight (lbs./ft.)		
T720LG200	2	51	2.64	67	150	30	6	1.23		
T720LG300	3	76	3.62	92	150	27	9	1.91		
T720LG400	4	102	4.65	118	150	27	12	2.63		
T720LG500	5	127	5.71	145	75	24	20	3.81		
T720LG600	6	152	6.69	170	75	24	24	4.72		
T720LG800	8	203	8.78	223	75	21	32	7.01		

Please note: Proper grounding of static wire will prolong tube life.

CONSULT FOOD HOSE GUIDE FOR MATERIAL COMPATIBILITY ON PAGE 36.

COUPLING SUGGESTIONS

Quick-Acting, pin lug, short shank couplings or combination nipples attached with single bolt, double bolt, wire or band type clamps.

★ Kuriyama offers a full line of Quick-Acting couplings, pin lug shank couplings and combination nipples. Refer to current Kuriyama-Couplings[™] and Accessories Catalog for type and pricing.

BECAUSE WE CONTINUALLY EXAMINE WAYS TO IMPROVE OUR PRODUCTS, WE RESERVE THE RIGHT TO ALTER SPECIFICATIONS OR DISCONTINUE PRODUCTS WITHOUT PRIOR NOTICE.



FDA Dry Food Material Handling

ALFAGOMMA®

T714LG Material Handling Hose FDA Grade **CORRUGATED**



Applications:

For suction or discharge of wet or dry abrasive materials. Suitable for handling materials for human consumption.

Cover:

Green corrugated Nat/SBR blend rubber.

Reinforcement:

Spiraled high tensile textile cords with flexible steel helix wire and static wire.

Tube:

Natural white gum rubber 3/16" thick. Meets FDA requirements.

Working Pressure: Constant Pressure – 5 Bar (75 PSI)

Temperature Range: -22°F (-30°C) to 176°F (+80°C)

Branding: ALFAGOMMA – ITALY T714 – 5 Bar (75 PSI) – BULK FOOD & MATERIAL – S & D (in white letters)

Standard Length: 50 feet: 5" and 6" 20 feet: 5", 6" and 8"

Nominal Specifications										
Series	ID (in.)	ID (mm)	OD (in.)	OD (mm)	Max Rec. WP (PSI)	Vacuum HG (in.)	Min. Bending Radius (in. @ 68°F)	Weight (lbs./ ft.)		
T714LG500	5	127	5.63	143	75	24	12.5	3.8		
T714LG600	6	152	6.85	174	75	24	24	4.75		
T714LG800	8	203	8.94	227	75	21	32	7.01		

Please note: Proper grounding of static wire will prolong tube life.

CONSULT FOOD HOSE GUIDE FOR MATERIAL COMPATIBILITY ON PAGE 36.

COUPLING SUGGESTIONS

38

Quick-Acting, pin lug, short shank couplings or combination nipples attached with single bolt, double bolt, wire or band type clamps.

★ Kuriyama offers a full line of Quick-Acting couplings, pin lug shank couplings and combination nipples. Refer to current Kuriyama-Couplings™ and Accessories Catalog for type and pricing.

BECAUSE WE CONTINUALLY EXAMINE WAYS TO IMPROVE OUR PRODUCTS, WE RESERVE THE RIGHT TO ALTER SPECIFICATIONS OR DISCONTINUE PRODUCTS WITHOUT PRIOR NOTICE.





ALFAGOMME FDA Dry Food Material Handling



T760LE 75 PSI Dry Bulk Food Discharge Hose

Applications:

Discharge or delivery of dry bulk food products.

Cover:

Blue SBR/EPDM – abrasion and ozone resistant.

Reinforcement:

Spiraled high tensile textile cords with static wire.

Tube:

3/16" white NR – abrasion resistant. Meets FDA requirements.

Working Pressure: Constant Pressure – 5 Bar (75 PSI)

Temperature Range: -22°F (-30°C) to 176°F (+80°C)

Branding: ALFAGOMMA – ITALY T760 5 BAR (75 PSI) – BULK FOOD & MATERIAL DELIVERY (in white letters)

Standard Length: 100 feet

Nominal Specifications									
Series	ID (in.)	ID (mm)	OD (in.)	OD (mm)	Max Rec. WP (PSI)	Weight (Ibs./ft.)			
T760LE400	4	102	4.65	118	75	2.12			

Please note: Proper grounding of static wire will prolong tube life.

CONSULT FOOD HOSE GUIDE FOR MATERIAL COMPATIBILITY ON PAGE 36.

COUPLING SUGGESTIONS

Quick-Acting coupling attached with bands.

★ Kuriyama offers a full line of Quick-Acting couplings, pin lug shank couplings and combination nipples. Refer to current Kuriyama-Couplings[™] and Accessories Catalog for type and pricing.


BECAUSE WE CONTINUALLY EXAMINE WAYS TO IMPROVE OUR PRODUCTS, WE RESERVE THE RIGHT TO ALTER SPECIFICATIONS OR DISCONTINUE PRODUCTS WITHOUT PRIOR NOTICE.

Chemical



ALFACOMME

T5050G Acid – Chemical S & D 240 PSI – XLPE



Warning Before using chemical hoses consult chemical resistance chart or consult factory.

Applications:

Suction and transfer service for a variety of chemicals and solvents. Will handle 90% of existing chemicals. See Chemical Resistance Chart on pages 66 – 75.

Cover:

Green EPDM – abrasion and ozone resistant.

Reinforcement:

High tensile textile cords with flexible steel helix wire.

Tube:

Transparent XLPE (cross-linked polyethylene).

Working Pressure: Constant Pressure – 16 Bar (240 PSI)

Temperature Range:

Normal recommended operating temperature is -22°F (-30°C) to 176°F (+80°C)

Branding:

ALFAGOMMA – ITALY T505 16 BAR (240 PSI) – XLPE CHEMICAL – S & D (in orange letters)

Standard Length: 100 feet

IT IS ADVISABLE TO TEST THE TUBE MATERIAL UNDER ACTUAL SERVICE CONDITIONS PRIOR TO USE. NOTE: FOR MAXIMUM SERVICE LIFE, WE RECOMMEND THAT T505 HOSE BE FLUSHED OUT AFTER EVERY USE.

Nominal Specifications									
Series	ID (in.)	ID (mm)	OD (in.)	OD (mm)	Max Rec. WP (PSI)	Vacuum HG (in.)	Min. Bending Radius (in. @ 68°F)	Weight (Ibs./ft.)	
T5050G075	3/4	19	1.22	31	240	27	7 1/2	0.46	
T5050G100	1	25	1.46	37	240	27	9	0.56	
T5050G150	1 1/2	38	1.97	50	240	27	13 1/4	0.76	
T5050G200	2	51	2.48	63	240	27	16 1/4	1.00	
T5050G300	3	76	3.62	92	240	24	20 3/4	1.83	
T5050G400	4	102	4.65	118	240	24	26 1/2	2.50	

COUPLING SUGGESTIONS

Quick-Acting and combination nipples, preferably stainless steel, attached with bands.

★ Kuriyama offers a full line of Quick-Acting couplings, pin lug shank couplings and combination nipples. Refer to current Kuriyama-Couplings™ and Accessories Catalog for type and pricing.

BECAUSE WE CONTINUALLY EXAMINE WAYS TO IMPROVE OUR PRODUCTS, WE RESERVE THE RIGHT TO ALTER SPECIFICATIONS OR DISCONTINUE PRODUCTS WITHOUT PRIOR NOTICE.

/ ALFACOMMA®

Chemical



WUI STEE

T5090E

Acid – Chemical S & D 240 PSI – UHMWPE Meets FDA Requirements Suitable for use with DEF

Warning

Before using chemical hoses consult chemical resistance chart or consult factory.

Applications:

Suction and transfer service for a variety of chemicals and acids. Will handle 98% of EXISTING CHEMICALS. See Chemical Resistance Chart on pages 66 – 75.

Cover:

Blue EPDM – abrasion and ozone resistant.

Reinforcement:

Synthetic textile cords with flexible steel helix wire.

Tube:

Transparent UHMWPE (Ultra High Molecular Weight Polyethylene).

Working Pressure:

Constant Pressure - 16 Bar (240 PSI)

Temperature Range:

Normal recommended operating temperature is -22°F (-30°C) to 200°F (+93°C)

Branding:

ALFAGOMMA – ITALY T509 16 BAR (240 PSI) – UHMWPE CHEMICAL – S & D (in orange letters)

Standard Length:

100 feet

IT IS ADVISABLE TO TEST THE TUBE MATERIAL UNDER ACTUAL SERVICE CONDITIONS PRIOR TO USE. NOTE: FOR MAXIMUM SERVICE LIFE, WE RECOMMEND THAT T509 HOSE BE FLUSHED OUT AFTER EVERY USE.

Nominal Specifications									
Series	ID (in.)	ID (mm)	OD (in.)	OD (mm)	Max Rec. WP (PSI)	Vacuum HG (in.)	Min. Bending Radius (in. @ 68°F)	Weight (lbs./ft.)	
T5090E075	3/4	19	1.22	31	240	27	7 1/2	0.41	
T5090E100	1	25	1.46	37	240	27	9	0.50	
T5090E125	1 1/4	32	1.73	44	240	27	10 1/4	0.60	
T5090E150	1 1/2	38	1.97	50	240	27	13 1/4	0.68	
T5090E200	2	51	2.48	63	240	27	16 1/4	0.91	
T5090E250	2 1/2	63	3.03	77	240	27	17 1/2	1.40	
T5090E300	3	76	3.62	92	240	24	20 3/4	1.91	
T5090E400	4	102	4.65	118	240	24	26 1/2	2.61	
T5090E600	6	152	6.77	172	240	24	40	5.28	

COUPLING SUGGESTIONS

Quick-Acting and combination nipples, preferably stainless steel, attached with bands.

★ Kuriyama offers a full line of Quick-Acting couplings, pin lug shank couplings and combination nipples. Refer to current Kuriyama-Couplings[™] and Accessories Catalog for type and pricing.

BECAUSE WE CONTINUALLY EXAMINE WAYS TO IMPROVE OUR PRODUCTS, WE RESERVE THE RIGHT TO ALTER SPECIFICATIONS OR DISCONTINUE PRODUCTS WITHOUT PRIOR NOTICE.

Chemical



S CP

ALFACOMME

T5190E

Acid – Chemical S & D 240 PSI – UHMWPE – Corrugated Suitable for use with DEF





Applications:

Suction and transfer service for a variety of chemicals and acids. Will handle 98% of EXISTING CHEMICALS. See Chemical Resistance Chart on pages 66 – 75.

Cover:

Blue EPDM – abrasion and ozone resistant.

Reinforcement:

Synthetic textile cords with flexible steel helix wire.

Tube:

Transparent UHMWPE (Ultra High Molecular Weight Polyethylene).

Temperature Range:

Normal recommended operating temperature is -22°F (-30°C) to 200°F (+93°C)

Branding:

ALFAGOMMA – ITALY T519 16 BAR (240 PSI) – UHMWPE CHEMICAL – S & D (in orange letters)

Standard Length: 100 feet

IT IS ADVISABLE TO TEST THE TUBE MATERIAL UNDER ACTUAL SERVICE CONDITIONS PRIOR TO USE. NOTE: FOR MAXIMUM SERVICE LIFE, WE RECOMMEND THAT T509 HOSE BE FLUSHED OUT AFTER EVERY USE.

Nominal Specifications										
Series	ID (in.)	ID (mm)	OD (in.)	OD (mm)	Max Rec. WP (PSI)	Vacuum HG (in.)	Min. Bending Radius (in.)	Weight (Ibs./100 ft.)		
T5190E200	2	51	2.48	63	240	27	6	94		
T5190E300	3	76	3.54	90	240	27	9	169		
T5190E400	4	102	4.57	116	240	27	12	275		

COUPLING SUGGESTIONS

Quick-Acting and combination nipples, preferably stainless steel, attached with bands.

Kuriyama offers a full line of Quick-Acting couplings, pin lug shank couplings and combination nipples. Refer to current Kuriyama-Couplings™ and Accessories Catalog for type and pricing.

BECAUSE WE CONTINUALLY EXAMINE WAYS TO IMPROVE OUR PRODUCTS, WE RESERVE THE RIGHT TO ALTER SPECIFICATIONS OR DISCONTINUE PRODUCTS WITHOUT PRIOR NOTICE.



ALFACOMME



_

ALFACOMMA®

SOS

T600AA

Hard Wall Marine Exhaust Hose USCG/SAE J1527 A2/B2



Applications:

Fuel, oil and hydraulic fluids suction and discharge. Suitable for exhaust gas from water cooled stationary or marine diesel engines. Offers maximum flexibility.

Cover:

Black NBR/PVC blend – abrasion, ozone, hydrocarbon and fire resistant.

Reinforcement:

High tensile textile cords with flexible steel helix wire.

Tube:

Black NBR – exhaust gas, fuel and fire resistant.

Working Pressure: Constant Pressure – 2 Bar (30 PSI)

Temperature Range: -4°F (-20°C) to 212°F (+100°C)

Branding:

ALFAGOMMA – ITALY T600 MARINE EXHAUST/FUEL S & D – <SIZE> – USCG/SAE J1527 TYPE A2 (in red letters)

Standard Length:

25 or 50 feet

Nominal Specifications									
Series	ID (in.)	ID (mm)	OD (in.)	OD (mm)	Max Rec. WP (PSI)	Vacuum HG (in.)	Min. Bending Radius (in. @ 68°F)	Weight (lbs./ft.)	
T600AA062	5/8	16	1.02	26	30	30	2	0.36	
T600AA075	3/4	19	1.14	29	30	30	2 1/4	0.44	
T600AA087	7/8	22	1.26	32	30	30	2 3/4	0.50	
T600AA100	1	25	1.38	35	30	30	3	0.56	
T600AA112	1 1/8	28	1.50	38	30	30	3 1/4	0.60	
T600AA125	1 1/4	32	1.65	42	30	30	3 3/4	0.65	
T600AA137	1 3/8	35	1.77	45	30	30	4 1/4	0.70	
T600AA150	1 1/2	38	1.89	48	30	30	4 1/2	0.76	
T600AA162	1 5/8	42	2.17	52	30	30	5	0.81	
T600AA175	1 3/4	45	2.16	55	30	30	5 1/4	0.87	
T600AA189	1 7/8	48	2.28	58	30	30	5 3/4	0.91	
T600AA200	2	51	2.40	61	30	30	6	0.99	
T600AA225	2 1/4	57	2.64	67	30	30	6 3/4	1.09	
T600AA238	2 3/8	60	2.76	70	30	27	7	1.25	
T600AA250	2 1/2	63	2.87	73	30	27	7 1/2	1.31	
								ام من بما المور م	

continued

BALFACOMMA

Petroleum



WELL STE

T600AA (continued) Hard Wall Marine Exhaust Hose

Hard Wall Marine Exhaust Hose USCG/SAE J1527 A2/B2

Nominal Specifications									
Series	ID (in.)	ID (mm)	OD (in.)	OD (mm)	Max Rec. WP (PSI)	Vacuum HG (in.)	Min. Bending Radius (in. @ 68°F)	Weight (Ibs./ft.)	
T600AA275	2 3/4	70	3.11	80	30	27	8 1/4	1.41	
T600AA300	3	76	3.39	86	30	27	9	1.53	
T600AA350	3 1/2	90	3.94	100	30	27	10 1/2	1.91	
T600AA400	4	102	4.41	112	30	27	12	2.12	
T600AA450	4 1/2	115	5.00	127	30	27	13 1/2	2.72	
T600AA500	5	127	5.55	141	30	24	15	3.04	



Ser

T653AA

Soft Wall Marine Exhaust Hose – SAE J2006 R1



Applications:

Marine wet exhaust and bilge pump connections.

Cover:

Black Synthetic Rubber – abrasion, ozone and hydrocarbon resistant.

Reinforcement:

High tensile textile cords.

Tube:

Black Synthetic Rubber.

Working Pressure: Constant Pressure – 5 Bar (75 PSI)

Temperature Range: -22°F (-30°C) to 212°F (+100°C)

Branding: ALFAGOMMA – ITALY – T653 SOFT WALL MARINE WET EXHAUST SAE J2006 R1 <SIZE> <YYYY MFG> (in blue letters)

Standard Length:

12 1/2 feet in straight lengths

Nominal Specifications									
Series	ID (in.)	ID (mm)	OD (in.)	OD (mm)	Max Rec. WP (PSI)	Weight (Ibs./ft.)			
T653AA100	1	25	1.38	35	75	0.43			
T653AA112	1 1/8	28	1.50	38	75	0.47			
T653AA125	1 1/4	32	1.65	42	75	0.52			
T653AA137	1 3/8	35	1.77	45	75	0.56			
T653AA150	1 1/2	38	1.89	48	75	0.61			
T653AA162	1 5/8	42	2.05	52	75	0.66			
T653AA175	1 3/4	45	2.17	55	75	0.70			
T653AA189	1 7/8	48	2.28	58	75	0.75			
T653AA200	2	51	2.48	63	75	0.97			
T653AA225	2 1/4	57	2.72	69	75	1.07			
T653AA238	2 3/8	60	2.91	74	75	1.31			
T653AA250	2 1/2	63	3.03	77	75	1.37			
T653AA300	3	76	3.54	90	75	1.64			
T653AA350	3 1/2	90	4.09	104	75	1.95			
T653AA400	4	102	4.57	116	75	2.18			
T653AA250 T653AA300 T653AA350	2 1/2 3 3 1/2	63 76 90	3.03 3.54 4.09	77 90 104	75 75 75 75				

continued

BALFACOMMA

Petroleum



WELL STE

T653AA (continued)

Soft Wall Marine Exhaust Hose – SAE J2006 R1

Nominal Specifications									
Series	ID (in.)	ID (mm)	OD (in.)	OD (mm)	Max Rec. WP (PSI)	Weight (Ibs./ft.)			
T653AA450	4 1/2	115	5.08	129	75	2.43			
T653AA500	5	127	5.55	141	75	2.68			
T653AA600	6	152	6.61	168	75	3.26			
T653AA662	6 5/8	168	7.24	184	75	3.57			
T653AA800	8	203	8.70	221	75	4.96			



ED'S

T6D1AA 400 PSI Oil Rigger / Frack Discharge Hose



Applications:

Fracking fluids, liquid mud and crude oil delivery in oil field and gas exploration.

Cover:

Black synthetic elastomer – abrasion, oil and ozone resistant.

Reinforcement:

High tensile textile cords.

Tube:

Black synthetic elastomer.

Working Pressure: Constant Pressure – 27 Bar (400 PSI)

Temperature Range: -22°F (-30°C) to 176°F (+80°C)

Branding: ALFAGOMMA – ITALY OIL RIGGER – FRACK 27 BAR (400 PSI) (in blue letters)

Standard Length: 100 feet

Nominal Specifications										
Series	ID (in.)	ID (mm)	OD (in.)	OD (mm)	Max Rec. WP (PSI)	Weight (Ibs./ft.)				
T6D1AA400	4	102	4.72	120	400	2.89				

COUPLING SUGGESTIONS

★ Kuriyama offers a full line of Quick-Acting couplings, pin lug shank couplings and combination nipples. Refer to current Kuriyama-Couplings[™] and Accessories Catalog for type and pricing.

Petroleum



EU SI

ST6D2AA

400 PSI Oil Rigger/Frack Discharge Hose with SUPERTUFF Cover

Applications:

Fracking fluids, liquid mud and crude oil delivery in heavy duty oil field and gas exploration.

Cover:

Black SUPERTUFF cover – abrasion, oil and ozone resistant.

Reinforcement: High tensile textile cords.

Tube:

Black synthetic elastomer.

Working Pressure: Constant Pressure – 27 Bar (400 PSI)

Temperature Range: -22°F (-30°C) to 176°F (+80°C)

Branding: ALFAGOMMA – ITALY OIL RIGGER – FRACK 27 BAR (400 PSI) (in blue letters)

Standard Length: 100 feet

Nominal Spe	Nominal Specifications										
Series	ID (in.)	ID (mm)	OD (in.)	OD (mm)	Max Rec. WP (PSI)	Weight (Ibs./ft.)					
ST6D2AA400	4	102	4.72	120	400	2.93					

COUPLING SUGGESTIONS

★ Kuriyama offers a full line of Quick-Acting couplings, pin lug shank couplings and combination nipples. Refer to current Kuriyama-Couplings[™] and Accessories Catalog for type and pricing.



Ser

CT601AA

150 PSI Corrugated Oil Rigger/Oil Field-Frack Tank Hose





Applications:

Oil field vacuum tank service, for handling crude oil, frack solutions and slurries.

Note: For applications up to 35% aromatics. Not for use with refined petroleum products.

Cover:

Black corrugated SBR – abrasion, ozone, limited oil resistance.

Reinforcement:

High tensile textile cords with flexible steel helix wire.

Tube:

Black Nitrile – PVC blend, limited oil resistance, for oil field use.

Working Pressure: Constant Pressure – 10 Bar (150 PSI)

Temperature Range: -22°F (-30°C) to 176°F (+80°C)

Branding: ALFAGOMMA – ITALY T6C1 10 BAR (150 PSI) OIL FIELD-FRACK TANK S & D (in blue letters)

Standard Length: 100 feet: 2" through 4"

Nominal Specifications											
Series	ID (in.)	ID (mm)	OD (in.)	OD (mm)	Max Rec. WP (PSI)	Vacuum HG (in.)	Min. Bending Radius (in. @ 68°F)	Weight (lbs./ft.)			
CT601AA200	2	51	2.40	61	150	30	6	0.86			
CT601AA300	3	76	3.46	88	150	27	9	1.61			
CT601AA400	4	102	4.49	114	150	27	12	2.39			

COUPLING SUGGESTIONS


Quick-Acting couplings or combination nipples attached with bands.

★ Kuriyama offers a full line of Quick-Acting couplings, pin lug shank couplings and combination nipples. Refer to current Kuriyama-Couplings[™] and Accessories Catalog for type and pricing.

BECAUSE WE CONTINUALLY EXAMINE WAYS TO IMPROVE OUR PRODUCTS, WE RESERVE THE RIGHT TO ALTER SPECIFICATIONS OR DISCONTINUE PRODUCTS WITHOUT PRIOR NOTICE.



Petroleum



EU SI

T601AA 150 PSI Oil Rigger/Oil Field-Frack Tank Hose

Applications:

Oil field vacuum tank service, for handling crude oil, frack solutions and slurries.

Note: For applications up to 35% aromatics. Not for use with refined petroleum products.

Cover:

Black SBR – abrasion, ozone, limited oil resistance.

Reinforcement:

High tensile textile cords with flexible steel helix wire.

Tube:

Black Nitrile – PVC blend, limited oil resistance, for oil field use.

Working Pressure: Constant Pressure – 10 Bar (150 PSI)

Temperature Range: -22°F (-30°C) to 176°F (+80°C)

Branding: ALFAGOMMA – ITALY T601 10 BAR (150 PSI) OIL FIELD-FRACK TANK HOSE (in blue letters)

Standard Length:

100 feet: 2" through 6" 20 feet: 6"

Nominal Specifications											
Series	ID (in.)	ID (mm)	OD (in.)	OD (mm)	Max Rec. WP (PSI)	Vacuum HG (in.)	Min. Bending Radius (in. @ 68°F)	Weight (lbs./ft.)			
T601AA200	2	51	2.40	61	150	30	10	0.93			
T601AA300	3	76	3.46	88	150	27	15	1.73			
T601AA400	4	102	4.57	116	150	27	20	2.40			
T601AA600	6	152	6.61	168	150	24	30	4.59			

COUPLING SUGGESTIONS

Quick-Acting couplings or combination nipples attached with bands.

★ Kuriyama offers a full line of Quick-Acting couplings, pin lug shank couplings and combination nipples. Refer to current Kuriyama-Couplings[™] and Accessories Catalog for type and pricing.

BECAUSE WE CONTINUALLY EXAMINE WAYS TO IMPROVE OUR PRODUCTS, WE RESERVE THE RIGHT TO ALTER SPECIFICATIONS OR DISCONTINUE PRODUCTS WITHOUT PRIOR NOTICE.



T604AA Flexor – SAE 100 R4 Oil Return Hose



Applications:

Low pressure return lines or suction lines with half the bend radius requirements of SAE J517 100 R4, service with petroleum based hydraulic fluids, water-glycol and water-fire resistant hydraulic fluids, oil, lubricants, crude oil, fuel oils and water.

Cover:

Black CR – oil, fuel, weather, ozone and abrasion-resistant.

Reinforcement:

High tensile textile cords with flexible steel helix wire.

Tube:

Black conductive NBR.

Working Pressure:

Constant Pressure – 17 Bar (250 PSI) 1" 10 Bar (150 PSI) 1 1/2" 20 Bar (300 PSI) 3/4" 14 Bar (200 PSI) 1 1/4" 7 Bar (100 PSI) 2"

Temperature Range:

-40° F (-40° C) to 212° F (+100° C) constant operation Maximum operating temperature: 257° F (+125° C). Air maximum temperature: 175° F (80° C). **Note: Operating temperatures in excess of 212° F**

(+100° C) may materially reduce the life of the hose.

Branding:

ALFAGOMMA – ITALY – T604 (PSI) – SAE 100 R4 – (SIZE) – Date (in white letters)

Standard Length:

100 feet

Nominal Specifications										
Series	ID (in.)	ID (mm)	OD (in.)	OD (mm)	Max Rec. WP (PSI)	Vacuum HG (in.)	Min. Bending Radius (in. @ 68°F)	Weight (lbs./ft.)		
T604AA075	3/4	19	1.14	29	300	30	2 1/4	0.41		
T604AA100	1	25	1.38	35	250	30	3	0.52		
T604AA125	1 1/4	32	1.65	42	200	30	3 3/4	0.61		
T604AA150	1 1/2	38	1.89	48	150	30	4 1/2	0.70		
T604AA200	2	51	2.40	61	100	30	6	0.90		

COUPLING SUGGESTIONS

Crimp-on permanent type or combination nipples with bands.

Note: Hose cover does not need to be removed before attaching couplings.

 \star

Kuriyama offers a full line of Quick-Acting couplings, pin lug shank couplings and combination nipples. Refer to current Kuriyama-Couplings™ and Accessories Catalog for type and pricing.

Petroleum



STE USTE

T605AA 150 PSI Black Petroleum S & D Hose

Applications:

For suction and discharge applications in truck and tank car transfer of gasoline, oil and other petroleum-based products with up to 50% aromatic content.

Cover:

Black CR – abrasion, ozone and hydrocarbon resistant.

Reinforcement:

High tensile textile cords with flexible steel helix wire.

Tube:

Black conductive NBR.

Working Pressure:

Constant Pressure – 10 Bar (150 PSI)

Temperature Range: -22°F (-30°C) to 176°F (+80°C)

Branding:

ALFAGOMMA – ITALY T605 – 10 BAR (150 PSI) PETROLEUM – S & D Ω - SAE 100R4 (in red letters)

Standard Length:

100 feet: 3/4" through 6" 20 feet: 6", 8"

T605 IS NOT RECOMMENDED FOR USE ON A REEL.

Nominal Spe	Nominal Specifications										
Series	ID (in.)	ID (mm)	OD (in.)	OD (mm)	Max Rec. WP (PSI)	Vacuum HG (in.)	Min. Bending Radius (in. @ 68°F)	Weight (Ibs./ft.)			
T605AA075	3/4	19	1.14	29	150	30	3	0.41			
T605AA100	1	25	1.38	35	150	30	4	0.52			
T605AA125	1 1/4	32	1.65	42	150	30	5	0.61			
T605AA150	1 1/2	38	1.89	48	150	30	6	0.71			
T605AA200	2	51	2.40	61	150	30	8	0.91			
T605AA250	2 1/2	63	2.95	75	150	27	10	1.42			
T605AA300	3	76	3.54	90	150	27	12	1.75			
T605AA400	4	102	4.65	118	150	27	16	2.56			
T605AA600	6	152	6.69	170	150	24	24	4.95			
T605AA800	8	203	8.86	225	150	21	32	7.87			

COUPLING SUGGESTIONS

Quick-Acting, combination nipples attached with bands or internally expanded brass couplings with gasket seal attached with ferrules.

★ Kuriyama offers a full line of Quick-Acting couplings, pin lug shank couplings and combination nipples. Refer to current Kuriyama-Couplings[™] and Accessories Catalog for type and pricing.

BECAUSE WE CONTINUALLY EXAMINE WAYS TO IMPROVE OUR PRODUCTS, WE RESERVE THE RIGHT TO ALTER SPECIFICATIONS OR DISCONTINUE PRODUCTS WITHOUT PRIOR NOTICE.

ALFACOMMA®

SOS

6**C**5AA

150 PSI Corrugated Tank Truck Hose





Applications:

For suction and discharge applications in truck and tank car transfer of gasoline, oil and other petroleum-based products with up to 50% aromatic content.

Cover:

Black corrugated CR – abrasion, ozone, and hydrocarbon resistant.

Reinforcement:

High tensile textile cords with flexible steel helix wire.

Tube:

Black Conductive NBR.

Working Pressure: Constant Pressure – 10 Bar (150 PSI)

Temperature Range: -22°F (-30°C) to 176°F (+80°C)

Branding: ALFAGOMMA – ITALY T6C5 10 BAR (150 PSI) PETROLEUM TANK TRUCK (in red letters)

Standard Length: 100 feet: 2" through 4" 20 feet: 6"

Nominal Specifications											
Series	ID (in.)	ID (mm)	OD (in.)	OD (mm)	Max Rec. WP (PSI)	Vacuum HG (in.)	Min. Bending Radius (in. @ 68°F)	Weight (Ibs./ft.)			
6C5AA200	2	51	2.48	63	150	30	4	0.85			
6C5AA300	3	76	3.44	90	150	27	6	1.57			
6C5AA400	4	102	4.57	116	150	27	8	2.21			
6C5AA600	6	152	6.54	166	150	27	12	3.59			

COUPLING SUGGESTIONS

54

Quick-Acting couplings or combination nipples attached with bands.

★ Kuriyama offers a full line of Quick-Acting couplings, pin lug shank couplings and combination nipples. Refer to current Kuriyama-Couplings™ and Accessories Catalog for type and pricing.

BECAUSE WE CONTINUALLY EXAMINE WAYS TO IMPROVE OUR PRODUCTS, WE RESERVE THE RIGHT TO ALTER SPECIFICATIONS OR DISCONTINUE PRODUCTS WITHOUT PRIOR NOTICE.



ALFACOMMN®

Petroleum



EUISTE

T605AH 150 PSI Red Petroleum S & D Hose

Applications:

For suction and discharge applications in truck and tank car transfer of gasoline, oil and other petroleum-based products with up to 50% aromatic content.

Cover:

Red CR – abrasion, ozone and hydrocarbon resistant.

Reinforcement:

High tensile textile cords with flexible steel helix wire.

Tube:

Black conductive NBR.

Working Pressure: Constant Pressure – 10 Bar (150 PSI)

Temperature Range: -22°F (-30°C) to 176°F (+80°C)

Branding:

ALFAGOMMA – ITALY T605 – 10 BAR (150 PSI) PETROLEUM – S & D (in yellow letters)

Standard Length: 100 feet

T605 IS NOT RECOMMENDED FOR USE ON A REEL.

Nominal Specifications										
Series	ID (in.)	ID (mm)	OD (in.)	OD (mm)	Max Rec. WP (PSI)	Vacuum HG (in.)	Min. Bending Radius (in. @ 68°F)	Weight (Ibs./ft.)		
T605AH150	1 1/2	38	1.89	48	150	30	6	0.73		
T605AH200	2	51	2.40	61	150	30	8	0.94		
T605AH300	3	76	3.46	88	150	27	12	1.74		
T605AH400	4	102	4.57	116	150	27	16	2.41		

COUPLING SUGGESTIONS

Quick-Acting, combination nipples attached with bands or internally expanded brass couplings with gasket seal attached with ferrules.

★ Kuriyama offers a full line of Quick-Acting couplings, pin lug shank couplings and combination nipples. Refer to current Kuriyama-Couplings[™] and Accessories Catalog for type and pricing.

BECAUSE WE CONTINUALLY EXAMINE WAYS TO IMPROVE OUR PRODUCTS, WE RESERVE THE RIGHT TO ALTER SPECIFICATIONS OR DISCONTINUE PRODUCTS WITHOUT PRIOR NOTICE.

ALFACOMMA®

S

T606AE

150 PSI Corrugated Petroleum S & D – Arctic Hose





Applications:

For suction and discharge applications in truck and tank car transfer of gasoline, oil and other petroleum-based products with up to 50% aromatic content. Where extreme flexibility is needed in low temperature.

Cover:

Blue corrugated – abrasion, ozone and hydrocarbon resistant.

Reinforcement:

High tensile textile cords with flexible steel helix wire.

Tube:

Black conductive NBR.

Working Pressure: Constant Pressure – 150 PSI

Temperature Range: -65°F (-54°C) to 180°F (+82°C)

Branding: ALFAGOMMA – ITALY T606 – 10 BAR (150 PSI) PETROLEUM – S & D Arctic (in blue letters on yellow layline)

Standard Length: 100 feet

Nominal Specifications											
Series	ID (in.)	ID (mm)	OD (in.)	OD (mm)	Max Rec. WP (PSI)	Vacuum HG (in.)	Min. Bending Radius (in. @ 68°F)	Weight (Ibs./ft.)			
T606AE200	2	51	2.48	63	150	30	3	1.06			
T606AE300	3	76	3.54	90	150	30	4 1/2	1.84			
T606AE400	4	102	4.57	116	150	30	6	2.67			

COUPLING SUGGESTIONS


Quick-Acting, combination nipples attached with bands or internally expanded brass couplings with gasket seal attached with ferrules.

★ Kuriyama offers a full line of Quick-Acting couplings, pin lug shank couplings and combination nipples. Refer to current Kuriyama-Couplings™ and Accessories Catalog for type and pricing.

BECAUSE WE CONTINUALLY EXAMINE WAYS TO IMPROVE OUR PRODUCTS, WE RESERVE THE RIGHT TO ALTER SPECIFICATIONS OR DISCONTINUE PRODUCTS WITHOUT PRIOR NOTICE.



Petroleum



WEI STE

T620AA 300 PSI Black Fuel & Oil S & D Hose

Applications:

Fuel and oil suction and discharge for up to 50% aromatic content. Designed for heavy duty applications.

Cover:

Black conductive CR – abrasion, ozone and hydrocarbon resistant.

Reinforcement:

High tensile textile cords with steel helix wire and static wire.

Tube:

Black conductive NBR.

Working Pressure: Constant Pressure – 20 Bar (300 PSI)

Temperature Range: -22°F (-30°C) to 176°F (+80°C)

Branding: ALFAGOMMA – ITALY T620 – 20 BAR (300 PSI) PETROLEUM – S & D Ω (in red letters)

Standard Length:

100 feet: 2" through 6" 20 feet: 6", 8"

Nominal Specifications											
Series	ID (in.)	ID (mm)	OD (in.)	OD (mm)	Max Rec. WP (PSI)	Vacuum HG (in.)	Min. Bending Radius (in. @ 68°F)	Weight (lbs./ft.)			
T620AA200	2	51	2.48	63	300	30	8	1.10			
T620AA300	3	76	3.54	90	300	27	12	1.77			
T620AA400	4	102	4.57	116	300	27	16	2.43			
T620AA600	6	152	6.69	170	300	24	24	5.60			
T620AA800	8	203	8.86	225	300	21	32	9.24			

COUPLING SUGGESTIONS

Quick-Acting, combination nipples attached with bands or internally expanded brass couplings with gasket seal attached with ferrules.

★ Kuriyama offers a full line of Quick-Acting couplings, pin lug shank couplings and combination nipples. Refer to current Kuriyama-Couplings[™] and Accessories Catalog for type and pricing.

BECAUSE WE CONTINUALLY EXAMINE WAYS TO IMPROVE OUR PRODUCTS, WE RESERVE THE RIGHT TO ALTER SPECIFICATIONS OR DISCONTINUE PRODUCTS WITHOUT PRIOR NOTICE.

ALFACOMMN®

Ser

T629AA

150 PSI Black Biofuel Petroleum S & D Hose





Applications:

For suction and discharge applications in truck and tank car transfer of gasoline, oil and Biofuels – up to E98 and B100* with up to 60% aromatic content at ambient temperature.

Cover:

Black specially-blended neoprene – added resistance against abrasion, ozone and hydrocarbons.

Reinforcement:

High tensile textile cords with steel helix wire.

Tube:

Black conductive synthetic rubber.

Working Pressure: Constant Pressure – 10 Bar (150 PSI)

Temperature Range: -22°F (-30°C) to 176°F (+80°C)

Branding: ALFAGOMMA – ITALY T629 – 10 BAR (150 PSI) BIOFUEL Ω (in green letters)

Standard Length: 100 feet: 3/4" through 4"

\star T629 is not recommended for use on a reel.

*Applies to Biodiesels which meet the ASTM D6751 criteria.

Nominal Specifications											
Series	ID (in.)	ID (mm)	OD (in.)	OD (mm)	Max Rec. WP (PSI)	Vacuum HG (in.)	Min. Bending Radius (in. @ 68°F)	Weight (lbs./ft.)			
T629AA075	3/4	19	1.14	29	150	30	3	0.41			
T629AA100	1	25	1.38	35	150	30	4	0.51			
T629AA150	1 1/2	38	1.89	48	150	30	6	0.71			
T629AA200	2	51	2.40	61	150	30	8	0.91			
T629AA250	2 1/2	63	2.95	75	150	27	10	1.42			
T629AA300	3	76	3.46	88	150	27	12	1.71			
T629AA400	4	102	4.57	116	150	27	16	2.38			

COUPLING SUGGESTIONS

Quick-Acting or combination nipples attached with bands.

★ Kuriyama offers a full line of Quick-Acting couplings, pin lug shank couplings and combination nipples. Refer to current Kuriyama-Couplings[™] and Accessories Catalog for type and pricing.

ALFACOMMA®

Petroleum



WEIU STE

T650AH 150 PSI Oil Discharge Hose

Applications:

Oil discharge hose designed for use on trucks, docks or barges where a soft wall hose is required.

Cover:

Red CR – abrasion, ozone and hydrocarbon resistant.

Reinforcement:

Spiraled high tensile textile cords with embedded static wire.

Tube:

Black conductive NBR.

Working Pressure: Constant Pressure – 10 Bar (150 PSI)

Temperature Range: -22°F (-30°C) to 176°F (+80°C)

Branding: ALFAGOMMA – ITALY T650 10 BAR (150 PSI) – PETROLEUM DELIVERY (in yellow letters)

Standard Length: 100 feet

Nominal Specifications									
Series	ID (in.)	ID (mm)	0D (in.)	OD (mm)	Max Rec. WP (PSI)	Weight (Ibs./ft.)			
T650AH150	1 1/2	38	1.97	50	150	0.77			
T650AH200	2	51	2.40	61	150	0.82			
T650AH300	3	76	3.46	88	150	1.42			
T650AH400	4	102	4.49	114	150	1.92			

COUPLING SUGGESTIONS

Quick-Acting or combination nipples attached with bands.

★ Kuriyama offers a full line of Quick-Acting couplings, pin lug shank couplings and combination nipples. Refer to current Kuriyama-Couplings[™] and Accessories Catalog for type and pricing.

BECAUSE WE CONTINUALLY EXAMINE WAYS TO IMPROVE OUR PRODUCTS, WE RESERVE THE RIGHT TO ALTER SPECIFICATIONS OR DISCONTINUE PRODUCTS WITHOUT PRIOR NOTICE.



USU S

T614AA 150 PSI Hot Tar & Asphalt S & D Hose



Applications:

Hot tar and asphalt suction and discharge service. Cover:

Black CSM – abrasion, ozone and hot tar resistant.

Reinforcement:

High tensile textile cords with steel helix wire.

Tube:

Black NBR - hot tar and asphalt resistant.

Working Pressure: 10 Bar (150 PSI)

Temperature Range: -4°F (-20°C) to 356°F (+180°C)

Branding: ALFAGOMMA - ITALY T614 10 BAR (150 PSI) HOT TAR AND ASPHALT (on red stripe)

KARHCA0217

Standard Length: 100 feet

Nominal Specifications												
Series	ID (in.)	ID (mm)	OD (in.)	OD (mm)	Wall Thickness (mm)	Max Rec. WP (PSI)	Vacuum HG (in.)	Min. Bending Radius (in.)	Weight (Ibs./ft.)			
T614AA200	2	51	2.72	69	9	150	30	10	1.64			
T614AA300	3	76	3.78	96	10	150	27	15	2.69			
T614AA400	4	102	4.80	122	10	150	27	20	3.57			

COUPLING SUGGESTIONS

Permanently attached couplings are suggested for assemblies.

ALFACOMMA®

Petroleum



HEIJ STE

T631AA 300 PSI Hot Tar & Asphalt Applicator Delivery Hose

Applications: Hot tar and asphalt delivery service.

Cover:

Black CR – abrasion, ozone, hydrocarbon and fire resistant.

Reinforcement: High tensile steel wire braids.

Tube:

Black NBR – hot tar and asphalt resistant.

Safety Factor:

10:1

Working Pressure: 20 Bar (300 PSI)

Temperature Range: -22°F (-30°C) to 356°F (+180°C)

Branding: ALFAGOMMA – ITALY T631 20 BAR (300 PSI) HOT TAR AND ASPHALT (embossed)

Standard Length: 100 feet

Nominal	Nominal Specifications										
Series	ID (in.)	ID (mm)	OD (in.)	OD (mm)	Wall Thickness (mm)	Max Rec. WP (PSI)	Min. Bending Radius (in.)	Weight (Ibs./ft.)			
T631AA075	3/4	19	1.26	32	6	300	3	0.50			
T631AA100	1	25	1.50	38	6	300	3	0.77			

COUPLING SUGGESTIONS

Permanently attached couplings are suggested for assemblies.

BECAUSE WE CONTINUALLY EXAMINE WAYS TO IMPROVE OUR PRODUCTS, WE RESERVE THE RIGHT TO ALTER SPECIFICATIONS OR DISCONTINUE PRODUCTS WITHOUT PRIOR NOTICE.



LEUIS!

T631AE 300 PSI Hydrocarbon Drain Hose



Applications:

Drain hose for residue from cleaning storage tanks and refining hydrocarbons.

Cover:

Blue CR – abrasion and hydrocarbon resistant.

Reinforcement: High tensile steel wire braids.

Tube:

Black NBR-hydrocarbon resistant.

Working Pressure: 20Bar (300 PSI)

Temperature Range: -22°F (-30°C) to 356°F (+180°C)

Branding: ALFAGOMMA-HYDROCARBON DRAIN HOSE-300PSI

Standard Length: 100 Feet

Nominal S	Nominal Specifications										
Series	ID (in.)	ID (mm)	OD (in.)	OD (mm)	Wall Thickness (mm)	Max Rec. WP (PSI)	Min. Bending Radius (in.)	Approx. Weight (lbs./ft.)			
T631AE075	3/4	19	1.26	32	6	300	3	0.50			





Material Handling



Service Temperature Range: -40°F (-40°C) to +212°F (+100°C)

Branding:

ALFAGOMMA ITALY 10 bar (150 psi) HEAVY DUTY INDUSTRIAL VACUUM S&D

Features and Advantages:

THE BOOMER"

T704HA Series **CORRIGATED** Industrial Sewer Vacuum Hose

General Applications:

- Material handling suction/discharge.
- Industrial vacuum equipment applications.
- Great hose for dry or wet abrasive materials.
 Popular hose for vacuum truck industry where a rugged and durable hose product is needed.
- Drill cutting suction hose in mobile drilling rigs.

Construction:

- Tube 1/4" thick red gum rubber tube for abrasion-resistance.
- Cover Corrugated black conductive SBR/NR blend cover for abrasion and ozone-resistance.
- Reinforcement High tensile textile fabric with embedded steel helical wire.

Abrasion Resistant Tube – 1/4" gum rubber tube designed for wet or dry applications where severe abrasion is a factor. Provides for long hose service life.

Heavy Duty Construction – Thick tube and cover, high tensile strength fabric and durable steel helix wire designed for high pressure and vacuum application. All sizes rated to full vacuum, and PSI safety factor 3:1 (2"-8") and 2.5:1 (10").

Grounding Wire - Steel wire helps prevent the build-up of static electricity and to help keep material flowing smoothly.[†]

Corrugated Outer Cover - Provides increased hose flexibility.

"Cold-Flex" Materials - Hose remains flexible in sub-zero temperatures.

Cuffed Ends Available - Available with soft cuffed ends for easy installation and clamping.

Nominal	Nominal Specifications												
Series	ID (in.)	ID (mm)	OD (in.)	OD (mm)	Max Rec. WP (PSI)	Vacuum HG (in.)	Min. Bend Radius (in. @ 68°F)	Standard Length Coils (ft.)	Weight (lbs./ft.)				
T704HA200	2	51	2.87	69	150	30	6	100	1.41				
T704HA300	3	76	3.69	96	150	30	9	100	2.40				
T704HA400	4	102	5.03	122	150	30	12	100	3.39				
T704HA500	5	127	6.22	149	150	30	15	100	4.31				
T704HA600	6	152	7.04	174	150	30	24	100/50	5.13				
T704HA800	8	203	9.00	227	150	30	32	100/50/35	9.26				
T704HA1000	10	254	11.22	283	150	30	40	35	13.82				

+ Caution: This product is desgined to help dissipate static electricity when the netal wire is properly connected to ground, through the fitting or other means.

COUPLING SUGGESTIONS

Quick-Acting, pin lug, short shank couplings or combination nipples attached with single bolt, double bolt, wire or band type clamps.

Kuriyama offers a full line of Quick-Acting couplings, pin lug shank couplings and combination nipples. Refer to current Kuriyama-Couplings™ and Accessories Catalog for type and pricing.

BECAUSE WE CONTINUALLY EXAMINE WAYS TO IMPROVE OUR PRODUCTS, WE RESERVE THE RIGHT TO ALTER SPECIFICATIONS OR DISCONTINUE PRODUCTS WITHOUT PRIOR NOTICE.



Material Handling

ALFAGOMMA®

LT753AA 150 PSI 2-Ply Abrasive Material Blast Hose



Applications:

Designed to convey abrasives, sand and shot blast material.

Cover:

Black conductive SBR/NR blend – abrasion and ozone resistant – pin pricked.

Reinforcement:

High tensile textile cords – 2-ply construction.

Tube:

Black static conducting NR – offering excellent abrasion resistance.

Working Pressure: Constant Pressure – 10 Bar (150 PSI)

Temperature Range: -22°F (-30°C) to 176°F (+80°C)

Branding: ALFAGOMMA – ITALY T750 ABRASIVE MATERIAL BLAST – 10 BAR (150 PSI) Ω (in white letters)

Standard Length: 50 or 100 feet

Nominal Spe	Nominal Specifications										
Series	ID (in.)	ID (mm)	OD (in.)	OD (mm)	Tube Thickness (mm)	Max Rec. WP (PSI)	Weight (Ibs./ft.)				
LT753AA050	1/2	13	1.06	27	0.212	150	0.34				
LT753AA125	1 1/4	32	1.89	48	0.240	150	0.77				

NOTE: Tolerances according to RMA Class 311-A

Blasting Data Guide

Premature hose wear can be prevented if the proper nozzle size is used for the corresponding hose ID size. (See chart below)

Blasting Data Guide										
Series	UB8	UB7	UB6	UB5	UB4					
NOZZLE SIZE	1/2	7/16	3/8	5/16	1/4					
CFM @ 100 PSI	350	260	200	150	90					
AIR HOSE	2	1 1/2	1 1/2	1 1/4	1 1/4					
S.B. HOSE SIZE	1 1/2	1 1/2	1 1/4	1 1/4	1					
MAT. LB/HR	2250	1750	1260	900	540					



Material Handling



Applications:

Designed to convey abrasives, sand and shot blast material.

Cover:

Black or green, conductive SBR/NR blend – abrasion and ozone resistant – pin pricked.

Reinforcement:

High tensile textile cords – 4-ply construction.

Tube:

Black static conducting natural rubber – offering excellent abrasion resistance.

T750AA / T750AG

150 PSI 4-Ply Abrasive Material Blast Hose

T750AA Black Cover

T750AG Green Cover

Working Pressure: Constant Pressure – 10 Bar (150 PSI)

Temperature Range: -22°F (-30°C) to 176°F (+80°C)

Branding: ALFAGOMMA – ITALY T750 ABRASIVE MATERIAL BLAST – 10 BAR (150 PSI) Ω (in white letters)

Standard Length: 50 or 100 feet

Nominal Spe	Nominal Specifications										
Series	ID (in.)	ID (mm)	OD (in.)	OD (mm)	Tube Thickness (mm)	Max Rec. WP (PSI)	Weight (Ibs./ft.)				
T750AA/AG075	3/4	19	1.50	38	0.236	150	0.68				
T750AA/AG100	1	25	1.89	48	0.283	150	1.04				
T750AA/AG125	1 1/4	32	2.17	55	0.283	150	1.23				
T750AA/AG150	1 1/2	38	2.36	60	0.260	150	1.40				
T750AA200	2	51	2.87	73	0.260	150	1.77				

NOTE: Tolerances according to RMA Class 311-A

HOSE ID (in.)	HOSE ENDS	NOZZLE HOLDERS	THREADED FEMALE ADAPTER	GASKETS
3/4	Q-1AL, Q-1BR, Q-1PI	NH-1AL, NH-1BR	-	SBG
1	Q-2AL, Q-2BR, Q-2PI	NH-2AL, NH-2BR	-	SBG
1 1/4	Q-3AL, Q-3BR, Q-3PI	NH-3AL, NH-3BR	SB-1AL, SB-1BR	SBG
1 1/2	Q-4AL, Q-4BR, Q-4PI	NH-4AL, NH-4BR	SB-2AL, SB-2BR	SBG

COUPLING SUGGESTIONS

Sandblast couplings and nozzle holders attached with screws. See next column for coupling part numbers.

★ Kuriyama offers a full line of sandblast couplings. Refer to current Kuriyama-Couplings™ and Accessories Catalog.

BECAUSE WE CONTINUALLY EXAMINE WAYS TO IMPROVE OUR PRODUCTS, WE RESERVE THE RIGHT TO ALTER SPECIFICATIONS OR DISCONTINUE PRODUCTS WITHOUT PRIOR NOTICE.



Material Handling

ALFAGOMMA®

T720AA Bulk Material S & D Hose



Applications:

Suction and discharge of wet or dry abrasive materials. Designed for grains and dry cement.

Cover:

Black conductive SBR/NR blend – abrasion and ozone resistant.

Reinforcement:

Spiraled high tensile textile cords with flexible steel helix wire.

Tube:

3/16" black conductive NR – abrasion resistant.

Working Pressure:

Constant Pressure – 10 Bar (150 PSI) for 2", 3", 4" 5 Bar (75 PSI) for 5", 6", 8"

Temperature Range:

-22°F (-30°C) to 176°F (+80°C)

Branding:

ALFAGOMMA – ITALY T720 – BULK MATERIAL – S & D (in white letters)

Standard Length:

100 feet: 2" through 4" 20 feet: 5", 6" and 8" 50 feet: 4", 5" and 6"

Nominal Spe	Nominal Specifications										
Series	ID (in.)	ID (mm)	OD (in.)	OD (mm)	Max Rec. WP (PSI)	Vacuum HG (in.)	Min. Bending Radius (in. @ 68°F)	Weight (lbs./ft.)			
T720AA200	2	51	2.56	65	150	30	6	0.97			
T720AA300	3	76	3.54	90	150	27	9	1.54			
T720AA400	4	102	4.57	116	150	27	12	2.15			
T720AA500	5	127	5.63	143	75	24	20	3.20			
T720AA600	6	152	6.61	168	75	24	24	4.01			
T720AA800	8	203	8.70	221	75	21	32	6.05			

COUPLING SUGGESTIONS

Quick-Acting, pin lug, short shank couplings or combination nipples attached with single bolt, double bolt, wire or band type clamps.


★ Kuriyama offers a full line of Quick-Acting couplings, pin lug shank couplings and combination nipples. Refer to current Kuriyama-Couplings[™] and Accessories Catalog for type and pricing.

BECAUSE WE CONTINUALLY EXAMINE WAYS TO IMPROVE OUR PRODUCTS, WE RESERVE THE RIGHT TO ALTER SPECIFICATIONS OR DISCONTINUE PRODUCTS WITHOUT PRIOR NOTICE.





Material Handling



T740AA

1275 PSI High Performance Steel - Reinforced Concrete Pumping Hose

Applications:

Steel-reinforced concrete pumping hose – Special easyhandling construction for concrete placement at casting site.

Cover:

Black conductive SBR/NR blend – abrasion and ozone resistant.

Reinforcement:

High tensile steel cords.

Tube:

Black conductive NR - abrasion resistant.

Working Pressure:

Working Pressure - 85 Bar (1275 PSI)

Temperature Range: -22°F (-30°C) to 176°F (+80°C)

Branding:

ALFAGOMMA – ITALY T740 85 BAR (1275 PSI) W. P. HEAVY DUTY CONCRETE PUMPING (in white letters)

Standard Length:

100 feet 2" through 4" 50 feet 2" through 5"

Nominal	Nominal Specifications										
Series	ID (in.)	ID (mm)	OD (in.)	OD (mm)	Wall Thickness (mm)	Max Rec. WP (PSI)	Min. Bending Radius (in.)	Weight (Ibs./ft.)			
T740AA200	2	51	2.72	69	9	1275	10	1.44			
T740AA250	2 1/2	63	3.35	85	11	1275	10 1/2	2.25			
T740AA300	3	76	3.94	100	12	1275	15	3.06			
T740AA400	4	102	5.04	128	13	1275	20	4.72			
T740AA500	5	127	6.10	155	14	1275	25	6.95			

COUPLING SUGGESTIONS

Tubular steel full flow male permanently swaged or internally expanded with ferrule to provide maximum hose coupling compatibility.

BECAUSE WE CONTINUALLY EXAMINE WAYS TO IMPROVE OUR PRODUCTS, WE RESERVE THE RIGHT TO ALTER SPECIFICATIONS OR DISCONTINUE PRODUCTS WITHOUT PRIOR NOTICE.



Material Handling

ALFAGOMMA®

T757AA / T737AA

600 PSI Plaster & Concrete Hose (Series T737AA for 3" ID)



Applications:

Designed for pumping plaster, grout, and wet cement to placement sites.

Cover:

Black conductive SBR/NR – abrasion and ozone resistant.

Reinforcement:

High tensile textile cords.

Tube:

Black conductive NR - abrasion resistant.

Working Pressure: Constant Pressure – 40 Bar (600 PSI)

Temperature Range: -22°F (-30°C) to 176°F (+80°C)

Branding: ALFAGOMMA – ITALY T757 – 40 BAR (600 PSI) PLASTER & CONCRETE (in white letters) and ALFAGOMMA – ITALY T737 – 40 BAR (600 PSI) PLASTER & CONCRETE (in white letters)

Standard Length: 100 feet

Nominal Spe	Nominal Specifications										
Series	ID (in.)	ID (mm)	OD (in.)	OD (mm)	Max Rec. WP (PSI)	Weight (Ibs./ft.)					
T757AA150	1 1/2	38	2.13	54	600	0.82					
T757AA200	2	51	2.64	67	600	1.09					
T737AA300	3	76	4.09	104	600	2.96					

COUPLING SUGGESTIONS

Tubular steel full flow male permanently swaged or internally expanded with ferrule to provide maximum hose coupling compatibility.



Material Handling



Applications:

Designed for pumping plaster, grout, wet cement to construction placement sites at rated pressures.

Cover: Black SBR/NR. Blue SBR/EPDM.

Reinforcement: Spiraled high tensile textile cords.

Tube:

Black conductive NR - abrasion-resistant.

T758AA / T758AE

800 PSI Plaster, Grout & Concrete Hose

T758AA Black Cover

T758AE Blue Cover

Working Pressure: Constant Pressure – 55 Bar (800 PSI)

Temperature Range: -22°F (-30°C) to 176°F (+80°C)

Branding: ALFAGOMMA – ITALY T758 – 55 BAR (800 PSI) PLASTER & CONCRETE (in white letters)

Standard Length: 100 feet

Nominal Specifications										
Series	ID (in.)	ID (mm)	OD (in.)	OD (mm)	Max Rec. WP (PSI)	Weight (Ibs./ft.)				
T758AA/AE100	1	25	1.57	40	800	0.60				
T758AA/AE125	1 1/4	32	1.93	49	800	0.85				
T758AA/AE150	1 1/2	38	2.28	58	800	1.15				
T758AA/AE200	2	51	2.80	71	800	1.49				

COUPLING SUGGESTIONS

Tubular steel full flow male permanently swaged or internally expanded with ferrule to provide maximum hose coupling compatibility.

BECAUSE WE CONTINUALLY EXAMINE WAYS TO IMPROVE OUR PRODUCTS, WE RESERVE THE RIGHT TO ALTER SPECIFICATIONS OR DISCONTINUE PRODUCTS WITHOUT PRIOR NOTICE.



Material Handling

ALFAGOMMA®





Applications:

Discharge of dry powders under low pressure, such as dry cement, grains and animal feed transfer.

Cover:

Black conductive SBR/NR blend – abrasion and ozone resistant.

Reinforcement:

Spiraled high tensile textile cords.

Tube:

3/16" black static conducting NR – compounded to resist cutting by abrasive materials.

Working Pressure: Constant Pressure – 5 Bar (75 PSI)

Temperature Range: -22°F (-30°C) to 176°F (+80°C)

Branding: ALFAGOMMA – ITALY T760 5 BAR (75 PSI) BULK MATERIAL DELIVERY (in white letters)

Standard Length: 100 feet

Nominal Specifications										
Series	ID (in.)	ID (mm)	OD (in.)	OD (mm)	Max Rec. WP (PSI)	Weight (Ibs./ft.)				
T760AA400	4	102	4.53	115	75	1.58				
T760AA450	4 1/2	115	5.00	127	75	1.85				
T760AA500	5	127	5.47	139	75	2.05				
T760AA600	6	152	6.61	168	75	2.30				

Excessive bending during operation may cause premature wear.

COUPLING SUGGESTIONS

Quick-Acting, pin lug, short shank couplings or combination nipples attached with single bolt, double bolt, wire or band type clamps.

★ Kuriyama offers a full line of Quick-Acting couplings, pin lug shank couplings and combination nipples. Refer to current Kuriyama-Couplings™ and Accessories Catalog for type and pricing.

BECAUSE WE CONTINUALLY EXAMINE WAYS TO IMPROVE OUR PRODUCTS, WE RESERVE THE RIGHT TO ALTER SPECIFICATIONS OR DISCONTINUE PRODUCTS WITHOUT PRIOR NOTICE.

70



Material Handling



T763AA

75 PSI Heavy Weight Dry Powder Delivery Hose

Applications:

Discharge of dry powders under low pressure. Pneumatic transfer of dry materials and abrasive slurries.

Cover:

Black conductive SBR/NR blend – abrasion and ozone resistant.

Reinforcement:

Spiraled high tensile textile cords.

Tube:

1/4" black static conducting NR – compounded to resist cutting by abrasive materials.

Working Pressure: Constant Pressure – 5 Bar (75 PSI)

Temperature Range: -22°F (-30°C) to 176°F (+80°C)

Branding: ALFAGOMMA – ITALY T763 5 BAR (75 PSI) BULK MATERIAL DELIVERY (in green letters)

Standard Length: 100 feet

Nominal Specifications									
Series	ID (in.)	ID (mm)	OD (in.)	OD (mm)	Max Rec. WP (PSI)	Weight (Ibs./ft.)			
T763AA400	4	102	4.72	120	75	2.14			
T763AA450	4 1/2	115	5.24	133	75	2.30			
T763AA500	5	127	5.71	145	75	2.60			

Excessive bending during operation may cause premature wear.

COUPLING SUGGESTIONS

Quick-Acting, pin lug, short shank couplings or combination nipples attached with single bolt, double bolt, wire or band type clamps.

★ Kuriyama offers a full line of Quick-Acting couplings, pin lug shank couplings and combination nipples. Refer to current Kuriyama-Couplings[™] and Accessories Catalog for type and pricing.

BECAUSE WE CONTINUALLY EXAMINE WAYS TO IMPROVE OUR PRODUCTS, WE RESERVE THE RIGHT TO ALTER SPECIFICATIONS OR DISCONTINUE PRODUCTS WITHOUT PRIOR NOTICE.



Material Handling

ALFAGOMMA®

HWT763AA

75 PSI Heavy Duty Dry Powder Delivery Hose 3/8" Tube



Applications:

Discharge of dry powders under low pressure. Pneumatic transfer of dry materials and abrasive slurries.

Cover:

Black conductive SBR/NR blend – abrasion and ozone resistant.

Reinforcement:

Spiraled high tensile textile cords.

Tube:

3/8" black static conducting NR – compounded to resist cutting by abrasive materials.

Working Pressure: Constant Pressure – 5 Bar (75 PSI)

Temperature Range: -22°F (-30°C) to 176°F (+80°C)

Branding: ALFAGOMMA – ITALY T763 5 BAR (75 PSI) HEAVY DUTY BULK MATERIAL DELIVERY (in green letters)

Standard Length: 100 feet

Nominal Specifications										
Series	ID (in.)	ID (mm)	OD (in.)	OD (mm)	Max Rec. WP (PSI)	Weight (Ibs./ft.)				
HWT763AA400	4	102	4.96	126	75	2.56				

Excessive bending during operation may cause premature wear.

COUPLING SUGGESTIONS

Quick-Acting, pin lug, short shank couplings or combination nipples attached with single bolt, double bolt, wire or band type clamps.

Kuriyama offers a full line of Quick-Acting couplings, pin lug shank couplings and combination nipples. Refer to current Kuriyama-Couplings™ and Accessories Catalog for type and pricing.

BECAUSE WE CONTINUALLY EXAMINE WAYS TO IMPROVE OUR PRODUCTS, WE RESERVE THE RIGHT TO ALTER SPECIFICATIONS OR DISCONTINUE PRODUCTS WITHOUT PRIOR NOTICE.





ALFAGOMMA®

Material Handling



T766AA 150 PSI Heavy Duty Dry Powder Delivery Hose

Applications:

Discharge of dry powders in heavy duty applications, such as dry cement, grains and animal feed transfer.

Cover:

Black conductive SBR/NR blend – abrasion and ozone resistant.

Reinforcement:

Spiraled high tensile textile cords.

Tube:

1/4" black static conducting NR – compounded to resist cutting by abrasive materials.

Working Pressure: Constant Pressure – 10 Bar (150 PSI)

Temperature Range: -22°F (-30°C) to 176°F (+80°C)

Branding:

ALFAGOMMA – ITALY T766 10 Bar (150 PSI) BULK MATERIAL DELIVERY (in white letters)

Standard Length: 100 feet

Nominal Spe	cifications					
Series	ID (in.)	ID (mm)	OD (in.)	OD (mm)	Max Rec. WP (PSI)	Weight (Ibs./ft.)
T766AA400	4	102	4.65	118	150	1.96

★ Excessive bending during operation may cause premature wear.

COUPLING SUGGESTIONS

Quick-Acting, pin lug, short shank couplings or combination nipples attached with single bolt, double bolt, wire or band type clamps.

★ Kuriyama offers a full line of Quick-Acting couplings, pin lug shank couplings and combination nipples. Refer to current Kuriyama-Couplings[™] and Accessories Catalog for type and pricing.

BECAUSE WE CONTINUALLY EXAMINE WAYS TO IMPROVE OUR PRODUCTS, WE RESERVE THE RIGHT TO ALTER SPECIFICATIONS OR DISCONTINUE PRODUCTS WITHOUT PRIOR NOTICE.

Specialty Hoses

ALFACOMMA®

Ser

T146AK

1000 PSI Braided MSHA Mine Spray Hose



Applications:

Underground mine water spray for dust control. Also usable on continuous mining machinery.

Cover:

Yellow SBR/NBR blend – abrasion, ozone, hydrocarbon and fire resistant – pin pricked.

Reinforcement:

High tensile steel wire braids.

Tube:

Black Extruded SBR/NBR blend – oil mist resistant.

Working Pressure: Constant Pressure – 70 BAR (1000 PSI)

Temperature Range: -22°F (-30°C) to 200°F (+90°C)

Branding: ALFAGOMMA – ITALY – 70 BAR (1000 PSI) MINE SPRAY MSHA IC – 152/6 (embossed)

Standard Length: 50 or 100 feet

Nominal S	Specifica	tions					
Series	ID (in.)	ID (mm)	OD (in.)	OD (mm)	Max Rec. WP (PSI)	Min. Bending Radius (in. @ 68°F)	Weight (Ibs./ft.)
T146AK075	3/4	19	1.10	28	1000	3 3/4	0.45
T146AK100	1	25	1.34	34	1000	5	0.58
T146AK125	1 1/4	32	1.61	41	1000	6 1/4	0.75
T146AK150	1 1/2	38	1.93	49	1000	7 1/2	1.08
T146AK200	2	51	2.48	63	1000	10	1.47

COUPLING SUGGESTIONS

Permanently attached crimped hydraulic couplings.

BECAUSE WE CONTINUALLY EXAMINE WAYS TO IMPROVE OUR PRODUCTS, WE RESERVE THE RIGHT TO ALTER SPECIFICATIONS OR DISCONTINUE PRODUCTS WITHOUT PRIOR NOTICE.



ALFACOMMA®

Specialty Hoses



T957LL 300 PSI Furnace Door Coolant Hose

Applications:

To convey cooling water to furnace doors in steel mills, glass plants, foundries, or where the hose is subjected to high temperatures and splashes of white-hot molten metals or glass.

Cover:

Beige EPDM – heat resistant, non-conductive resincoated dust-free fiberglass cover.

Reinforcement:

High tensile textile cords.

Tube:

White EPDM.

Working Pressure:

Constant Pressure - 20 BAR (300 PSI)

Temperature Range: Tube: -40°F (-40°C) to 248°F (+120°C) Cover: -40°F (-40°C) to 1000°F (up to +540°C)

Standard Length: 100 feet

Nominal Spe	cifications					
Series	ID (in.)	ID (mm)	OD (in.)	OD (mm)	Max Rec. WP (PSI)	Weight (Ibs./ft.)
T957LL050	1/2	13	0.98	25	300	0.30
T957LL075	3/4	19	1.22	31	300	0.46
T957LL100	1	25	1.46	37	300	0.56
T957LL125	1 1/4	32	1.81	46	300	0.82
T957LL150	1 1/2	38	2.13	54	300	0.98
T957LL200	2	51	2.64	67	300	1.26
T957LL250	2 1/2	63	3.19	81	300	1.55
T957LL300	3	76	3.78	96	300	2.15

★ Special order, minimums required. Contact your nearest KOA warehouse location for more information.

BECAUSE WE CONTINUALLY EXAMINE WAYS TO IMPROVE OUR PRODUCTS, WE RESERVE THE RIGHT TO ALTER SPECIFICATIONS OR DISCONTINUE PRODUCTS WITHOUT PRIOR NOTICE.

Care, Maintenance & Storage ALFAGOMME®

(Reprinted from RMA Hose Handbook 1 P-2 - Fourth Edition)

Hose has a limited life and the user must be alert to signs of impending failure, particularly when the conditions of service include high working pressures and/or the conveyance or containment of hazardous materials,

GENERAL CARE AND MAINTENANCE OF HOSE

Hose should not be subjected to any form of abuse in service. It should be handled with reasonable care. Hoses should not be dragged over sharp or abrasive surfaces unless specifically designed for such service. Care should be taken to protect hose from severe end loads for which the hose or hose assembly were not designed. Hose should be used at or below its rated working pressure; any changes in pressure should be made gradually so as to not subject the hose to excessive surge pressures. Hose should not be kinked or be run over by equipment. In handling large size hose, dollies should be used whenever possible; slings or handling rigs, properly placed, should be used to support heavy hose used in oil suction and discharge service.

STORAGE

Rubber hose products in storage can be affected adversely by temperature, humidity, ozone, sunlight, oils, solvents, corrosive liquids and fumes, insects, rodents and radioactive materials.

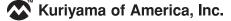
The appropriate method for storing hose depends to a great extent on its size (diameter and length), the quantity to be stored, and the way in which it is packaged. Hose should not be piled or stacked to such an extent that the weight of the stack creates distortions on the lengths stored at the bottom. Since hose products vary considerably in size, weight, and length, it is not practical to establish definite recommendations on this point. Hose having a very light wall will not support as much load as could a hose having a heavier wall or hose having a wire reinforcement. Hose which is shipped in coils or bales should be stored so that the coils are in a horizontal plane. Whenever feasible, rubber hose products should be stored in their original shipping containers, especially when such containers are wooden crates or cardboard cartons which provide some protection against the deteriorating effects of oils, solvents, and corrosive liquids; shipping containers also afford some protection against ozone and sunlight.

Certain rodents and insects will damage rubber hose products, and adequate protection from them should be provided.

The ideal temperature for the storage of rubber products ranges from 50° to 70°F (10-20°C) with a maximum limit of 100°F (38°C). If stored below 32°F (0°C), some rubber products become stiff and would require warming before being placed in service. Rubber products should not be stored near sources of heat, such as radiators, base heaters, etc., nor should they be stored under conditions of high or low humidity.

To avoid the adverse effects of high ozone concentration, rubber hose products should not be stored near electrical equipment that may generate ozone or be stored for any lengthy period in geographical areas of known high ozone concentration. Exposure to direct or reflected sunlight – even through windows – should also be avoided. Uncovered hose should not be stored under fluorescent or mercury lamps which generate light waves harmful to rubber.

Storage areas should be relatively cool and dark, and free of dampness and mildew. Items should be stored on a first-in, first-out basis, since even under the best conditions, an unusually long shelf life could deteriorate certain rubber products.



ALFACOMME

Technical Data

Flexibility & Bend Radius

Flexibility and minimum bend radius are important factors in hose design and selection if it is known that the hose will be subjected to sharp curvatures in normal use. When bent at too sharp an angle, hose may kink or flatten in the cross-section. The reinforcement may also be unduly stressed or distorted and the hose life thereby shortened.

Adequate flexibility means the hose should be able to conform to the smallest anticipated bend radius without over stress. The minimum bend radius is generally specified for each hose in this catalog. This is the radius to which the hose can be bent in service without damage or appreciably shortening its life. The radius is measured to the inside of the curvature.

Formula to determine minimum hose length given bend radius and degree of bend required:

$$\mathbf{L} = \frac{\mathbf{A}}{\mathbf{360}^{\circ}} \times \mathbf{2\pi} \, \mathbf{B}$$

Where:

L = Minimum length of hose to make bend (Bend must be made equally along this portion of hose length).

A = Angle of bend

B = Given bend radius of hose

$$\pi = 3.14$$

Example: To make a 60° bend at the hoses's rated minimum bend radius of 15 cm:

$$\mathbf{L} = \frac{\mathbf{60}}{\mathbf{360}^{\circ}} \times \mathbf{2} \times \mathbf{3.14} \times \mathbf{15} \cong \mathbf{16} \text{ cm}$$

Thus, the bend must be made over approximately 16 cm of hose length. The bend radius used must be equal to or greater than the rated minimum bend radius. Bending the hose to a smaller bend radius than minimum may kink the hose and the result in damage and early failure.

Oil Resistance

The definition of Oil Resistance is currently related to Tensile Retention % and Volume Swell % of the tested material after immersion in ASTM No. 3 Oil and in ASTM Fuel B for 70 hours at 100°C (212°F). The hose industry is currently classifying the materials as follows:

Material C	lassification	Tensile Retention	Volume Swell				
Maximum	ASTM No. 3 Oil	80% Min.	25% Max.				
Oil Resistance	ASTM Fuel B	50% Min.	35% Max.				
Medium	ASTM No. 3 Oil	40% Min.	100% Max.				
Oil Resistance	ASTM Fuel B	35% Min.	60% Max.				
None	ASTM No. 3 Oil	Less Than 40%					
Oil Resistance	ASTM Fuel B	Less Than 35%					

Safety Features

Air hose - 4:1 Safety factor. Burst vs Working pressure

Water hose – 3:1 Safety factor. Burst vs Working pressure

Steam hose – 10:1 Safety factor. Burst vs Working pressure

Chemical Guide

The Chemical Guides in this section are offered as a general indication of the compatibility of the various materials used in ALFAGOMMA[®] hose with the chemicals and fluids listed. The basis for the ratings in this guide include actual service experience, the advice of various polymer suppliers, and the considered opinion of our rubber chemists. When in doubt, a sample of the compound should always be tested with the particular chemical it is to handle. Some of the variables that come into play in the resistance of a compound to chemical attack are:

1. Temperature of the Material Transmitted:

Higher temperatures increase the effect of chemicals on rubber compounds. The increase varies with the polymer and the chemical. A compound quite suitable at room temperature might fail very quickly at higher temperatures.

2. Service Conditions:

A rubber compound usually swells when exposed to a chemical. With a given percent of swell, the hose tube may function satisfactorily if the hose is in a static condition, but fail quickly if the hose is subject to flexing.

3. The Grade or Blend of the Rubber Compound:

Basic rubber polymers are sometimes mixed or blended together to enhance a particular property for a specific service. The reaction to a particular chemical blend of polymers may, therefore, be somewhat different from the reaction to the single ones. When in doubt, a sample of the compound should always be tested with the particular chemical it is to handle.

4. Alfagomma[®] hoses are produced using silicone free release agents.

KEY TO GENERAL CHEMICAL RESISTANCE CHART

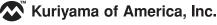
Note: All data based on 20°C (68°F) unless otherwise noted.

Blank = No Data	G	= Good	C = Cor	nditional X	= Unsatisfactory
E = Excellent	F	= Fair	I = Insu	ufficient Data	

÷.

GENERAL CHEMICAL RESISTANCE OF ALFAGOMMA® HOSE COMPOUNDS

ASTM Designation D1418-93	Common Name	Composition	General Properties
CIIR	Chlorobutyl	Chloro-Isobutene-Isoprene	Excellent resistance to high heat steam. Very good weathering resistance, low permeability to air. Good physical properties. Poor resistance to petroleum-based fluids.
CR	Neoprene	Chloroprene	Excellent weathering resistance. Flame retarding. Good oil resistance. Good physical properties.
CSM	Hypalon®	Chloro-sulfonated polyethylene	Excellent ozone, weathering and acid resistance. Good abrasion and heat resistance. Can be compounded for good oil resistance.
EPDM	EPM or EPDM	Ethylene-propylene-diene-terpolymer	Good general purpose polymer. Excellent heat, ozone and weather resistance. Not oil resistant.
NBR	BUNA-N or Nitrile	Nitrile-Butadiene	Excellent oil resistance. Good physical properties.
NR	Natural	Isoprene Rubber (Natural)	Excellent physical properties, including abrasion resistance. Not oil resistant.
SBR	SBR	Styrene-Butadiene Rubber	Good physical properties, including abrasion resistance. Not oil resistant.
UHMWPE	UHMWPE	Ultra-High Molecular Weight Polyethylene	Excellent resistance to a majority of existing chemicals. Meets FDA requirements for food and beverages.
XLPE	Cross Linked Polyethylene	Cross Linked Polyethylene	Excellent resistance to most solvents, oils and chemicals. Do not confuse with chemical properties of standard polyethylene.
	Synthetic Rubber	Synthetic Rubber	Black conductive synthetic rubber, excellent resistance to Biofuel based fluids.



Key to General Chemical Resistance Chart [all data based on 20°C (68°F) unless noted]:

E – Excellent; G – Good; F – Fair; C – Conditional; I – Insufficient Data; X – Not Recommended; Blank – No Data

	С	0	MP	οι	JN	D						С	0	ИP	οι	JN	D				
Chemical or Material Conveyed	CIIR	CR	CSM	EPDM	NBR	NR	SBR	XLPE	UHMWPE	T629AA	Chemical or Material Conveyed	CIIR	CR	CSM	EPDM	NBR	NR	SBR	XLPE	UHMWPE	T629AA
ACETALDEHYDE	Ε	C	F	Ε	Х	F	Х	Ε	Ε	Х	ANETHOLE	Х	Х	Х	χ	Х	Х				Х
ACETIC ACID, GLACIAL	G	F	C	G	Х	С	Х	Ε	E	Х	ANILINE	E	Х	С	С	Х	Х	Х	Ε	Ε	Х
ACETIC ACID, 10%	G	Ε	Ε	Ε	Ε	G	F	Ε	Ε	Ε	ANILINE DYES	G	C	G	С	Х	С	G	Ε	Ε	Х
ACETIC ACID, 50%	G	F	Ε	Ε	F	Х	F	Ε	Ε	F	ANILINE OIL	G	Х	С	С	Х	Х	χ	Ε	Ε	Х
ACETIC ANHYDRIDE	С	G	Ε	G	Х	F	Х	Ε	Ε	Х	ANIMAL FATS	C	C	F	С	Ε	Х	Х	Ε	Е	Е
ACETIC OXIDE (Acetic anhydride)	G	G	Ε	G	Х	F	Х	Ε	Ε	Х	ANTIMONY PENTACHLORIDE		С	Х	С	Х	Х		Ε	Е	Х
ACETONE	Ε	C	Х	Ε	Х	С	С	Ε	Ε	Х	AQUA REGIA	С	Х	С	С	Х	Х	Х	Х	Х	Х
ACETONE CYANOHYDRIN	Ε	G	F	Ε	Х	F				Х	ARGON	G	G	Х	Е	Ε	Х	С			Е
ACETONITRILE	Ε	Ε	G	Ε	Х	G				Х	ARSENIC ACID	Ε	Ε	Е	Е	Е	Е	Е	Ε	Ε	Е
ACETOPHENONE	G	Х	Х	Ε	Х	С	Х	Ε	Ε	Х	ASPHALT	Х	С	F	χ	С	Х	χ	Ε	Ε	С
ACETYL ACETONE	Ε	Х	Х	Ε	Х	Х	Х			Х	ASTM FUEL A	Х	С	С	χ	Ε	Х	χ			Е
ACETYL CHLORIDE	Х	Х	С	Х	Х	χ	Х			Х	ASTM FUEL B	Х	Х	Х	χ	С	Х	χ			С
ACETYL OXIDE (Acetic anhydride)	G	G	Ε	G	Х	F		Ε	E	Х	ASTM FUEL C	X	Х	Х	χ	С	Х	χ			С
ACETYLENE	E	E	С	Ε	Ε	С	F	E	E	Ε	ASTM OIL NO.1	Х	Ε	С	χ	Ε	Х	χ	Ε	Ε	Е
ACETYLENE DICHLORIDE	F	Х	Х	C	Х	Х	Х			Х	ASTM OIL NO.2	Х	С	Х	χ	Ε	Х	χ	Ε	Е	Е
ACETYLENE TERACHLORIDE	Х	C	Х	С	Х	Х				Х	ASTM OIL NO.3	Х	С	С	Х	Ε	Х	χ	Е	Е	E
ACROLEIN	Ε	G	G	Ε	F	G	F			F	ASTM OIL NO.4	Х	Х	Х	χ	С	Х	χ			С
ACRYLONITRILE	Х	Х	С	Ε	Х	С	F	Ε	E	Х	AUTOMATIC TRASMISSION FLUID	X	С	С	χ	Ε	Х	χ			E
ACRYLIC ACID		Х	G	Х	Х	Х				Х	BANANA OIL	C	Х	С	С	χ	Х				Х
ADIPIC ACID	Х	E	G	С	Е	Е		E	E	Е	BARIUM CHLORIDE	E	Ε	Ε	Ε	Ε	Е	Е	Е	Е	Е
AIR, +300°F	G	G	G	G	G	Х	Х			G	BARIUM HYDROXIDE	E	Ε	Ε	Ε	Ε	Е	Е	Е	Е	Е
ALK-TRI	Х	Х	Х	Х	Х	Х				Х	BARIUM SULPHIDE	E	Ε	Ε	Ε	Ε	Е	G	Е	Е	Е
ALLYL ALCOHOL	E	Е	E	Е	Е	Е		E	E	Е	BEER	E	Ε	Ε	Е	Ε	Е	Е	Е	Е	Е
ALLYL BROMIDE	Х	Х	Х	Х	Х	Х				Х	BEET SUGAR LIQUORS	E	С	Е	Е	Ε	Е	Е	Е	Е	E
ALLYL CHLORIDE	С	Х	Х	Х	G	Х	Е	E	F	G	BENZAL CHLORIDE	G				Х					Х
ALUM (Aluminium potassium sulfate)	E	E	E	G	C	E		E	E	C	BENZALDEHYDE	G	Х	Х	Ε	X	Х	Х	Ε	Е	X
ALUMINIUM ACETATE	G	C	F	E	C	E	Х		_	C	BENZENE	X	C	C	C	X	X	X	E	F	X
ALUMINIUM CHLORIDE	E	E	E	E	E	E	E	E	E	E	BENZENE CARBOXYLIC ACID	E	E	C	C	X	X				X
ALUMINIUM FLUORIDE	E	E	E	E	E	E	E	E	E	E	BENZINE (Gasoline)	X	C	C	X	E		Х	Е	Е	E
ALUMINIUM FORMATE	G	E	X	E	X	X	-	-	-	X	BENZOIC ACID	C	Ē	C	C	X	Х	X	_	-	X
ALUMINIUM HYDROXIDE	E	E	E	E	E	E	G	E	E	E	BENZOL (Benzene)	X	C	C	C	X	X	X	Е	F	X
ALUMINIUM NITRATE	E	E	E	E	E	E	E	-	-	E	BENZOTRICHLORIDE		X	X	Ē	X	X	~	_	·	X
ALUMINIUM SULFATE	A	G	E	E	E	E	G	E	E	E	BENZYL ACETATE	E	E	G	E	X	X				X
ALUMUS-NH3-CR-K			-	-	_	-		-	-		BENZYL ALCOHOL	E	C	C	C	X	X	Х			X
AMINES-MIXED		С	Х	G	Х	С	G			Х	BENZYL CHLORIDE	X	X	X	X	X	X	X			X
AMINOBENZENE (Aniline)	E	X	C	C	X	X	X	E	E	X	BENZYL ETHER (Dibenzyl Ether)	G	X	X	C	X	X	X			X
AMINODIMETHILBENZENE	G	X	F	C	C	X	~	-	-	C	BIODIESEL (BD100 0 B100)	- u	~	~	0	~	~	~			E
AMINOETHANE (Ethylamine)	G	C			C	C	X	E	E	C	BIODIESEL (BD20 0 B20)										E
AMINOXYLENE	G	X	X	E	C	X	~	-	-	C	BIOETHANOL (E85)										E
AMMONIUM CARBONATE	E	E	C	E	C	E	Е			C	BIS (2-CLOROETHYL) ETHER										_
AMMONIUM CHLORIDE	E	E	Ē	E	G	E	E	E	E	G	BLACK SULFATE LIQUOR	G	G	G	G	G	G	G	Е	Е	G
AMMONIUM HYDROXIDE	G	E	E	E	C	G	X	E	E	C	BLEACH	E	C	E	E	X	C	X	G	F	X
AMMONIUM NITRATE	E	E	E	E	E	E	E	E	E	E	BORAX SOLUTION	E	E	E	E	C	C	G	E	Ē	C
AMMONIUM PHOSPHATE, DIBASIC	E	E	E	E	E	E	E	E	E	E	BORIC ACID	E	E	E	E	E	E	E	E	E	E
AMMONIUM SULFATE	E	E	E	E	E	E	G	E	E	E	BRAKE FLUID (HD-557)12 DAYS	E	C	C	E	C	X	E	-	-	C
AMMONIUM SULFIDE	E	E	E	E	C	E	G	E	E	C	BRINE	E	E	E	E	E	Ē	-	Е	Е	E
AMMONIUM THIOSULFATE	E	E	E	E	C	E	u	-	-	C	BROMACIL		-	-	-	-	-		-	-	
AMYL ACETATE	G	X	X	C	X	C	Х	E	E	X	BROMOBENZENE	X	Х	Х	Х	Х	Х	Х		_	х
AMYL ACETONE	G	X	X	G	X	X	^	<u> </u>	<u> </u>	X	BROMOCHLOROMETANE	C	X	X	G	X	X	^	F	F	X
AMYL ALCOHOL	E	C ×	E	E	C ×	C N	G	E	E	× C	BROMOETHANE (Ethyl bromide)	C	X	X	X	× C	C	Х	г Е	E	C
							u			X		X	•	X	۸	X	X	۸	C	C	X
AMYL BROMIDE AMYL CHLORIDE	X X	X X	X X	C X	X X	X X	Х	E	E	X	BROMOTOLUENE BUGDIOXANE	^		۸		^	^			_	^
							۸					v	C	C	v	F	v	v			E
	X	X	F	X	С	X F				С	BUNKER OIL	X	G	C	X X	E X	X X	X X	Г	-	E X
AMYLAMINE	G	C	F	Х	F	٢				F	BUTADIENE	Ň	Х	G	X	X	Ă	X	Ε	E	Å

FOR APPLICATIONS INVOLVING INDUSTRIAL ACID CHEMICALS AND ALCOHOLS, PLEASE REFER TO T5050G AND T5090E CHEMICAL HOSES.

Chemical Resistance Chart ALFAGOMME®

Key to General Chemical Resistance Chart [all data based on 20°C (68°F) unless noted]:

E – Excellent; G – Good; F – Fair; C – Conditional; I – Insufficient Data; X – Not Recommended; Blank – No Data COMPOLIND

			С		MP	O	JN	D			
Chemical or	CIIR	CR	CSM	EPDM	NBR	NR	SBR	XLPE	UHMWPE	T629AA	Chemical or
Material Conveyed											Material Conveyed
BUTANE	X	E	C	X	E	X	Х	Ε	E	Ε	CHLORODANE (Chlordane)
BUTANOIC ACID	X	X	C	C	C	C				С	CHLOROETHYL BENZENE
BUTANOL (Butyl alcohol)	C	E	E	C	E	E	Ε	Ε	E	Ε	CHLOROFORM
BUTANONE	E	Х	Х	E	Х	Х	Х	Ε	E	Х	CHLOROPENTANE
BUTOXYETHANOL	C	Х	G	E	С	Х				С	CHLOROSULFONIC ACID
BUTYL ACETATE	C	Х	Х	C	Х	Х	Х	Ε	E	Х	CHLOROTOLUENE
BUTYL ACRYLATE	X	Х	Х	C	Х	Х	Х	Ε	Ε	Х	CHLOROX
BUTYL ALCOHOL	C	Ε	Ε	C	E	Ε	Ε	Ε	Ε	Ε	CHROME PLATING SOLUTIONS
BUTYL ALDEHYDE (Butyraldehyde)	C	Х	Х	C	Х	Х	Х	Ε	E	Х	CHROMIC ACID
BUTYL BENZYL PHTHALATE	E	E	Х	E	Х	Х		Ε	E	Х	CHROMIUM TRIOXIDE (Chromic ox
BUTYL CARBITOL	E	Х	C	E	Х	Х	Х			Х	CINNAMENE (Vinylbenzene)
BUTYL CELLOSOLVE	C	Х	G	C	C	Х	Х	Ε	Ε	C	CIS-9-OCTADECENOIC ACID (Oleic a
BUTYL CHLORIDE	F	Х	Х	Х	Х	Х				Х	CITRIC ACID
BUTYL ETHER	C	C	Х	C	Х	Х	Х	Ε	Ε	Х	COAL TAR OIL (Coal oil)
BUTYL ETHER ACETALDEHYDE	G	Х	Х	Х	Х	Х				Х	COAL TAR
BUTYL ETHYL ETHER	X	Х	С	F	G	Х				G	COAL TAR NAPHTHA
BUTYL OLEATE	C	Х	Х	C	Х	Х	Х			Х	COCONUT OIL
BUTYL PHTHALATE	G	Х	Х	E	Х	Х	Х	Ε	Ε	Х	COKE OVEN GAS
BUTYL STEARATE	C	Х	Х	Х	C	Х	Х	Ε	Ε	С	COOLANOL (Monsanto)
BUTYLENE	Х	C	С	Х	С	Х	Х			С	COPPER CHLORIDE
BUTYRALDEHYDE	C	Х	Х	C	Х	Х	Х	Ε	Ε	Х	COPPER CYANIDE
BUTYRIC ACID	X	Х	C	C	C	C	Х	Ε	Ε	С	COPPER HYDRATE
BUTYRIC ANHYDRIDE	F	G	G	Ε	С	F				С	COPPER HYDROXIDE (Copper hydr
CADMIUM ACETATE	E		Ε		Х	Х				Х	COPPER SULFATE
CALCIUM ALUMINATE	E		Ε		Ε	Ε				Ε	CORN OIL
CALCIUM BICHROMATE	E	Ε	F	Ε	С					С	COTTONSEED OIL
CALCIUM BISULFIDE	X	Ε	F	Ε	С	Х	G			С	CREOSOTE
CALCIUM CHLORIDE	E	Ε	Ε	E	Ε	Ε	Е	Ε	Ε	Ε	CRESOLS
CALCIUM HYDROXIDE	E	E	E	E	E	Ε	Е	Ε	Ε	Е	CRESYLIC ACID
CALCIUM HYPOCHLORITE	E	C	Ε	Ε	С	С	Х	Ε	Ε	С	CROTONALDEHYDE
CALCIUM NITRATE	E	Ε	Ε	Ε	Ε	Ε	Е			Ε	CRUDE OIL
CALCIUM SULFIDE	E	Ε	Ε	Ε	Ε	С	Х			Ε	CUMENE
CALCIUM ACETATE	E	C	С	Ε	С	Ε	Х			С	CUPRIC CARBONATE
CAPRYLIC ACID	F		G		F	С				F	CUPRIC HYDROXIDE (Copper hydrox
CARBAMIDE (Urea)	E	G	Ε	E	G	Ε		Ε	Ε	G	CUPRIC NITRATE (Copper nitrate)
CARBITOL	C	C	С	C	С	С	Е	Ε	Ε	С	CUPRIC SULFATE (Copper sulfate
CARBOLIC ACID PHENOL	C		С			С					CUTTING OIL
CARBON DIOXIDE	E	G	Ε	G	Ε	G	G	Ε	Ε	Ε	CYCLOHEXANE
CARBON DISULFIDE (Carbon bisulfide)	X	Х	Х	Х	Х	Х		С	C	Х	CYCLOHEXANOL
CARBON MONOXIDE	E	C	C	Ε	Ε	C	G	Ε	Ε	Ε	CYCLOHEXANONE
CARBON TETRACHLORIDE	X	Х	Х	Х	Х	Х		Ε	Ε	Х	CYCLOPENTANE
CARBONIC ACID	E	E	Ε	E	C	Ε	G	Ε	Ε	С	CYCLOPENTANOL
CASTOR OIL	C	E	E	C	E	Ε	Е	Ε	Ε	Ε	CYCLOPENTANONE
CAUSTIC SODA	E	G	E	G	С	Ε	Е	Ε	Ε	С	CYCLOPENTIL ALCOHOL (Cyclopentar
CELLOSOLVE ACETATE	C	Х	Х	G	Х	С	Х	Ε	Ε	Х	D-FURALDEHYDE (Furfural)
CELLUGUARD	E	E	E	E	E	Ε	Е			Ε	DDT IN KEROSENE
CETYLIC ACID (Palmitic acid)	C	G	C	C	E	С	G	Ε	Ε	Ε	DECAHYDRONAPHTHALENE (Deca
CHINA WOOD OIL (Tung oil)	C	C	C	Х	E	Х	Х	Ε	Ε	Ε	DECAHYDROXYNHAPHTHALENE
CHLORINATED SOLVENTS	X	Х	Х	Х	Х	Х	Х	Ε	Ε	Х	DECALIN
CHLORO-2-PROPANONE	C		Х			Х					DECYL ALCOHOL (Decanol)
CHLOROACETIC ACID	C	Х	G	С	Х	Х	Х	Ε	Ε	χ	DECYL ALDEHYDE
CHLOROACETONE	C	Х	Х	Ε	Х	Х	Х	Ε	Ε	Х	DECYL BUTYL PHTHALATE
CHLOROBENZENE	Х	Х	Х	Х	Х	Х	Х	Ε	Ε	Х	DECIL CARBINOL
CHLOROBUTANE	F	Х	Х	Х	Х	Х				χ	DETERGENT, WATER SOLUTION

ncient Data, x - Not Nect	Compound or Chemical or Chemic													
Chemical or Material Conveyed	CIIR	CR	CSM	EPDM	NBR	NR	SBR	XLPE	UHMWPE	T629AA				
CHLORODANE (Chlordane)	Х	С	С	Х	С	Х	Х			С				
CHLOROETHYL BENZENE	Х	Х	Х	Х	С	Х				С				
CHLOROFORM	Х	Х	Х	Х	Х	Х	Х	F	F	Х				
CHLOROPENTANE	Х	Х	Х	Х	Х	Х				Х				
CHLOROSULFONIC ACID	Х	Х	Х	Х	Х	Х	Х	F	Х	Х				
CHLOROTOLUENE	Х	Х	Х	Х	Х	Х	Х			Х				
CHLOROX	С	С	С	G	С	χ	Х			С				
CHROME PLATING SOLUTIONS	С	Х	Х	С	Х	Х	χ			Х				
CHROMIC ACID	С	Х	Е	С	Х	С	Х	Е	Е	Х				
CHROMIUM TRIOXIDE (Chromic oxide)	G	Х	Ε	С	Х	Х	Х			Х				
CINNAMENE (Vinylbenzene)	Х	Х	Х	X	С	Х	Х			С				
CIS-9-OCTADECENOIC ACID (Oleic acid)	Х	С	С	С	G	Х	Х	Е	Е	G				
CITRIC ACID	E	E	E	E	E	Е	Е	Ε	Е	E				
COAL TAR OIL (Coal oil)	X	G	F	X	E	X	X	E	E	E				
COAL TAR	X	C	C	X	C	X	X	E	E	C				
COAL TAR NAPHTHA	X	X	X	X	X	X		E	E	X				
COCONUT OIL	С	С	С	С	Е	Х	Х	Е	Е	Е				
COKE OVEN GAS	C	Х	С	Х	χ	С	χ	Ε	Е	Х				
COOLANOL (Monsanto)	Х	С	С	Х	Е	Х	Х			Е				
COPPER CHLORIDE	E	С	С	Ε	Ε	Е	Ε	Ε	Е	Е				
COPPER CYANIDE	E	E	E	Ε	Е	Е	Ε	Ε	Е	Е				
COPPER HYDRATE	E	_	G		G	F	_	_	_	G				
COPPER HYDROXIDE (Copper hydrate)	E		G		G	F				G				
COPPER SULFATE	C	Ε	E	Е	E	C	G	Е	Ε	E				
CORN OIL	C	C	C	C	E	X	X	E	E	E				
COTTONSEED OIL	C	C	C	C	E	X	X	E	E	E				
CREOSOTE	Х	С	Х	Х	С	Х	Х	Ε	Е	С				
CRESOLS	Х	χ	χ	χ	χ	χ	χ	Ε	Ε	Х				
CRESYLIC ACID	Х	χ	Х	χ	Х	χ	χ	Ε	Ε	Х				
CROTONALDEHYDE	E	Х	Х	Ε	Х	Х	F	Ε	Ε	Х				
CRUDE OIL	Х	С	С	Х	С	Х	χ	Е	Е	С				
CUMENE	Х	Х	χ	Х	χ	Х	χ			Х				
CUPRIC CARBONATE														
CUPRIC HYDROXIDE (Copper hydroxide)	Ε		G		G	F				G				
CUPRIC NITRATE (Copper nitrate)	Ε	Ε	Ε	C	С	G		Ε	Ε	С				
CUPRIC SULFATE (Copper sulfate)	C	Ε	Ε	Ε	Ε	С	G	Ε	Ε	Е				
CUTTING OIL	Х	С	С	χ	Ε	С	χ			Е				
CYCLOHEXANE	Х	Х	С	Х	Ε	Х	χ	Ε	Ε	Е				
CYCLOHEXANOL	Х	С	С	Х	G	С	Х	Ε	Ε	G				
CYCLOHEXANONE	C	Х	Х	C	Х	Х	χ	Ε	Ε	Х				
CYCLOPENTANE	Х	C	Х	Х	G	Х				G				
CYCLOPENTANOL														
CYCLOPENTANONE	Х		Х		Х	Х				Х				
CYCLOPENTIL ALCOHOL (Cyclopentanol)		F		С	Х					Х				
D-FURALDEHYDE (Furfural)	C	F	С	Ε	G	Х				G				
DDT IN KEROSENE	Х	С	С	Х	E	Х	Х			Ε				
DECAHYDRONAPHTHALENE (Decalin)	Х	X	Х	Х	Х	Х	Ε	E	E	Х				
DECAHYDROXYNHAPHTHALENE														
DECALIN	X	X	X	X	X	X	Ε	Ε	Ε	X				
DECYL ALCOHOL (Decanol)	X	X	С	X	E	X				E				
DECYL ALDEHYDE	F		X	Х	X	X				X				
DECYL BUTYL PHTHALATE	E		Х		Х	Х				Х				
DECIL CARBINOL	-	0	0	-	F	-	0	-	-	-				
DETERGENT, WATER SOLUTION	E	C	С	Ε	Ε	Е	G	Ε	E	Ε				

Key to General Chemical Resistance Chart [all data based on 20°C (68°F) unless noted]: E – Excellent; G – Good; F – Fair; C – Conditional; I – Insufficient Data; X – Not Recommended; Blank – No Data

E - Excellent; G - Good; F - Fair; C - Conditional; I - Insufficient Data; X - Not Recommended; Blank - No Data

														С	0	MP	οι	JN	D		
Chemical or Material Conveyed	CIIR	CR	CSM	EPDM	NBR	NR	SBR	XLPE	UHMWPE	T629AA	Chemical or Material Conveyed	CIIR	CR	CSM	EPDM	NBR	NR	SBR	XLPE	UHMWPE	T629AA
DEVELOPING FLUID (PHOTO)	C	E	Ε	C	Ε	Е	G			Ε	DIETHYLTRIAMINE	_									
DEXTRON	X	C	Х	Х	Ε	Х	Х			Ε	DIHYDROXY SUCCINIC ACID	G	G	E	G	G	E				G
DI (2ETHYLHEXYL) ADIPATE	-	~	v		v	v				v	DIHYDROXYDIETHYL ETHER	-		-	-	_	_		_	_	-
(Dioctyl adipate)	E	Х	Х	G	Х	Х		G	G	Х	(Diethylene glycol)	E	E	E	E	E	E	v	E	E	E
DI (2ETHYLHEXYL) PHTHALATE	с	v	v		v	Х	x	E	E	v	DIISOBUTYL KETONE	G	X	X	E	X	X	Х	E	E	X
(Dioctyl phthalate)	-	X	X	C	X					X	DIISODECYL PHTHALATE	E	X	X	E	X	X		E	E	X
DI-ISO-BUTYLENE	X	C	X	X	C	X	Х	E		C	DIISOOCTYL ADIPATE	E	X	X X	E	X	X		г	г	X X
DI-ISO-DECYL PHTHALATE DI-ISO-PROPANOLAMINE	E	X G	X F	E	X G	X G				X G	DIISOOCTYL PHTHALATE DIMETHYL CARBINOL	E	X G	× E	G E	X C	X E		E	E	C X
DI-ISO-PROPYL ETHER	X	C	Г С	X	G	X		E	E	G	DIMETHYL KETONE	E	C	X	E	X	C	F	E	E	X
DI-ISO-PROPYL KETONE	Ē	X	X	Ē	X	X	х	E		X	DIMETHYL PHTHALATE	C	X	X	C	X	X	Г Х	E	E	X
DI-P-MENTHA-1,8-DIENE (Cinene)	X	X	X	X	C	X	^			Ĉ	DIMETHYL SULFATE	G	X	X	X	X	x	^	E	E	X
DIACETONE ALCOHOL	Ē	F	C	Ē	X	X	Х	E	E	X	DIMETHYL SULFIDE	F	X	X	X	X	X		L	L.	X
DIACETYLMETHANE (Acetylacetone)	E	X	X	E	X	<u></u>	X	<u> </u>		X	DIMETHYL-3-PENTANONE	+ ·	~		~	<u></u>	~				~
DIALLYLPHTHALATE (Diallyl phthalate)		~	~	-	~		~			~	DIMETHYL-4-HEPTANONE	-									
DIAMMONIUM ORTHOPHOSPHATE		E		E	Е					Е	DIMETHYLAMINE	G	Х	Х	E	F	G	Х	E	Е	F
DIAMYL NAPHTHALENE	E	-	Х	-	-	Х		E	E	-	DIMETHYLANILINE	G	X	X	E	X	X	X	-	-	X
DIAMYLAMINE	E	С	C	E	G	G	Х	-		G	DIMETHYLBENZENE	X	X	X	X	X	X	X			X
DIAMYLENE	X	X	X	X		X	~				DIMETHYLBUTANE (iso-Pentane)	X	~	X	~	~	X	~			
DIAMYLPHENOL	X	~	X		Х	X		E	E	Х	DIOCTYL ADIPATE	E	Х	X	G	Х	X				Х
DIBENZYL ETHER	C	Х	X	С	X	X	Х			X	DIOCTYL PHTHALATE	C	X	X	C	X	X	Х	Ε	Е	X
DIBROMOBENZENE	X	X	X	X	X	X				X	DIOXALANE				-			X	_	_	
DIBROMOMETHANE (Methylene bromide)	X	Х	X	C	X	X				X	DIOXANE	С	Х	Х	С	Х	Х	X	Ε	Е	Х
DIBUTYL ETHER	C	C	X	C	X	X	Х	E	E	X	DIPENTENE	X	X	X	X	C	X	X			C
DIBUTYL PHTHALATE	C	Х	Х	C	Х	Х	Х	E	E	Х	DIPENTYLAMINE (Diamylamine)	E	C	С	Ε	G	G	Х			G
DIBUTYL SEBACATE	C	Х	χ	C	χ	Х	Х	E	E	χ	DIPROPYLAMINEOLAMINE										
DIBUTYLAMINE	Х	С	С	F	χ	Х	Х			χ	DIPROPYLENE GLYCOL	E	Ε	Ε	Е	Ε	Ε				Е
DICALCIUM PHOSPHATE	Ε	E	Ε	Ε	Ε	Е				Ε	DISODIUM PHOSPHATE	E	Ε	Е	Е	Ε	Е				Е
DICHLOROETHYLENE (1,2-Dichloroethene)	С	Х	Х	С	Х	Х		F	F	Х	DIVINYL BENZENE	Х	Х	χ	Х	Х	Х	Х			Х
DICHLOROACETIC ACID	С	Х	χ	Х	χ	Х	Х	Ε	Ε	χ	DOWELL INHIBITOR										
DICHLOROBENZENE	Х	Х	χ	Х	χ	Х	Х			χ	DOWFAX 2A1 SOLVENT										
DICHLOROBUTANE	Х	Х	χ	Х	С	Х	Х			С	DOWFAX 2A1 TA										
DICHLORODIFLUOROMETHANE	С	С	С	C	С	С	Ε	Ε	G	С	DOWFAX 6A1 SOLVENT										
DICHLOROETHANE	С	Х	χ	Х	χ	Х	Х	E	E	χ	DOWFAX 6A1 TA										
DICHLOROETHYL ETHER	Х	Х	χ	Х	χ	Х				χ	DOWTHERMN, A AND E	Х	Х	С	Х	Х	Х	χ			Х
DICHLOROHEXANE	Х	Х	Х	Х	Х	Х				Х	DRY CLEANING FLUIDS	Х	Х	Х	Х	C	Х	χ			С
DICHLOROMETHANE	Х	Х	Х	Х	Х	Х	Х			Х	DUCGKIRIOEBAANE										
DICHLOROPENTANE	X	Х	Х	Х	Х		Х			Х	DURD AW-16,31										
DICHLOROPROPANE	X	X	X	Х	F	Х		G	G	F	DURO FR-HD										
DICHLOROPROPENE	X	Х	Х	Х	С	Х		G	G	С	ETHANOIC ACID (Acetic acid)		C		С	C		G	Ε	Ε	С
DICHLOROTOLUENE											ETHANOL (Grain alcohol)	E	Ε	Ε	Ε	C	E	Ε	Ε	Ε	Е
DIESEL OIL	X	C	С	X	E	X	Х	E	E	E	ETHANOLAMINE	C	C	С	E	C	С	Х			С
DIETHANOL AMINE	E	G	F	G	С	G	Х			С	ETHERS	X	Х	Х	Х	F	Х	Х	Ε	Ε	F
DIETHYLBENZENE	X		Х			Х	Х				ETHYL ACETATE	C	X	Х	С	Х	Х	Х	Ε	Ε	Х
DIETHYL ETHER	Х	Х	Х	X	Х	Х	Х	E	E	X	ETHYL ACETOACETATE	C	Х	Х	С	Х	С	F			Х
DIETHYL KETONE	G	Х	X	G	X	Х		E	E	Х	ETHYL ACETONE (2-Pentanone)	G	Х	Х	G	Х	Х				Х
DIETHYL OXALATE	X	X	X	X	X	F			<u> </u>	X	ETHYL ACRYLATE	C	Х	X	C	X	X	X		_	X
DIETHYL PHTHALATE	X	X	X	F	X	X		E	E	X	ETHYL ALCOHOL	E	E	E	E	C	E	Ε	E	E	E
DIETHYL SEBACATE	G	X	F	F	С	X	X			С	ETHYL ALDEHYDE	E	X	F	E	Х	С		Ε	Ε	X
DIETHYL SULFATE	C	E	X	E	X	<u>X</u>	E	-	-	X	ETHYL ALUMINIUM DICHLORIDE	X		X		X	X		_	_	X
DIETHYL AMINE	C	C	C	C	C	<u>C</u>	G	E	E	C	ETHYL BENZENE	X	X	X	X	X	X	X	E	E	X
DIETHYLENE GLYCOL	E	E	E	E	E	E	E	E	E	E	ETHYL BROMIDE	X	X	X	Х	C	C	Х	E	E	C
DIETHYLENE OXIDE	X	X	X	E	X	<u>X</u>				X	ETHYL BUTYL ACETATE	E		G		Х	X				Х
DIETHYLENETRIAMINE	E	Х	F	E	G	G	Х			G	ETHYL BUTYL ALCOHOL (Ethylbutanol) E		Ε			Ε				

FOR APPLICATIONS INVOLVING INDUSTRIAL ACID CHEMICALS AND ALCOHOLS, PLEASE REFER TO T5050G AND T5090E CHEMICAL HOSES.

Chemical Resistance Chart **ALFAGOMME**

Key to General Chemical Resistance Chart [all data based on 20°C (68°F) unless noted]:

E - Excellent; G - Good; F - Fair; C - Conditional; I - Insufficient Data; X - Not Recommended; Blank - No Data OOM DOLINID

			U.		VIP	U	אונ	υ		
									ſΡΕ	Ą
Chemical or	~		⋝	EPDM	~		~	Ж	UHMWP	T629AA
Material Conveyed	CIIR	З	CSM	EPI	NBR	NR	SBR	XLPE	IH	T62
ETHYL CELLULOSE	C	C	C	C	C	<u>с</u>	G	E	E	C
ETHYL CHLORIDE	E	X	C	C	E	C	G	E	E	E
ETHYL DICHLORIDE	F	X	X	X	X	X	X	E	E	X
ETHYL DIISOBUTYLTHIO-CABARMATE	<u> '</u>	^	^	^	^	^	^	<u> </u>		^
ETHYL ETHER	X	Х	х	Х	Х	х	х	E	E	Х
ETHYL FORMATE	C	C	C	C	X	X	X	<u> </u>	-	X
ETHYL IODIDE	F	X	X	F	X	X	^	E	E	X
ETHYL OXALATE	X	X	X	E	X	Ē	х	E		X
ETHYL PHTHALATE	X	X	X	F	X	X	^	E	E	X
ETHYL SILICATE	Ē	Ē	C C	E	Ē	C	G		L	Ē
ETHYL-N-BUTYL KETONE	G	X	X	G	X	X	u			X
ETHYL-1-BUTANOL	E	Ē	Ē	E	Ē	Ē				Ē
ETHYLAMINE	C	C	F	E	C	C	х			C
	C	C	г С	C	X	C	G			X
ETHYLENE CHLOROHYDRIN	-	-	-	-		-	-	-	-	
ETHYLENE DIAMINE	E	E	C	E	C	C	G	E	E	C
ETHYLENE DIBROMIDE	C	X	X	C	X	X	X	F	F	X
ETHYLENE DICHLORIDE	C	Х	Х	Х	Х	Х	Х	F	F	X
ETHYLENE GLYCOL MONOETHYL ACETATE	-	v	0	-	-	v	v	-	-	-
ETHYLENE GLYCOL MONOBUTYL ETHER	E	Х	C	E	F	Х	Х	E	E	F
ETHYLENE GLYCOL MONOETHYL ETHER		~	v		_	v		-	_	
(Ethoxyethanol)	C	Х	X	C	С	X		E	E	С
ETHYLENE GLYCOL MONOEHEXIL ETHER	-	_	_	_	_	_	_	_	_	_
ETHYLENE GLYCOL	E	E	E	E	E	E	E	E	E	E
ETHYLENE OXIDE	C	X	X	C	X	X	Х	E	E	X
FATTY ACIDS	C	C	C	Х	С	Х	Х	E	G	C
FERRIC BROMIDE	E		E		E	Ε				E
FERRIC CHLORIDE	E	C	C	E	E	E	E		E	E
FERRIC NITRATE	E	E	E	E	E	E	E		E	E
FERRIC SULFATE	E	E	E	E	Ε	Ε	E		Ε	Е
FERROUS ACETATE	E	Х	E	G	Х	X				Х
FERROUS CHLORIDE	E	E	E	E	E	E			E	Ε
FERROUS SULFATE	E	E	E	E	E	E	E		E	E
FLUOROBORIC ACID	C	E	Ε	Ε	Ε	Ε	E	Ε	Ε	Е
FLUORINE	X	Х	Х	Ε	Х	Х		G	G	Х
FLUOROSILICIC ACID	E	E	Ε	Ε	Ε	Ε	G	Ε	Ε	Е
FORMALDEHYDE	C	C	C	C	С	C	G	Ε	Ε	С
FORMALIN (Formaldehyde)	C	G	C	Ε	G	C	G	Ε	Ε	G
FORMIC ACID	E	C	Ε	E	С	C	E	Ε	E	C
FREON SO2										
FREON 113	X	Е	С	Х	Е	C	G			Е
FREON 12	X	C	Ε	C	С	Х	Е	F	G	C
FREON 22	C	Ε	Ε	C	Х	C	Ε	F	Ε	Х
FUEL A (ASTM)	X	C	С	Х	Ε	Х				Е
FUEL B (ASTM)	X	Х	Х	Х	С	Х				С
FUEL OIL	X	С	С	Х	Ε	Х	Х	E	Ε	Е
FURAN (Furfuran)	X	Х	Х	Х	Х	Х	Х	Ε	Ε	Х
FURFURAL	C	Х	C	C	Х	X	Х	E	E	X
FURFURAN (Furan)	X	X	X	X	X	X	X	E	E	X
FURFURYL ALCOHOL	C	X	X	C	X	X	X	E	E	X
GALLIC ACID	C	C	C	C	C	E	G	E	E	C
GALLOTANNIC ACID	G	E	E	E		E		-	-	
GAS, COAL	- u	-	-	-		-				\square
GAS, HIGH OCTANE										
GASOLINE	С	х	С	х	E	С	х	E	E	E
	10	^	0	^		U	^		_	_ L

			С	0	MP	Ol	JN	D						С	0	ИP	οι	JN	D		
		CR	CSM	EPDM	NBR	NR	SBR	XLPE	UHMWPE	T629AA	Chemical or Material Conveyed	CIIR	CR	CSM	EPDM	NBR	NR	SBR	XLPE	UHMWPE	T629AA
	C	C	С	С	С	C	G	E	Ε	С	GLACIAL ACRYLIC ACID (Acrylic acid)	X	Х	G	Х	Х	Х				Х
	E	Х	С	С	E	C	G	E	Ε	Ε	GLUCONIC ACID	F	E	G	Ε	С	Х				C
	F	Х	χ	Х	Х	X	Х	E	E	Х	GLUCOSE	E	C	Ε	Ε	Ε	Ε	Ε	Ε	Ε	E
											GLYCERINE	E	E	Ε	Ε	Ε	Ε	Ε	Ε	Ε	Ε
_	_	Х	Х	Х	Х	X	Х	E	Ε	Х	GLYCEROL	E	E	Ε	Ε	Ε	Ε	Ε	Ε	Ε	E
_	-	С	С	С	Х	X	Х			Х	GLYCOGENIC ACID (Gluconic acid)	F	E	G	Ε	F	Х				F
_	_	Х	Х	F	Х	X		E	E	Х	GLYCOLS	E	E	Ε	Ε	Ε	Ε	Ε	Ε	Ε	E
_	_	Х	Х	Ε	Х	E	X			Х	GLYCONIC ACID (Gluconic acid)	F	E	G	Ε	F	Х				F
_		X	X	F	X	X		E	E	<u>х</u>	GLYCLYL ALCOHOL		-	•		-					_
_		E	C	E	E	C	G			E	GREASE	X	F	C	X	E	X	X			E
_	_	X	X	G	X	X				X	GREEN SULPHATE LIQUOR	E	C	G	E	С	С	G			C
_		E	E	E	E	E	v			E	HALON 1211	-	-	-	г	г	г	E			-
	_	C	F	E	C	C	X			C		E	E	E	E	E	E	-			E
		C E	C C	C E	X	C C	G	Г	E	X	<u>Heptaldehyde</u> Heptanal	C C	C C	X X	C	E	X X	X X			E
	_	X	X	E C	C X	X	X	E F	F	C X		X	C	X C	C X	E	X	X		Е	E
_		X	X	X	X	X	X	F	F	X	HEPTANE Heptane Carboxylic Acid	^	6	6		C	^	Λ		<u> </u>	Ē
-		^	^	^	^	^	^	Г	Г	^	HEPTANOIC ACID	x	С	С	Х	E	х				E
+	E	х	С	E	F	x	x	E	E	F	HEPTANONE	^	0	U	^	E	^				E
+		^	0	<u> </u>	Г	^	^	L	L	Г	HEXADECANOIC ACID	G	x	Х	G	Е	Е	G	Е	Е	E
	c	x	x	С	С	x		E	E	С	HEXALDEHYDE	C	C	C	C	X	X	X	E	E	X
+		~	~		-	~		-	-	<u> </u>	HEXALE	X	C	C	X	Ē	X	X	E	E	Ē
+	E	E	Е	Е	E	E	E	E	E	E	HEXANOL	C	C	C	C	C	Ē	Ē	E	E	C
	_	X	X	C	X	X	X	E	E	X	HEXENE	X	C	C	X	C	X	X	-	-	C
_	_	C	C	X	C	X	X	E	G	C	HEXYL ALCOHOL	C	C	C	C	C	E	E	Е	Е	C
_	E	-	Ē	~	Ē	E		-		Ē	HEXYL METHYL KETONE		-		-		_	_	_	_	
_	_	С	С	Ε	E	E	E		E	E	(Methyl hexyl ketone)	G	С	Х	G	Х	Х				x
	E	E	E	Е	E	E	E		Ε	Ε	HEXYLAMINE	G	G	F	G	F	F				F
	E	E	Е	Ε	Е	E	Ε		Ε	Е	HEXYLENE GLYCOL	E	Ε	Е	F	С	Е				С
	E	Х	Е	G	Х	Х				Х	HISTOWAX (Paraffin Wax)	Х		С			Х				
	E	E	Е	Е	Е	E			Ε	Е	HYDRAULIC & MOTOR OIL	C	С	С	С	С	Х	Х	Е	Ε	C
	E	Ε	Е	Е	Е	Ε	Ε		Ε	Ε	HYDRAZINE	C	С	С	Ε	С	С	G			С
	C	Ε	Ε	Ε	Ε	Ε	Ε	Ε	Ε	Ε	HYDROBROMIC ACID	Ε	С	Ε	Ε	Х	Ε	χ	Ε	Е	Х
	X	Х	χ	Ε	Х	Х		G	G	Х	HYDROCLORIC ACID	C	С	С	С	С	С	χ	С	С	С
	E	Е	Е	Ε	Ε	E	G	E	Ε	Ε	HYDROCYANIC ACID	C	C	Ε	Ε	С	С	G			C
	C	C	С	С	С	C	G	E	Ε	С	HYDROFLUORIC ACID	C	С	Ε	С	С	С	Х	Ε	Ε	C
		G	С	Ε	G	C	G	E	E	G	HYDROFLUOSILICIC ACID	E	С	Е	Ε	Х	Ε	G	Ε	Ε	X
	E	С	Е	Е	С	C	E	E	Ε	С	HYDROGEN CHLORIDE ANHYDROUS	E	С	Е	Ε	Х	Х	Х			Х
_											HYDROGEN DIOXIDE (10%)		_			_					
	_	E	C	Х	E	C	G			E	(Hydrogen peroxide)	G	F	С	G	F	G		_		F
_	_	C	Е	С	С	Х	E	F	G	С	HYDROGEN GAS	E	E	E	Ε	Ε	С	G	Ε	Ε	E
_	_	E	E	C	X	C	E	F	E	X	HYDROGEN PEROXIDE OVER 10%	C	X	C	C	X	C	X	C	F	X
	_	C	C	X	E	X				E	HYDROGEN PEROXIDE 10%	G	F	C	G	F	G	X	E	E	F
		X	X	X	C	X		-	_	<u>C</u>	HYDROGEN SULFIDE (WET)	E	E	G	E	X	X	Х	Е	E	X
		C	C	X	E	X	X	E	E	E	HYDROXY BENZENE (Phenol)	C	Х	С	С	Х	С				X
_		X	X	X	X	X	X	E	E	X	HYDROXYISOBUTYRONIRILE (Acetone cyanohydrin)	E	G	F	Е	С	с				с
	_	X	C	C	X	X	X	E	E	X	· · · · · ·		C	C				v			
		X	X X	X	X	X	X X	E	E	X	HYDROXYTOLUENE (Benzyl alcohol)	C	U	U	С	Х	Х	Х			X
_	_	X C	X C	C C	X C	X	G	E	E	X C	HYVAR VXL Iminodi-2-propanol	-									\square
_	_	E	E	E	0	E	u		<u> </u>	U	(Diisopropanolamine)	E	G	F	Е	G	G				G
-	u	L	Ľ	C							IMINODIETHANOL (Diethanolamine)	C	G	F	G	C	C	Х			C
+	+	+									IODINE	C	C	r C	C	C	X	G	Е	Е	C
	c	х	С	х	E	С	х	E	E	Е		X	X	X	X	X	X	X	-	-	X
	~ _	~	5	~	-	5			-	-				Λ	~	Λ	~	~			

Key to General Chemical Resistance Chart [all data based on 20°C (68°F) unless noted]: E – Excellent; G – Good; F – Fair; C – Conditional; I – Insufficient Data; X – Not Recommended; Blank – No D

, ,						POL					ufficient Data; X – Not Reco				;OI						
Chemical or Material Conveyed	CIIR	CR	CSM	EPDM	NBR	NR	SBR	XLPE	UHMWPE	T629AA	Chemical or Material Conveyed	CIIR	CR	CSM	EPDM	NBR	NR	SBR	XLPE	UHMWPE	TG20AA
IODOFORM	X	X	X	E	E	X				E	METHOXYETHOXY ETHANOL										
ISO-BUTANAL (Isobutyraldehyde)		F		G	Х	Х	G	Ε	Ε	Х	METHOXYPROPENYL BENZENE										
ISO-BUTYLAMINE	E	Х	F	G	Х	F				Х	METHYL ACETATE	С	C	Х	C	Х	C	Х			X
ISO-BUTYLBROMIDE	X	Х	Х	Х	Х	Х				Х	METHYL ACETOACETATE	С	Х	Х	C	Х	Х	Х			X
ISO-BUTYLCARBINOL (Isoamyl alcohol)	E	E	E	E	E	Х				E	METHYL ACETONE (Ethyl methyl ketone)	E	Х	Х	E	Х	Х	Х	Е	Ε	X
ISOCYANATES	G	Х	F	G	С	F		Ε	Ε	С	METHYL ACETYLENE PROPADIENE										
ISOOCTANE	X	C	С	Х	E	Х	Х	Е	Ε	Ε	METHYL ALLYL ALCOHOL										
ISOPROPYL ACETATE	C	Х	Х	C	Х	Х	Х	Ε	Ε	Х	METHYL ALLYL CHLORIDE										
ISOPROPYL ALCOHOL	E	C	E	E	C	E	Ε	Ε	Ε	C	(Methylallyl chloride)	Х	Х	X			Х				
ISOPROPYL ETHER	X	Х	C	Х	G	Х	Х	Ε	E	G	METHYL AMYL CARBINOL										
JET FUELS	X	C	X	X	C	Х	Х	E	Ε	C	(s-Heptyl alcohol)	G	G	E	E	E	G				E
JP-4 OIL	X	Х	Х	Х	E	Х	Х			E	METHYL BENZENE (Toluene)	Х	Х	Х	Х	Х	Х	Х	F	F	X
KEROSENE	Х	C	C	Х	E	Х	Х	Ε	Ε	E	METHYL BROMIDE	C	Х	Х	Х	С	Х	Х	F	F	C
KETONES	G	C	C	Ε	C	C	Ε	Ε	Е	C	METHYL BUTANE (iso-Pentane)	Х	Х	Х	Х	Ε	Х				E
LACQUER SOLVENTS	Х	Х	Х	Х	Х	Х		Ε	Ε	Х	METHYL BUTYL ALCOHOL										
LACTIC ACID - COLD	E	C	E	C	C	E	G	G	G	C	METHYL BUTYL KETONE	E	Х	X	E	Х	Х	Х	Ε	Ε	X
LACTIC ACID - HOT	E	C	E	C	C	E	Х	G	G	C	METHYL CARBITOL										
LARD	C	C	С	C	E	Х	Х	E	Ε	E	(Diethylene glycol monomethyl ether)		F		G	F					F
LAVENDER OIL	Х	Х	Х	Х	C	Х	Х			С	METHYL CELLOSOLVE	С	C	C	C	C	Х	Х	Ε	Е	C
LEAD ACETATE	E	C	Х	Ε	C	Ε	Х	Ε	Ε	C	METHYL CHLORIDE	C	Х	Х	C	Х	Х	Х	F	F	X
LEAD NITRATE	E	Ε	Ε	Ε	Ε	Ε	Ε			Ε	METHYL CYANIDE	E	Ε	G	Ε	C	G				C
LEAD SULFATE	Ε	Ε	Ε	Ε	Ε	Ε		Ε	Ε	Ε	METHYL ETHYL KETONE	Е	Х	Х	Ε	Х	Х	Х	Ε	Е	X
LIME	Ε	G	G	Ε	G	Ε		Ε	Ε	G	METHYL HEXANOL	Ε	Ε	Ε	Ε	Ε	Е				E
LIME BLEACH (Calcium hypochlorite)	E	C	Ε	Ε	C	C	Ε			С	METHYL METHACRILATE	Х	Х	Х	Х	Х	Х	Х	Ε	Ε	X
LIME SULFUR	E	Ε	Ε	Ε	Ε	C	Х	Ε	Ε	Ε	METHYL NORMAL AMYL KETONE		Ε	Х	Ε	C	Х				C
LIMONENE (Dipentene)	Х	Х	Х	Х	C	Х				C	METHYL PROPYL ETHER	Х	Х	C	Х	Х	Х				X
LINOLEIC ACID	Х	C	Х	Х	C	Х	Х			С	METHYL SALYCILATE	С	Х	Х	C	Х	Х		Ε	Е	X
LINSEED OIL	C	C	С	C	Ε	Х	Х	Ε	Ε	Ε	METHYL STYRENE (p-Vinyltoluene)	Х	Х	Х	Х	Х	Х				X
LIQUID PETROLEUM GAS (LPG)	Х	G	С	Х	Ε	Х	Х	Е	Ε	Ε	METHYL SULFIDE (Dimethyl sulfide)	F	Х	Х	Х	Х	Х				Х
LUBRICATING OIL	X	C	С	Х	С	Х	Х	Ε	Ε	C	METHYL TERTIARY METYL ETHER										
LYE SOLUTIONS (Caustic soda solution)	E	G	E	G	C	E	G			C	METHYL 1-2, 4-PENTANEDIOL										
MEK	E	Х	Х	E	Х	Х	Х	E	Ε	Х	METHYL-ISO-AMYL-KETONE	G		X			Х				
MAGNESIUM ACETATE	E	Х	E	G	Х	Х	Х			Х	METHYL-L-PROPANOL										
MAGNESIUM CHLORIDE	E	E	E	E	E	E	Ε	Ε	Ε	E	METHYL-2-BUTANOL										
MAGNESIUM HYDRATE											METHYL-2-BUTANONE										
(Magnesium hydroxide)	E	C	E	Ε	C	C	G	E	Ε	C	(Methyl isopropyl ketone)	C	Х	X	C	Х	Х	Х			X
MAGNESIUM HYDROXYDE	E	C	E	E	С	C	G	Е	Ε	С	METHYL-2-HEXANONE										
MAGNESIUM SULFATE	E	Ε	E	E	E	C	G	Е	Ε	Ε	(Methyl isoamyl ketone)	G		X			Х				
MALEIC ACID	X	Х	Х	C	Х	X	Х	E	E	Х	METHYL-2-PENTANOL										
MALEIC ANHYDRIDE	C	Х	Х	C	Х	Х	Х			Х	(Methyl amyl alcohol)	E	G	E	E	G	G				G
MALIC ACID	Х	C	С	C	E	Ε	G	C	C	Ε	METHYL-2-PENTANONE										
MANGANOUS SULFATE	G	Ε	Ε	E	Ε	G				Ε	(Methyl isobutyl ketone)	C	Х	Х	C	Х	Х				X
MAPP											METHYL-2-PROPEN-L-OL										
MERCURY	E	Ε	Ε	Ε	Ε	Ε	Ε	Ε	Ε	Ε	METHYL-3-PENTEN-1-ONE										
MERCURY VAPORS	Ε	G	Ε	Ε	Ε	G	Ε			Ε	METHYL-4-ISOPROPYL BENZENE (Cymene)	Х	Х	Х	Х	Х	Х				Х
MESITYL OXIDE	F	Х	Х	C	Х	Х	Х			Х	METHYL AMYL ACETATE			Х			Х				
METHALLYL ALCOHOL	E	Ε	Ε	E	E	E				Ε	METHYL AMYL ALCOHOL	Ε	G	E	E	G	G				G
METHALLYL CHLORIDE	Х	Х	Х			Х					METHYLCYCLOHEXANE	Х	Х	C	Х	Х	Х				X
METHANE CARBOXYLIC ACID											METHYLENE BROMIDE	Х	Х	Х	Х	С	Х		Е	Е	C
*see Acetic Acid								Ε	Ε		METHYLENE CHLORIDE	Х	Х	Х	С	Х	Х	Х	F	F	X
METHANOIC ACID (Formic acid)	Ε	Ε	Ε	Ε	G	C	Ε	Ε	Ε	G	METHYLETHYL KETONE	Ε	Х	Х	Ε	Х	Х	Х			Х
METHANOL (Methyl alcohol)	C	E	E	E	C	E	E	Е	Ε	C	METHYL HEXYL KETONE	G	C	Х	G	Х	Х		Е		X
METHANOL (Wood alchol)	C	E	E	E	C	E	E	E	E	C	METHYL ISOBUTYL CARBINOL										
	E	E	E	E	C C		<u> </u>			C C	(Mothyl amyl alcohol)	E	v		6	v	6				V

FOR APPLICATIONS INVOLVING INDUSTRIAL ACID CHEMICALS AND ALCOHOLS, PLEASE REFER TO T5050G AND T5090E CHEMICAL HOSES.

E E C

E E E C E

Е

METHOXY ETHANOL

Kuriyama of America, Inc.

(Methyl amyl alcohol)

EXE

XG

C

Chemical Resistance Chart ALFAGOMME®

Key to General Chemical Resistance Chart [all data based on 20°C (68°F) unless noted]:

E – Excellent; G – Good; F – Fair; C – Conditional; I – Insufficient Data; X – Not Recommended; Blank – No Data

			С	0	MP	Ol	JN	D			
Chemical or Material Conveyed	CIIR	CR	CSM	EPDM	NBR	NR	SBR	XLPE	UHMWPE	T629AA	Chemical or Material Convey
METHYLISOBUTYL KETONE	C	Х	Х	С	Х	X	Х	E	E	Х	MINERAL OIL
METHYLISOPROPYL KETONE	C	X	X	C	X	X	X			X	MINERAL SPIRITS
METHYLLACTONITRILE	-			-							MOBILE HF A
(Acetone cyanohydrin)	E	G	F	E	х	F				x	MOLTEN SULFUR
M-ETHYLPHENOL											MONO-CHLOROACETIC AC
METHYLPROPYL CARBINOL	E		E		E	E				Е	MONOBUTYL ETHER
METHYLPROPYL KETONE	G	Х	X	G	X	X		E	E	X	MONOCHLOROBENZENE
MIL-A-6091	E	E	E	E	C	E			-	C	MONOCHLORODIFLUORON
MIL-C-4339	X	X	X	X	E	X				E	(Chlorodifluoromethane)
MIL-C-7024	X	C	X	X	E	X				E	MONOETHANOL AMINE
MIL-E-9500	E	E	E	E	E	E	E			E	MONOETHYL AMINE
MIL-F-16884	X	C	C	X	E	X	X			E	MORPHOLINE
MIL-F-17111	X	C	X	X	E	X	X			E	MOTOR OIL, 40W
MIL-F-25558 (RJ-1)	X	C	C	X	E	X	X			E	MTBE (Methyl tert-butyl et
MIL-G-10924	X	C	C	X	E	X	X			E	MURIATIC ACID (Hydrogen
MIL-G-25013	X	C	C	E	E	C	X			E	N-BUTANAL (Butyraldehyd
MIL-G-25537	X	C	C	X	E	X	X			E	N-BUTYLAMINE
MIL-G-3545	X	C	C	X	E	X				E	N-BUTYLBENZENE
MIL-G-5572	X	X	X	X	E	X	х			E	N-BUTYLBROMIDE
MIL-G-7711	X	X	X	X	E	X	X			E	N-BUTYLBUTYRATE
MIL-H-05606 (HFA)	X	C	C	C	E	X				E	N-BUTYLCARBINOL (Penty
MIL-H-13910	G	E	G	E	E	E	E			E	N-NONYL ALCOHOL
MIL-H-19457	E	X	X	C	X	X	X			X	N-OCTANE
MIL-H-22251	E	C	C	E	C		G			C	N-SERV (75% XYLENE)
MIL-H-27601	X	C	C	X	G	x	u			G	NA-K
MIL-H-5606 (J43)	X	C	C	C	E	X				E	NAPHTHA
MIL-H-6083	X	E	C	X	E	C	х			E	NAPHTHALENE
MIL-H-8446 (ML0-8515)	X	E	C	X	G	X	X			G	NAPHTHENIC ACID
MIL-J-5161	X	X	X	X	C	X	X			C	NATURAL GAS
MIL-J-5624 (JP-3,JP-4,JP-5)	X	X	X	X	E	X	X			E	NEOHEXANE
MIL-1-15016	X	^	C	^	L	X	X			-	NEON GAS
MIL-L-17331	X		G			X	X				NEU-TRI
MIL-L-2104	X	С	C	x	E	X	^			E	NICKEL ACETATE
	X	C	C	X	E	X	x			E	NICKEL CHLORIDE
MIL-L-21260	X	C	C	X	C	X	X			C	NICKEL NITRATE
MIL-L-23699	E	-	-		-		-			-	
MIL-L-25681	-	C	C	E	C E	C	G			C	NICKEL SULFATE
MIL-L-3150	X	C	C	X	E	X	X			E	
MIL-L-4343							X				NITRIC ACID, CONC (16N)
MIL-L-6082	v	v	v	v	-	v	X				NITRIC ACID, RED FUMING
MIL-L-6085	X	X	X	X	C	X	X			C	NITRIC ACID, 10%
MIL-L-7808	X	X	X	X	G	X	X			G	NITRIC ACID, 13N
MIL-L-7870	X	C	X	X	E	X	X			E	NITRIC ACID, 13N +5%
MIL-L-9000	X	C	C	X	E	X	X			E	NITRIC ACID, 20%
MIL-L-9236	X	X	X	X	C	X	X			C	NITRIC ACID, 30%
MIL-P-27402	E	C	C	E	C		G			C	NITRIC ACID, 30% - 70%
MIL-R-25567 (RP-1)											NITRILOTRIETHANOL (Trietha
MIL-R-25576 (RP-1)	X		C			X				_	NITROBENZENE
MIL-S-3136 TYPE 1 FUEL	Х	С	C	Х	E	Х	Х			E	NITROETHANE
MIL-S-3136 TYPE 2 FUEL	X	X	Х	X	C	X	X			C	NITROGEN
MIL-S-3136 TYPE 3 FUEL	X	X	X	X	G	X	X			G	NITROMETHANE
MIL-S-3136 TYPE 4 OIL, LOWSWELL	X	X	C	X	E	X	X			E	NITROUS OXIDE GAS
MIL-S-3136 TYPE 5 OIL, MEDSWELL	X	G	G	X	E	X	X			Ε	NONANOIC ACID
MIL-S-3136 TYPE 6 OIL, HI SWELL	X	X	C	X	E	X	X			Ε	NONANOL (Nonyl alcohol)
MIL-S-81087	E	Ε	E	E	E	E	Ε			Ε	NUTO H

			С		MP	Ol	JN	D		
Chemical or Material Conveyed	CIIR	CR	CSM	EPDM	NBR	NR	SBR	XLPE	UHMWPE	T629AA
MINERAL OIL	C	C	C	<u> </u>	E	X	X	F	E	E
MINERAL SPIRITS	X	C	G	X	C	X	X	-	_	C
MOBILE HF A	X	C	X	X	E	X	X			E
MOLTEN SULFUR	G	Ē	E	E	G	G	~			G
MONO-CHLOROACETIC ACID	G	C	G	G	X	C	Х	E	Е	X
MONOBUTYL ETHER	C	C	C	C	G	X	X		-	G
MONOCHLOROBENZENE	X	X	X	X	X	X	X	F	F	X
MONOCHLORODIFLUOROMETHANE						~				
(Chlorodifluoromethane)	С	С	E	С	x	С	E	E	Е	х
MONOETHANOL AMINE	С	G	С	С	G	С	G			G
MONOETHYL AMINE	C	C	F	E	C	C	F			C
MORPHOLINE	C	X	x	C	X	X				X
MOTOR OIL, 40W	X	C	C	X	E	X				E
MTBE (Methyl tert-butyl ether)	G	X		~	X	~				X
MURIATIC ACID (Hydrogen chloride)	C	C	С	F	C	С	x			C
N-BUTANAL (Butyraldehyde)	C	X	X	C	X	X	X	E	E	X
N-BUTYLAMINE	C	X	X	C	C	X	X	L.	L.	C
N-BUTYLBENZENE	X	X	X	X	X	X	^			X
N-BUTYLBROMIDE	X	X	X	X	X	X				X
N-BUTYLBUTYRATE	Ē	X	X	Ē	X	X	x			X
N-BUTYLCARBINOL (Pentyl alcohol)	E	E	Ē	E	E	Ē	^	E	E	Ē
N-NONYL ALCOHOL	E	E	E	E	E	E		E	E	E
	X	G	X	X	C	X	v	E	E	C
	-	u	^	<u> </u>	6	Λ	X	E	E	U
N-SERV (75% XYLENE)	+									
NA-K	v	v	0	v	0	v	v	-	г	0
NAPHTHA	X	X	C	X	C	X	X X	E	E	C
	X	X	X	X	X	X		E		X C
NAPHTHENIC ACID	X	X	X	X	C	X	X F	-	-	
NATURAL GAS	X	E	E	X	E	C		E	E	E
	X	G	X	X	E	X	-			E
NEON GAS	E	E	E	E	E	E	E			E
NEU-TRI	X	-	X	-	X	X	v			X
	E	G	X	E	C	E	X	-	г	C
	E	C	E	E	E	E	E	E	E	E
	E	E	E	E	E	E		E	E	E
NICKEL SULFATE	E	E	E	E	E	C	G	E	E	E
NIETYLENE	-									~
NITRIC ACID, CONC (16N)	X	X	X	X	X	X				X
NITRIC ACID, RED FUMING	X	X	X	X	X	X	X	X	X	X
NITRIC ACID, 10%	E	G	E	E	X	X	X	E	E	X
NITRIC ACID, 13N	_	X			X	X				X
NITRIC ACID, 13N +5%		X			X	Х				X
NITRIC ACID, 20%	G	X	E	E	X	Х	X	E	Ε	Х
NITRIC ACID, 30%	F	X	E	F	X	Х	X	G	G	Х
NITRIC ACID, 30% - 70%	F	X	C	X	X	Х	X	F	F	Х
NITRILOTRIETHANOL (Triethanolamine)	E	C	C	E	F	C	G	E	Ε	F
NITROBENZENE	F	X	X	C	X	Х	X	E	Ε	Х
NITROETHANE	G	C	G	C	X	G	G			Х
NITROGEN	E	E	E	E	E	E	E	E	Ε	Ε
NITROMETHANE	G	C	C	C	X	G	C			Х
NITROUS OXIDE GAS	1	G		E	E					Ε
NONANOIC ACID	E		X		E	Х		E	Ε	Ε
NONANOL (Nonyl alcohol)	E	E	E	E	E	E				Ε
NUTO H	1									

Key to General Chemical Resistance Chart [all data based on 20°C (68°F) unless noted]: E – Excellent; G – Good; F – Fair; C – Conditional; I – Insufficient Data; X – Not Recommended; Blank – No Data

COMPOLIND

			C		MP	O	JN	D						С		MP	οι	JN	D		
Chemical or Material Conveyed	CIIR	CR	CSM	EPDM	NBR	NR	SBR	XLPE	UHMWPE	T629AA	Chemical or Material Conveyed	CIIR	CR	CSM	EPDM	NBR	NR	SBR	XLPE	UHMWPE	T629AA
NYVAC LIGHT	<u> </u>	<u> </u>	-	-	-	-		-	_	-	PHENYLAMINE (Aniline)	E	X	C	C	X	x	••	E	E	X
-	F		G		F	F				F	/	X	^	X	0	^	X		E	E	^
OCTANOIC ACID (n-Caprylic acid)		0		0			-				PHENYLBROMIDE (Bromobenzene) PHENYLBUTANE	^		^			^				
OCTANOL (Octyl alcohol)	C	C	C	C	C	C	E	-	-	C		v	v	v	v	v	v		-	-	v
	E	C	E	G	C	C	X	E	E	C	PHENYLCHLORIDE (Chlorobenzene)	X	X	X	X	X	X		E	E	X
OCTYL ALCOHOL	C	C	C	C	C	C	E	-	-	C	PHENYLETHYLENE (Styrene)	X	X	X	X	X	X	Х	_	-	X
OCTYL ALDEHYDE	F		Х		Х	Х		E	E	Х	PHENYLMETHANE (Toluene)	Х	Х	Х	Х	Х	Х		Ε	E	X
OCTYL AMINE	E	G	F	G	F	F				F	PHENYLMETHANOL (Benzyl alcohol)	E	С	С	C	X	Х				Х
OCTYL CARBINOL	E	E	E	E	E	E				E	PHENYLMETHYL ACETATE (Acetic acid)										
OCTYLENE GLYCOL	E	E	E	E	Ε	E				E	PHOSPHATE ESTERS	E	Х	Х	E	X	Х	Х			X
OIL-PETROLEUM							Х	G	G		PHOSPHORIC ACID 10%	E	Ε	E	E	E	Ε	Ε	Ε	Ε	Ε
OLEIC ACID	X	F	C	Х	G	X	Х	E	E	G	PHOSFORIC ACID 10% - 85%	E	G	E	E	G	G	G	Е	Е	G
OLEUM (Fuming sulfuric acid)	X	Х	Х	Х	Х	Х	Х	Х	Х	Х	PHOSPHORUS TRICHLORIDE	E	χ	Х	E	Х	Х	Х	Ε	Ε	Х
OLIVE OIL	C	G	C	G	Ε	Х	Х			E	PICRIC ACID, H20 SOLUTION	G	Ε	E	E	E	С	G			Ε
ORTHO-DICHLOROBENZENE	X	Х	Х	Х	Х	Х	Х			Х	PINE OIL	Х	Х	Х	Х	E	Х	Х	Ε	Ε	Ε
ORTHO-DICHLOROBENZOL											PINENE	Х	С	Х	Х	C	Х	Х			С
(o-Dichlorobenzene)	X	Х	Х	Х	Х	Х	Х			Х	POLY CHLORINATED BIPHENOL										
ORTHOXYLENE	X	X	X	х	Х	X	X			Х	POLYETHYLENE GLYCOL E-400	Ε	G	Е	Ε	C	Е				С
OXALIC ACID	E	G	Е	Е	G	С	G	Ε	Е	G	POLYOL ESTER		Х		Х	G					G
OXYDIETHANOL											POLYPROPYLENE GLYCOL	E	Ε	Е		E	Е		Е	Е	Е
OZONE	G	F	G	Ε	Х	Х	Х	Е	Е	Х	POTASSIUM ACETATE	E	Ε	Ε	E	C	Е	χ			С
P-CYMENE	X	Х	X	Х	Х	Х				Х	POTASSIUM BISULFATE	E	Ε	Ε	E	E	Е	G			E
PAINT THINNER	X	X	X	X	X	X	Х			X	POTASSIUM BISULFITE	E	E	E	E	E	E	G			E
PALMITIC ACID	C	G	C	C	E	C	G	E	Е	E	POTASSIUM CARBONATE	E	E	E	E	E	E	E	Е	Е	E
PAPERMAKERS ALUM		, u			-	-	, u	-	-		POTASSIUM CHLORIDE	E	E	G	E	E	E	E	E	E	E
PARA-DICHLOROBENZENE	x	х	х	Х	Х	х	х			Х	POTASSIUM CHROMATE	E	E	F	E	G	G	G	-	-	G
PARAFFIN WAX	X	G	E	X	E	X				E	POTASSIUM CYANIDE	E	E	E	E	E	E	E	Е	Е	E
PARALDEHYDE	E	G	X	E	C	F				C	POTASSIUM DICHROMATE	E	E	G	E	E	C	G	E	E	E
PARAXYLENE (p-Dimethylbenzene)	X	X	X	X	X	X				X	POTASSIUM HYDRATE	-	<u> </u>	u	_ L	-		u	-	-	
PCB	^	<u> </u>	^	^	^	^				^	(Potassium hydroxide)	E		E			С	G	Е	E	
PELARGONIC ALCOHOL (Nonyl alcohol)	E	Г	E	E	E	E		E	E	E	· · · ·	E	G	E	E	G	C	G	E	E	G
	X	E X	X	E	X	X		E	E	X	POTASSIUM HYDROXYDE Potassium Nitrate	E	E	E	E	E	E	E	E	E	E
PENTACHLOROETHANE	X	X	X		X	X				X					E				E	E	F
PENTADIONE	v		v	v	_	v					POTASSIUM PERMANGANATE, 5%	E	E	G		F	E	G	E	E	
PENTAMETHYLENE (Cyclopentane)	X	C	X	X	G	X		-	-	G	POTASSIUM SILICATE	E	E	E	E	E	E	E	-	-	E
PENTANE	X	E	C	Х	E	X	X	E	E	E	POTASSIUM SULFATE	E	E	E	E	E	C	G	Е	E	E
PENTANOL (Pentyl alcohol)	E		E	_	v	E		E	E	×	POTASSIUM SULFIDE	E	E	E	E	C	G	G	-	-	C
PENTANONE	G	X	X	G	X	X		_	_	X	POTASSIUM SULFITE	E	E	C	E	E	C	G	Ε	E	E
PENTASOL (Pentachlorophenol)	E	G	E	G	C	X	G	E	E	C	PRESTONE ANTIFREEZE	E	E	E	E	E	Ε	E			E
PENTYL ACETATE (Amyl acetate)	X	X	X	C	Х	C	X	E	E	X	PRODUCER GAS	X	G	C	X	E	X	X	_	_	E
PENTYL ALCOHOL (n-Amyl alcohol)	C	C	E	E	С	С	G	E	Е	C	PROPANE	X	Ε	C	Х	E	Х	Х	Ε	Е	Ε
PENTYL BROMIDE (Amyl bromide)	X	Х	X	C	Х	X				X	PROPANEDIOL	E	G	E	E	E	Ε	Ε	Ε	E	Ε
PENTYL CHLORIDE (Amyl chloride)	X	Х	X	Х	Х	Х	Х	E	Ε	X	PROPANETRIOL	Ε	Ε	E			Ε	Ε	Ε	Ε	Ε
PENTYL ETHER (Amyl ether)	X	Х	F	Х	С	X				C	PROPANOL	E	Ε	E	E	E	Ε	Ε	Ε	Ε	Ε
PENTYLAMINE (Amylamine)	G	F	F	Х	F	F				F	PROPANOLAMINE										
PERCHLORIC ACID	C	E	C	G	Х	C	Х	E	Ε	Х	PROPANONE	Ε	Х	C	E	X	С	G	Ε	Ε	Х
PERCHLOROETHYLENE											PROPENOL	Ε		E			Е				
(Tetrachloroethylene)	X	Х	Х	Х	F	Х	Х	Ε	Ε	F	PROPANEDIAMINE	E		F		G	G				G
PERCHLOROMETHANE											PROPENE NITRILE	Х	χ			Х	G		Ε	Ε	Х
(Carbon tetrachloride)	X	Х	Х	Х	Х	Х				Х	PROPENYL ALCOHOL (Allyl Alcohol)	Е	Ε	Е	Ε	E	Е		Е	Е	Е
PETROLEUM CRUDE	Х	G	E	Х	G	Х	Х	Ε	Е	G	PROPENYL ANISOLE	Х		Х		Х	Х		Е	Е	Х
PETROLEUM ETHER	X	X	C	X	E	X	X			E	PROPIONIC ACID	E	С	G	E	C	E	Х			C
PETROLEUM OILS	X	G	G	X	X	X	X	E	Е	X	PROPIONITRILE	E	C		C	E	E				E
PHENBO								-	-		PROPYL ACETATE	C	X	Х	C	X	X	Х	Е	Е	X
PHENOL	С	Х	С	Х	Х	С	Х	E	Е	Х	PROPYL ALCOHOL	E	E				E	Ē	E	E	E
PHENOLSULFONIC ACID	G	C	C	Ē	C	C	X	-	-	C	PROPYL ALDEHYDE	G	X				F	-	-	-	X
	u	U	U		0	U	^	I		U		u	^	^	u	^	Ľ				~

FOR APPLICATIONS INVOLVING INDUSTRIAL ACID CHEMICALS AND ALCOHOLS, PLEASE REFER TO T5050G AND T5090E CHEMICAL HOSES.

Chemical Resistance Chart **ALFAGOMME**

Key to General Chemical Resistance Chart [all data based on 20°C (68°F) unless noted]:

E - Excellent; G - Good; F - Fair; C - Conditional; I - Insufficient Data; X - Not Recommended; Blank - No Data COMPOUND COMPOUND

			С	0	MP	Ol	JN	D						С	0	MP	Οι
Chemical or	CIIR	~	CSM	EPDM	NBR	~	SBR	XLPE	UHMWPE	T629AA	Chemical or	CIIR	~	CSM	EPDM	NBR	~
Material Conveyed	-	S	ő	Ē	Z	NR	S	X	5	Ĩ	Material Conveyed		CR				NR
PROPYL BENZENE	X	Х	Х			X					SODIUM SULFITE	E	Ε	Ε	Ε	E	G
PROPYL CHLORIDE	F	F	Х	F	Х	Х				Х	SODIUM THIOSULFATE	E	Ε	Ε	Ε	C	G
PROPYL ETHER											SOYBEAN OIL	G	Ε	G	С	E	Х
PROPYL NITRATE	C	Х	Х	C	Х	Х	Х			Х	STANNIC CHLORIDE	E	G	Ε	Ε	E	Ε
PROPYLENE	X	Х	Х	X	Х	Х	Х			Х	STANNIC SULFIDE	E	Ε	Ε	Ε	E	Ε
PROPYLENE DIAMINE	E		F		G	G				G	STANNOUS CHLORIDE	E	Ε	Ε	G	E	Ε
PROPYLENE GLYCOL	E	Ε	Ε	E	Ε	Ε	Ε	Ε	Ε	Ε	STANNOUS SULFIDE	E	Ε	Ε	Ε	E	Ε
PYDRAUL, 'E' SERIES	C	Х	Х	C	Х	Х	Х			Х	STEAM, BELOW 350 DEG F	G	χ	С	Ε	Х	C
PYDRAULIC 'C'	X	Х	Х	Х	Х	Х	Х			Х	STEARIC ACID	C	G	G	G	G	C
QUINTOLUBRIC 822 SERIES											STODDARD SOLVENT	Х	G	Х	Х	E	Х
RED OIL	X	F	С	F	Е	Х	Х	Е	Е	Е	STYRENE	Х	Х	Х	Х	Х	Х
REFRIGERANT 11 (Freon 11)	X		Ε			Х	Х	Ε	Ε		SULFAMIC ACID	E	G	Е	Ε	C	G
REFRIGERANT 12 (Freon 12)	X		Ε			Х	Ε	Ε	Ε		SULFUR	E	Ε	Ε	Ε	Х	Х
REFRIGERANT 22 (Freon 22)	X		Ε			С	Е	Ε	Ε		SULFUR CHLORIDE	Х	Ε		Ε	C	Х
RESORCINOL	E	Α	G	G	С	E	G			С	SULFUR DIOXIDE	С	С	С	Е	Х	С
SAE NO. 10 OIL	Х	С	Х	X	E	Х	Х			Ε	SULFUR TRIOXIDE, DRY	G	Х	Х	Е	Х	С
SAL AMMONIAC	E	E	E	E	E	E	E	E	Ε	E	SULFURIC ACID 60% (200°F)	E	X	G	E	G	X
SEA WATER	E	E	E	E	E	E	E	E	E	E	SULFURIC ACID, CONC.	X	X	X	X	X	X
SEWAGE	G	C	E	G	E	G	G	E	E	E	SULFURIC ACID, FUMING	X	X	X	X	X	X
SILICATE ESTERS	X	Ē	G	X	G	X	C	-	-	G	SULFURIC ACID, 25%	G	C	E	E	C	E
SILICATE OF SODA (Sodium silicate)	E	E	E	E	E	E	E			E	SULFURIC ACID, 25%-50%	G	X	G	E	C	G
SILICONE GREASE	E	E	E	E	E	E	E	E	E	E	SULFURIC ACID, 50%-96%	C	X	C	X	X	C
SILICONE OIL	E	E	E	E	E	E	E	E	E	E	SULFUROUS ACID, 10%	E	C	E	Ē	Ē	G
SILVER NITRATE	E	E	E	E	C	E	G	E	E	C	SULFUROUS ACID, 10%-75%	E	C	E	E	F	G
SKYDROL 500 TYPE 2	G	X	X	E	X	X	X	<u> </u>	L	X	SUTAN		0		L		u
SKYDROL 500B	G	X	X	E	X	X	X			X	T-BUTYL AMINE	С	х	х	С	С	Х
	G	X	X	E	X	X	X			X		X	C ×	F	X	E	X
SKYDROL 500C	E	X	X	E	X	E	X			X	TALL OIL TALLOW	X	G	F	Ē	E	X
SKYDROL 7000 TYPE 2	E			E	E A	F		-	-	^ E			E	E	E	E	Ē
SOAP SOLUTIONS		G	E	E		E	X	E	E		TANNIC ACID	E	X	E			
SODA ASH	E	E			E		Х	E	E	E		X		v	X	X	X
SODA LIME	E	G	G	E	G	E		-	-	G	TAR BITUMINOUS	X	C	X	X	G	X
SODA NITER	E	G	E	E	E	G	G	E	E	E	TARTARIC ACID	G	Ε	Ε	G	E	E
SODIUM ACETATE	F	C	G	E	G	F	X	E	E	G	TELLONE 2		_	_	_		C
SODIUM ALUMINATE	E	E	E	E	E	E	G	-	-	E	TERTIARY BUTYL ALCOHOL	C	С	C	С	C	C
SODIUM BICARBONATE	E	E	E	E	E	E	E	E	E	E	TERPINEOL	C		X	-		X
SODIUM BISULFATE	E	E	E	E	E	E	G	E	E	E	TERTIARY BUTYL AMINE	C	X	X	С	C	X
SODIUM BISULFITE	E	E	E	E	E	E	G	E	E	Ε	TERTIARY BUTYL MERCAPTAN	X	Х	Х	Х	Х	Х
SODIUM BORATE	E	E	E	E	E	E	E	E	E	Е	TEST ENTRY					\vdash	
SODIUM CARBONATE	E	E	E	E	E	E	E	E	E	Ε	TEST ENTRY 1						
SODIUM CHLORIDE	E	E	E	E	E	E	E	E	E	Ε	TETRACHLOROBENZENE	X	Х	Х	Х	Х	Х
SODIUM CYANIDE	E	E	E	E	E	E	E	E	E	Ε	TETRACHLOROETHANE	X	Х	Х	Х	Х	Х
SODIUM DICHROMATE	E	F	G	E	E	Х	G			Ε	TETRACHLOROETHYLENE	X	Х	Х	Х	C	Х
SODIUM HYDRATE (Sodium hydroxide)	E	G	С	E	Х	E	G	E	E	Х	TETRACHLOROMETHANE	X	χ	Х	Х	Х	Х
SODIUM HYDROCHLORITE	G	F	Ε	G	F	F	G			F	TETRACHLORONAPHTHALENE	Х	χ	Х	Х	Х	Х
SODIUM HYDROXIDE (Caustic soda)	E	G	C	E	Х	E	G	Ε	Ε	Х	TETRAETHYLENE GLYCOL	E	Ε	Ε	Ε	E	Ε
SODIUM HYPOCHLORITE	C	C	G	E	C	Х	F	Ε	Ε	С	TETRAETHYLORTHOSILICATE	E	Ε		Ε	Ε	Х
SODIUM METAPHOSPHATE	G	Ε	С	Ε	Ε	Ε	Ε	Ε	Ε	Ε	TETRAHYDROFURAN (THF)	С	χ	Х	Х	Х	Х
SODIUM NITRATE	E	G	Ε	Ε	С	G	G	Ε	Ε	С	TIN CHLORIDE	Ε	С	С	Ε	Ε	Ε
SODIUM PERBORATE	E	G	Ε	E	C	G	G			С	TITANIUM TETRACHLORIDE	Х	С	Х	Х	C	Х
SODIUM PEROXIDE	E	G	G	E	С	С	G	Ε	Ε	С	TOLUENE	Х	Х	χ	Х	Х	Х
SODIUM PHOSPHATE	E	G	E	E	E	E	E	E	Ε	Ε	TOLUIDINE	X	X	X	X	C	X
SODIUM SILICATE	E	E	E	E	E	E	E	E	E	E	TOLUOL (Toluene)	X	X	X	X	X	X
SODIUM SULFATE	E	E	E	E	E	C	G	E	E	E	TRANSFORMER OIL	X	С	С	X	C	X
SODIUM SULFIDE	E	E	E	E	E	G	G	E	E	E	TRANSMISSION 'A' OIL	X	C	C	X	Ē	
			-					-					-	-			

FOR APPLICATIONS INVOLVING INDUSTRIAL ACID CHEMICALS AND ALCOHOLS, PLEASE REFER TO T5050G AND T5090E CHEMICAL HOSES.

Kuriyama of America, Inc.

UHMWPE T629AA

Е Е

Х Х

Е G

Е Ε

F Х С

G Х

Х G

Х Х

Е С

Е Ε

Х

С

С

С

Ε

Ε

Х

G

Ε

С

С

Х

Х

Х

Х Ε Ε

Х

Ε

С

Х

С Е

F Х

ΕE

EE

E E

Ε F С Е

Е Е

ΧE

Ε

SBR XLPE G E

Х

EE Ε Ε Ε

E E Ε Ε Ε

X X

GE

ΧE

XF

Х

G

Х Х Х Х

X X

XF F Х

XX

F E

GE

GE Е F

XE Е Е

G E E

X X F

GEE

Х G G Х

Х

Х

G Х

Х

XF

XF F С

Х

Х

Х Е Е Х

Х

F E E

X E E

Е Ε С

Key to General Chemical Resistance Chart [all data based on 20°C (68°F) unless noted]:

E – Excellent; G – Good; F – Fair; C – Conditional; I – Insufficient Data; X – Not Recommended; Blank – No Data

				С	0	MP	οι	JN	D						С	0	MP	οι	JN	D		
$ \begin{array}{c c c c c c c c c c c c c c c c c c c $		CIIR	CR	CSM	EPDM	NBR	NR	SBR	KLPE	UHMWPE	F629AA		CIIR	CR	CSM	EPDM	NBR	NR	SBR	XLPE	UHMWPE	F629AA
THBUTY AND/PHOSPHATE G X G F C TABLEY ANDIE X <t< td=""><td>TRI(2-HYDROXYETHYL) AMINE</td><td></td><td></td><td></td><td></td><td></td><td></td><td></td><td></td><td></td><td></td><td>-</td><td>С</td><td>С</td><td>С</td><td>Х</td><td>Ε</td><td>Х</td><td>Х</td><td></td><td></td><td>Ε</td></t<>	TRI(2-HYDROXYETHYL) AMINE											-	С	С	С	Х	Ε	Х	Х			Ε
THBUTYLANNE E F C G X VIDNE G X K C X K C C X VIDNE G X K	1		C																			
TRICELOROGETICADD C C X					G			Х												F	F	
TINCLADROBENZENE X																			_			
TICL-DODETHANE X													-		E							
THOLOGORDITIVENE X									F	F									X			
TIRCLONDMETHANE X																						
TINCLAUROPULLINE (Bearonthologie) V X X X X X ZINC SULFATE C X										-									E	E	E	
TRUCESPLATE E X <th< td=""><td></td><td>X</td><td></td><td></td><td></td><td></td><td></td><td>X</td><td>F</td><td>F</td><td></td><td></td><td></td><td></td><td></td><td></td><td></td><td></td><td>_</td><td>_</td><td>_</td><td>-</td></th<>		X						X	F	F									_	_	_	-
TIRETHYANDLANIME E C C C G E E C F E E E E C	· · · · · · · · · · · · · · · · · · ·	-																	G	E	E	
$ \begin{array}{c c c c c c c c c c c c c c c c c c c $									-	-									-	-	_	
TIPETTYPENTERUE GUYCOL E E E C X X C C X X C C X					-				E	E			E	E	E	E	E	E	E	E	G	E
TBHYDBOXYBENZOL CALID C C C C C C X X C X X C C X X C C X X C C X X C C X X C C X X C C X X C C X X C C X X C C X			-					X	-	-			-	-	F	-	0	<u> </u>				
TINIEMPLY PENTAME (MVRDD) X C X X E T-AMINOPENTAME (Amylemine) G C F X F E F TRIMETHYA DENTENE I									E	E		· · · · ·							v			
TRINETHYL PENTENE I I THOM THOM <td></td> <td></td> <td></td> <td></td> <td></td> <td></td> <td></td> <td>v</td> <td></td> <td></td> <td></td> <td>· · · · · · · · · · · · · · · · · · ·</td> <td></td> <td></td> <td></td> <td></td> <td></td> <td></td> <td>X</td> <td></td> <td></td> <td></td>								v				· · · · · · · · · · · · · · · · · · ·							X			
TINEARINGE E E E C X		X	ե	U	X	E	X	X			E		ե	U	F	X	F	F				F
TRISODUM PHOSPHATE E		-	-	-	0	0	-				_		v	v	v	v	v	v				v
TRTOW, PHOSPHATE E C C E X								Г		Г		<u>. </u>	^	^	~	^	^	^				^
TUNG GUL C <thc< th=""> C <thc< th=""> <thc< td="" th<=""><td></td><td></td><td></td><td></td><td></td><td></td><td></td><td></td><td></td><td></td><td></td><td></td><td>v</td><td>v</td><td>v</td><td>v</td><td>v</td><td>v</td><td></td><td></td><td></td><td>Y</td></thc<></thc<></thc<>													v	v	v	v	v	v				Y
TUNG OIL (CHINA OIL) C C C C C C X X X E E E E C C X				<u> </u>	-				Е	Е												
TURPENTINE X			-						<u> </u>	-			^	^	^	^	^	^				<u>^</u>
$\begin{array}{c c c c c c c c c c c c c c c c c c c $													x	y	Y	x	x	x				x
HYDRAZINE (UDMH) E C E E C E X		^	^	^	^	E	^	^			E	<u>. </u>		_	~	~	<u></u>	~				_
UNDECYL ALCOHOL E C		F	С	F	F	с	F	x			С		x	x	х	x	x	x				x
UREA (Carbammide) E G E E G E C C C X Z Z Z Allow C X X E Z								~				<u>. </u>								F	F	
URETHANE FORMULATIONS									F	F							_			-	-	
URIC ACID E E E E C			u			u	-				u								_	F		
VARNISH X Z C </td <td></td> <td>F</td> <td>F</td> <td>F</td> <td>F</td> <td>С</td> <td>F</td> <td></td> <td></td> <td></td> <td>С</td> <td></td> <td></td> <td>~</td> <td>~</td> <td></td> <td>~</td> <td>~</td> <td></td> <td>-</td> <td></td> <td></td>		F	F	F	F	С	F				С			~	~		~	~		-		
VEGETABLE OILS C C C F E X Z E E Z <thz< th=""> Z Z <thz< th=""> <t< td=""><td></td><td></td><td></td><td></td><td></td><td></td><td></td><td>X</td><td>F</td><td>F</td><td></td><td></td><td>E</td><td></td><td>G</td><td></td><td></td><td>G</td><td></td><td></td><td></td><td></td></t<></thz<></thz<>								X	F	F			E		G			G				
VERSILUBE F44 E C F G C <																						
VERSILUBE F55 E G G E E G C E C F G C X <	-								-	-			С	c	С	С	С	С	G			C
VINEGAR (Acetic acid) E G E G G E E G E E G E E G E E G E E G E E G E E G E E G E E G E E G E E C F G C <td>-</td> <td></td> <td>2(2ETHOXYETHOXY) ETHYL ACETATE</td> <td></td>	-											2(2ETHOXYETHOXY) ETHYL ACETATE										
VINEGAR ACID (Vinegar) E E C G E E C G C <td></td> <td></td> <td></td> <td></td> <td>-</td> <td></td> <td></td> <td></td> <td>E</td> <td>E</td> <td></td> <td></td> <td>G</td> <td>X</td> <td>G</td> <td>Х</td> <td>Х</td> <td>Х</td> <td>X</td> <td></td> <td></td> <td>X</td>					-				E	E			G	X	G	Х	Х	Х	X			X
VINYL ACETATE E C F G C X X Z X <										-		2-AMINOETHANOL (Ethanolamine)	С	С	С			С				C
VINYL CHLORIDE X X X C X X C X X E E X VINYL CYANIDE X X G X X G F E E X <td< td=""><td></td><td></td><td>С</td><td></td><td>G</td><td>С</td><td>Х</td><td>Х</td><td><u> </u></td><td>E</td><td>С</td><td>· · · · ·</td><td></td><td></td><td></td><td></td><td></td><td></td><td></td><td></td><td></td><td></td></td<>			С		G	С	Х	Х	<u> </u>	E	С	· · · · ·										
VINYL CHLORIDE X	VINYL BENZENE	Х	Х	Х	Х	С	Х	Х	F	F	С	(o-Chlorphenol)	Х		Х	Х	Х					Х
VINYL CYANIDE X X G X X G X X G X <	VINYL CHLORIDE								E	E		2-CHLOROPHENOL	Х	Х	Х	Х	Х	Х	Х			Х
VINYL STYRENE Image: Constraint of the system of the s								F														
VINYL TOLUENE X <	VINYL ETHER (Divinyl ether)	Х		G		G	Х				G	2-ETHOXYETHANOL	C	Х	Х	С	C	Х	Х	Ε	Е	С
VINYL TRICHLORIDE (Trichloroethane) X Z Z Z Z Z Z Z Z Z Z	VINYL STYRENE											2-ETHOXYETHYL ACETATE	C	Х	Х	G	Х	С		Е	Е	Х
VITAL, 4300,5310 I	VINYL TOLUENE	Х	Х	Х	Х	Х	Х				Х	2-ETHYL(BUTYRALDEHYDE)	G		χ			Х				Х
VM & NAPHTHA X F X X G X X G X X G X X G X X G X X G F G F G F F C C F WATER E G E E G E E C E E E C C X X C C X X C C X X C C X X C C X X C C X X C C X X C C X X C C X	VINYL TRICHLORIDE (Trichloroethane)	Х	Х	Х	Х	Х	Х				Х	2-ETHYL-1-HEXANOL	С	С	С	С	С	G	G	Е	Е	С
Image: Non-Antiperiod Constraint Image: Non-Antiperiod Constraint <th< td=""><td>VITAL, 4300,5310</td><td></td><td></td><td></td><td></td><td></td><td></td><td></td><td></td><td></td><td></td><td>2-ETHYLHEXANOIC ACID</td><td></td><td></td><td></td><td></td><td></td><td></td><td></td><td></td><td></td><td></td></th<>	VITAL, 4300,5310											2-ETHYLHEXANOIC ACID										
WATER, BOILING E G E G E G E G E G Z X	VM & NAPHTHA	Х	F	Х	Х	G	Х	Х			G	(Ethylhexoic acid)	F		G		F	F				F
WATER, SODA WATER, SODA E	WATER	Ε	G	E	Ε	Ε	Е	С	Ε	Ε	Ε	2-ETHYLHEXYL ACETATE	Ε		G					С	C	Х
WEMCO C X C X X E X X E E E X </td <td>WATER, BOILING</td> <td>E</td> <td>G</td> <td>Ε</td> <td>E</td> <td>G</td> <td>Ε</td> <td></td> <td></td> <td></td> <td>G</td> <td>2-OCTANONE (Methyl hexyl ketone)</td> <td>G</td> <td>C</td> <td></td> <td>G</td> <td>Х</td> <td>Х</td> <td></td> <td></td> <td></td> <td>Х</td>	WATER, BOILING	E	G	Ε	E	G	Ε				G	2-OCTANONE (Methyl hexyl ketone)	G	C		G	Х	Х				Х
WHISKEY E </td <td>WATER, SODA</td> <td></td> <td></td> <td></td> <td></td> <td></td> <td></td> <td></td> <td>Ε</td> <td>Ε</td> <td></td> <td>2,4-DI-SECPENTYLPHENOL</td> <td></td>	WATER, SODA								Ε	Ε		2,4-DI-SECPENTYLPHENOL										
WHITE OIL X G C X E X X E	WEMCO C	Х	C	Х	Х	Ε	Х	Х			Ε	3-BROMOPROPENE (Allyl bromide)	Х	Х	χ	Х	Х	Х				Х
WHITE PINE OIL X X X X C X X C 3-COAL OIL X G F X E X C E WINES E <t< td=""><td>WHISKEY</td><td>E</td><td>Ε</td><td>Ε</td><td>Ε</td><td>Ε</td><td>Ε</td><td>Ε</td><td>Ε</td><td>Ε</td><td>Ε</td><td>3-CHLORO-2-METHYL PROPANE</td><td></td><td></td><td></td><td></td><td></td><td></td><td></td><td></td><td></td><td></td></t<>	WHISKEY	E	Ε	Ε	Ε	Ε	Ε	Ε	Ε	Ε	Ε	3-CHLORO-2-METHYL PROPANE										
WINES E E E E E E E E E E E E E E E E E E	WHITE OIL	Х	G	C	Х	Ε	Х	Х	Ε	Ε	Ε	3-CHLOROPROPENE	С					Х	Е	Е	G	С
	WHITE PINE OIL	Х	Х	Х	Х	C	Х	Х			С	3-COAL OIL	Х	G	F	Х	Ε	Х				Е
WOOD ALCOHOL (Methanol) C E E C E F C E X X E E X X E E X X E E X X Z E E X X Z E E X X Z E E X	WINES	E	E	E	E	Ε	Ε	E	E		E	4-HYDROXY-4-METHYL-2-PENTANONE]]]]	
	WOOD ALCOHOL (Methanol)	C	E	E	E	C	Ε	Ε	E	E	C	(Diacetone alcohol)	E	F	С	Ε	Х	Х	Х	Ε	Ε	X

FOR APPLICATIONS INVOLVING INDUSTRIAL ACID CHEMICALS AND ALCOHOLS, PLEASE REFER TO T5050G AND T5090E CHEMICAL HOSES.

Cautionary Statement

All Products sold and distributed by Kuriyama of America, Inc. are in the nature of commodities and they are sold by published specifications and not for particular purposes, uses or applications. Purchaser shall first determine their suitability for the intended purposes, uses or applications and shall either conduct its own engineering studies or tests, or retain qualified engineers, consultants or testing laboratories and consult with them before determining the proper use, suitability or propriety of the merchandise or Products for the intended purposes, uses or applications.

Kuriyama of America, Inc. ("Seller") does not recommend the Products for any particular purpose, use or application, and the Purchaser or user thereof shall assume full responsibility for the suitability, propriety, use and application of the Products. Purchaser shall follow all instructions contained in Seller's catalogs, brochures, technical bulletins and other documents regarding the Products. The Products, including but not limited to, hose, tubing or couplings, may fail due to the use or conveyance of substances at elevated or lowered temperatures or at excessive pressure, the conveyance of abrasive, injurious, flammable, explosive or damaging substances.

Hose or tubing used in bent configurations will be subjected to increased abrasion. Hose clamps or couplings may loosen after initial installation and all sections of hose and tubing including connections, couplings, clamps, conductivity and bonding should be inspected frequently, regularly and consistently, and should be replaced, adjusted or re-tightened for the avoidance of leakage, for the prevention of injuries or damages, and for general safety purposes. Except as indicated in its Limited Warranty, Seller shall not be liable or responsible for direct or indirect injuries or damages caused by or attributed to the failure or malfunction of any Products sold or distributed by it.

Purchasers or users of the Products should frequently and consistently undertake inspections and protective measures with respect to the use and application of Products, which should include the examination of tube and cover, conditions of the hose or tubing, and the identification, repair or replacement of sections showing cracking, blistering, separations, internal and external abrasions, leaking or slipped couplings or connections and make proper proof tests.

Limited Warranty

The Products sold or distributed by Seller are warranted to its customers to be free from defects in material and workmanship at the time of shipment by us, subject to the following provisions. ALL WARRANTY CLAIMS SHALL BE MADE WITHIN SIX (6) MONTHS AFTER SELLER SHIPPED THE PRODUCTS. SELLER'S LIABILITY HEREUNDER IS LIMITED AT SELLER'S EXCLUSIVE DISCRETION, TO 1) THE PURCHASE PRICE OF ANY PRODUCTS PROVING DEFECTIVE; 2) REPAIR OF ANY DEFECTIVE PRODUCT OR PART THEREOF; OR 3) REPLACEMENT OF ANY DEFECTIVE PRODUCT OR PART UPON ITS AUTHORIZED RETURN TO SELLER.

THIS WARRANTY IS IN LIEU OF AND EXCLUDES ALL OTHER WARRANTIES, EXPRESSED, IMPLIED, STATUTORY, OR OTHERWISE CREATED UNDER APPLICABLE LAW INCLUDING, BUT NOT LIMITED TO, THE WARRANTY OF MERCHANTABILITY AND THE WARRANTY OF FITNESS FOR A PARTICULAR PURPOSE. IN NO EVENT SHALL SELLER OR THE MANUFACTURER OF THE PRODUCT BELIABLE FOR SPECIAL, INCIDENTAL, OR CONSEQUENTIAL DAMAGES, INCLUDING LOSS OF PROFITS, WHETHER OR NOT CAUSED BY OR RESULTING FROM THE NEGLIGENCE OF SELLER AND/OR THE MANUFACTURER OF THE PRODUCT, UNLESS SPECIFICALLY PROVIDED HEREIN. IN ADDITION, THIS WARRANTY SHALL NOT APPLY TO ANY PRODUCTS OR PORTIONS THEREOF WHICH HAVE BEEN SUBJECTED TO ABUSE, MISUSE, IMPROPER INSTALLATION, MAINTENANCE, OR OPERATION, ELECTRICAL FAILURE OR ABNORMAL CONDITIONS, AND TO PRODUCTS WHICH HAVE BEEN TAMPERED WITH, ALTERED, REVARED BY ANYONE NOT APPROVED BY SELLER, OR USED IN ANY MANNER INCONSISTENT WITH THE PROVISIONS OF THE "CAUTIONARY STATEMENT" ABOVE OR ANY INSTRUCTIONS OR SPECIFICATIONS PROVIDED WITH OR FOR THE PRODUCT. 09/2005

Distributed by	у:
	Kuriyama of America, Inc.
Hea 360 E.	adquarters, Sales Office and Warehouse Location . State Parkway, Schaumburg, IL 60173-5335 : (847) 755-0360 • Toll-free FAX: (800) 800-0320 International FAX: (847) 885-0996





Web Site: www.kuriyama.com



The trademarks contained in this publication are trademarks of Kuriyama of America, Inc. The "Alfagomma" trademark contained in this publication is a registered trademark of Alfagomma S.p.A.

CONTACT OUR SALES/WAREHOUSE LOCATIONS BELOW WHICH SERVE YOUR AREA

SOUTHWEST WAREHOUSE KURIYAMA OF AMERICA, INC.

HOUSTON 200 PORTWALL STREET, SUITE 100 HOUSTON, TX 77029 Phone: (713) 674-8212 Toll Free Phone: (800) 501-6808 FAX: (713) 674-5214 Toll Free FAX: (800) 800-5214

WESTERN WAREHOUSE KURIYAMA OF AMERICA, INC.

SANTA FE SPRINGS 10749 SHOEMAKER AVENUE SANTA FE SPRINGS, CA 90670-4039 Phone: (562) 941-4507 FAX: (562) 941-8940 Toll-Free FAX: (800) 326-8940

SOUTHEAST WAREHOUSE

FORTNEY SALES CO., INC. 4221 CANTRELL ROAD NW ACWORTH, GA 30101 PHONE: (770) 427-6528 FAX: (770) 423-9249 Toll Free FAX: (800) 423-9249 Web Site: www.fortneysales.com E-Mail: sales@fortneysales.com

EASTERN WAREHOUSE

EASTERN RUBBER & PLASTICS CO., INC. 100 GOLDMAN DR. PLUMSTED INDUSTRIAL PARK CREAM RIDGE, NJ 08514 Phone: (609) 758-0100 FAX: (609) 758-0102 Toll Free FAX: (800) 445-7138 Web Site: www.easternrubber.com E-Mail: sales@easternrubber.com

IN MEXICO:

KURIYAMA DE MÉXICO S DE RL DE CV AV JOSE PALOMO MARTINEZ NO 520-20 BODEGA 5 PARQUE INDUSTRIAL OMOLAP APODACA, N.L. CP:66633, MÉXICO Telefonos: (81) 1086-1870 O 71 Lada sin Costo 01 800 822 52 00 FAX: (81) 1086-1869 Internet: www.kuriyama.com Correo Electronico: ventas@kuriyama.com



Visit us www.kuriyama.com On the Web!